Wileman's Brazilian Review

A WEEKLY JOURNAL OF TRADE, FINANCE, ECONOMICS, AND SHIPPING

VOL. 12

RIO DE JANEIRO, WEDNESDAY, MAY 4th, 1921

N. 18



from

BRAZIL

to

SPAIN, PORTUGAL, FRANCE AND THE UNITED KINGDOM (Via St. Vincent, C. V., and Madeira)

CARGO SERVICES

to

UNITED KINGDOM AND CONTINENTAL PORTS

ALSO

MAIL, PASSENGER AND CARGO SERVICES

to

RIVER PLATE

PACIFIC PORTS

For further particulars, sailing dates, &c., apply to THE ROYAL MAIL STEAM PACKET CO. THE PACIFIC STEAM NAVIGATION CO.

53-55 Avenida Rio Branco, 53-55

SAO PAULO, Rua da Quitanda 18 (corner of Rua São Bento). SANTOS, Rua 15 de Novembro 190-



PHILADELPHIA

NEW YORK

BUENOS AIRES

LAND TITLE BLDG.

44 BEAVER ST.

RECONQUISTA, 46

GANO, MOORE CO.

COLLIERY PROPRIETORS; COAL EXPORTERS

U. S. Navy Standard Coals:-

POCAHONTAS
PENNSYLVANIA STEAM
NEW RIVER

Gas Coals:-

WESTMORELAND

FAIRMONT

KANAWHA

Coke - Pig Iron

GANO, MOORE CO.

AVENIDA RIO BRANCO, 40

RIO DE JANEIRO

TELEPHONE: NORTE 5092

"GANOMOORE"

LONDON AND BRAZILIAN BANK, LIMITED.

ESTABLISHED 1862 Capital, 150,000 shares of £20 each £3,000,000

Capital paid-up£1,500,000 Reserve Fund £1,500,000

BRANCH OFFICE IN RIO DE JANEIRO 19, RUA DA ALFANDECA PARIS BRANCH 5, RUE SCRIBE, PARIS

Draws on Head Offices and following branches: Lisbon, Oporto, Manaos, Para, Maranhão, Ceara, Pernambuso, Bahia, Santes, S. Paule, Burityba, Rio Crande do Sul, Porto Alegre, Pelotas, Montevideo, Buenos Aires, Rosario de Santa Fé, Paris and New York (Ageney). Also on the following Bankers: Messrs. Glyn Mills, Currie and Co., London; Société Générale, Paris and Branches; Credito Italiano and Banco di Roma, Italy; Banco di Roma, Egypt and Palestine; Hongkong and Shanghai Banking Corporation, India, China and Japan; Crédit Lyonnaise, Spain and Banco do Chile, Chile; Branches of the Banco do Portugal, Portugal.

The Bank has Agents or Correspondents in all the principal ports and cities of Brazil, Uruguay, Argentina, United States & Europe

CORRESPONDENTS.

SHIPS DRY-DOCKED FOR REPAIRS

ATSHORTEST NOTICE.

W.J.EPPS

MARINE REPAIR SHOPS.

RUA DA SAUDE, Nº 128 - Telephone Norte 6621.

RIO DE JANEIRO.

CONTRACTOR TO.

H. B M's. Navy. — U. S. NAVY MARCONI'S INTERNATIONAL MARINE MARCONI'S WIRELESS TELEGRAPH Co.


MECHANICAL, ELECTRICAL, & MARINE REPAIRS

DECK & ENGINE ROOM STORES SUPPLIED

SPARE PARTS MADE & SUPPLIED AT SHORTEST NOTICE.

BOILERS SCALED, HULLS CLEANED & PAINTED

OXO-ACYTILENE & ELECTRIC WELDING (PATENT N. 6391)



EXPERT DIVERS WITH LATEST SUBMARINE LIGHT & TELEPHONE EQUIPMENT

THE LEOPOLDINA RAILWAY COMPANY, LIMITED.

Central Office, RUA DA GLORIA, 36 - Telephone: 2404 Central

Cable Address: LATESCENCE

=== Rio de Janeiro ===

Direct communication between Rio de Janeiro and Victoria, Espirito Santo, State of Minas, etc. 1,831 miles of line. TERMINAL STATIONS: NICTHEROY AND PRAIA FORMOSA.

TRAINS LEAVE FOR THE INTERIOR :-

NICTHEROY

5.30 Express-Campos, Miracema, Itapemirim, Porciuncula and branch lines, daily.

Express-Friburgo, Cantagallo, Macuco and Portella, daily

Mixed-Macahé, Tuesdays, Thursdays and Saturdays.

Mixed—Friburgo and Cantagallo, Mondays, Wednesdays and Fridays.

Passeio-Friburgo, Saturdays and when announced. 5.35

9.15 Mixed-!Rio Bonito, daily. Wednesday to Capivary. RIO-PETROPOLIS-SUMMER TIME TABLE.

From 1st November to 30th April.

WEEK DAYS.

Praia Formosa, dep. 6.00 8.30 13.3516.2015.50Petropolis, arr. 7.50 10.20 15.1517.3518.0019.35 21.50

Petropolis, dep. 6.10 7.35 8.35 12.35 10.05 19.20 Praia Formosa, arr. 7.55 9.10 10.15 11.40 14.10 17.35 21.00 SUNDAYS AND HOLIDAYS.

Praia Formosa, dep. 6.00 7.308.30 10.2515.50 17.50 20.00 Petropolis, arr. 7.50 9.20 12.10 17.35 10.2019.35 21.50 Petropolis, dep. ... 6.10 7.35 10.05 15.20 17.20 19.20

Praia Formosa, arr. 7.55 9.10 11.40 17.10 19.05 21.00 22.05

1.00 Night Express-Campos, Itapemirim and Victoria, Mondays and Fridays, sleepers and restaurant cars. Electric illumination and ventilation. Single fare, 48\$900; Upper Berth, 10\$000; Lower Berth, 15\$000. Return fare, 743400. dinner served during journey.

EXCURSIONS SPECIALLY RECOMMENDED.

Petropolis 2,700 feet above sea level, magnificent climate. sautiful views during trip; 1 hour, 40 minutes. 1st class return, | passeio train. \$800. Stone ballast; no dust. 6 trains per day.

Friburgo __2,800 feet above sea level. 3 hours, 25 minutes b Fare, 10\$800 1st class return (Saturday Monday.)

DELIVERY AT RESIDENCE.—A regular service of delivery at residence in Rio de Janeiro, Nictheroy, Friburgo, Campos, and Petropolis is maintained by the Company, by which parcels may be despatched direct from any address in one of the above mentioned cities to any of the others with the minimum of trouble and at moderate rates. For further information vide "Guia Geral Horarios", issued by the Company twice a year or apply to any Agency or station in Rio or in the interior

LAMPORT & HOLT LINE

Mail and Passenger Service Between NEW YORK, BRAZIL AND RIVER PLATE


Oilburners building

No.1

14,000 tons

No.2

14,000 tons



"VAUBAN"

10,660 tons

"VESTRIS"

10,490 tons

"VASARI"

10,100 tons

Cabins de Luxe and Staterooms with one, two or three beds and bath-room. All steamers fitted with Wireless Telegraphy, Laundry, Gymnasium etc.

FOR FURTHER PARTICULARS, APPLY TO

LAMPORT & HOLT, LTD.

Telephone No. 6671 -- RIO DE JANEIRO -- P. O. BOX 34 Santos.-F. S. HAMPSHIRE & Co. Ltd., P. O. B. 10.-São Paulo-F. S. HAMPSHIRE & Co. Ltd., P. O. B. 32 Bahia F. STEVENSON & Co., Ltd.

NORSKE SYD-AMERIKA LINJE DEN

(The Norwegian South America Line) REGULAR SERVICE BETWEEN

NORWAY === =BRAZIL

POR EUROPE :--

s.s. RIO DE LA PLATA-2nd Half May. m.s. SAO PAULO-End May.



=NORWAY RIVERPLATE

FOR RIVER PLATE :-

s.s. RIO DE JANEIRO—1st HALF JUNE. m.s. ESTRELLA—MIDDLE JUNE.

FREDRIK ENGELHART - Agent. - Rua de S. Pedro, No. 65, Rio de Rua 15 de Novembro 172, Santos.

For further particulars apply to : -Rua de S. Pedro, No. 65, Rio de Janeiro.

REDERIAKTIEBOLAGET NORDSTJERNAN

Johnson Line

FLEET: 26 STEAM AND MOTOR SHIPS; TOTAL TONNAGE, 120,000. IN CONSTRUCTION: 53,800 TONS. Regular Service between:—Finland, Sweden-Brazil. Finland, Sweden-River Plate. Finland, Sweden-Chile and Peru. Sweden-North Pacific, and vice-versa.

FOR THE RIVER PLATE:

VALPARAISO-ABOUT 21st MAY.

FOR SWEDEN AND FINLAND. ms.. LIMA-ABOUT 15th MAY. m.s. KRONP. MARGARETA—ABOUT 1st HALF JUNE.

For further particulars apply to the Agent:-

CAMPOS 84, RUA VISCONDE INHAUMA, \$4, RIO DE JANEIRO.

Wileman's Brazilian Review

A WEEKLY JOURNAL OF TRADE, FINANCE, ECONOMICS, AND SHIPPING

VOL. 12

RIO DE JANEIRO, WEDNESDAY, May 4th, 1921



No. 18

THE RIO DE JANEIRO FLOUR MILLS & GRANARIES, LIMITED.

"Epidermis"

GENERAL TELEPHONE: 1450 NORTE SALES DEPARTMENT 165

Post Office Box No. 486

Flour Mills: RUA DA GAMBÔA No. 1
DAILY PRODUCTION 15.000 BAGS.

Cotton Mill – Rua da Gambôa, No. 2

450 LOOMS. DAILY PRODUCTION 27.000 METRES.

HEAD OFFICE - 48, MOORGATE ST. - LONDON E. C.

BRANCHES

Buenos Aires

443, CALLE SARMIENTO.

Rosario

660 CALLE SARMIENTO

SÃO PAULO: Rua Bôa Vista, 13.

AGENCIES

Victoria, Bahia, Pernambuco, Ceará, Curityba, Florianopolis, Rio Grande, Pelotas & Porto Alegre.

The Mill's marks of flour are:

"NACIONAL"

"BUDA-NACIONAL"

"SEMOLINA"

"BRAZILEIRA",

AND FOR SUPERIORITY

"GUARANY"

AND FOR SUPERIORITY
HAVE BEEN AWARDED

Gold Medal Paris 1889.

First Prize Brazil St. Louis 1904.

First Prize Brazil 1908 First Prize Brussels 1910

First Prize Turin 1911.

OFFICES - RUA DA QUITANDA, 108 - RIO DE JANEIRO.

BRAZILIAN WARRANT COMPANY, LIMITED.

HEAD OFFICE: Brazil House, 2 Great St. Helens, London, E. C.

 Authorized Capital
 £ 2,000,000

 Capital Paid up
 1,500,000

 Reserve Fund
 250,000

Branches at: SANTOS, RIO DE JANEIRO and SÃO PAULO

Agencies at: CAMPINAS, JAHU' and SÃO CARLOS DO PINHAL.

Conducts a general consignment and commission business. Makes a speciality of advances against Coffee, Sugar, Cereals & general merchandise.

Custom-House Creating Agents

The Great Western of Brazil Railway Company, Ltd.

Direct communication between:

RECIFE (Cinco Pontas) and Maceio and Jaraguá. RECIFE (Central and Barão do Rio Branco) RECIFE (Brum) and Parabyba and Cabedello

COMMUNICATION BETWEEN

RECIFE (Brum) and Natal FARAHYBA and Natal On Sundays, Tuesdays, Thursday and Saturdays, returning on Sundays, Mondays, Wednesdays, and Fridays.

and vice-versa, on Sundays, Tuesdays and Thursdays, sleeping at Independencia.

The Great Western Railway system, with 1,621 klms. of lines at present in traffic, serves the following States:

Arc	ea sq. klms.	Population
ALAGOAS	58,491	700,000
PERNAMBUCO	128,395	1,300,000
PARAHYBA	74,731	500,000
RIO GRANDE DO NORTE	57,485	480,000
Ř		
TOTAL	319.102	2.980.000

Note.—The figures relating to inhabitants refer to the year 1906; 20 per cent may safely be added to arrive at approximate figures for 1917.

Development of the system and its traffic since 1905.

	Klı	ns. in traf fic	Population	Goods, tons
1903		1,276	1,813,444	708,935
1910		1,475	2,214,503	907,135
1915		1,621	1,975,586	1,066,260
1916		1,621	742,399	1,192,394
1917		1,621	3,289,562	1,366,660
1918		1,621	3,720,075	1,470,916

The steady progress of the zone served by the Great Western shown by the above figures cannot fail to undergo further considerable impulse when the construction of the Porto Jaragua (Aiagoas), Cabedello (Parahyba), Natal (Rio Grande do Norte), and Recife (Pernambuco) is complete.

The plans and estimate of the first have been completed, whilst the construction of the Ports of Cabedello and Natal is being carried out under the administration of the Federal Government. It is expected that construction will be accelerated on the conclusion of the present crisis.

The construction of the Port of Recife on a scale and in technical conditions that will convert it into one of the most up-todate ports of the Continent, is well advanced; an area amply sufficient for actual traffic has been completed and opened for traffic.

The geographical position of the Port of Recife is exceptionally advantageous, as it is practically the obligatory port of call for all ships from both Europe and North America destined for South America and vice-versa, as well as for ships bound from either coast of North or Central America for the Southern Atlantic, whatseever their destination.

Owing to its advantageous situation, Recife is the port for most of the produce of the rich tropical zone of north-eastern Brazil, a fact which cannot fail to contribute considerably to the progress of the neighbouring zones likewise.

The favourable conditions and steady progress of this zone should attract the attention of European and American investors to the zone served by the Great Western Railway.

Although tropical, the zone is exceptionally healthy and, indeed, counts several health resorts, like Caruarú, Garanhuna, Floresta dos Leões, etc., to which residents of other and less healthy districts habitually resort.

The staple products of the zone are sugar in the lowland and cetton in the hinterland,

The soil is extremely rich and gives a splendid return—even without manures—for cultivation of Indian corn, beans, mandioca, carnauba wax, manicoba, cocoa, coffee, etc.

Almost the entire region served by the Great Western Railway is considered amongst the best in the world for tropical fruits.

The quality of pineapples, cocoanuts, mangoes, pinhas, bananas and goiabas, etc., grown in the north-east of Brazil, is famous, and their production and export certain, in the near future, to take very large proportions.

Important canning factories already exist, though this industry is yet in its infancy and its resources practically untouched.

Information regarding the zone served by the Great Western Railway may be obtained on application to any of the Company's offices as below:—

RECIFE—Rua Barão do Triumpho n. 328—Pernambuco. RIO DE JANEIRO—Avenida Rio Branco n.117, 2' andar. LONDON—River Plate House, Finsbury Circus, E.C.

RIO CAPE LINE, LTD.

Direct Cargo Service from Rio de Janeiro and Santos to South and East African Ports.

THE JAPANESE STEAMER

"KANAGAWA MARU"

(under contract) will commence to receive cargo about 16th May, for Cape Town, Mossel Bay, Port Elizabeth, East London and Durban.

For Cargo of Coffee, apply to:-

CUMMING YOUNG,

Agent for the Rio Cape Line, Ltd.,
44 RUA CANDELARIA 44
RIO DE JANEIRO.

WILEMAN'S BRAZILIAN REVIEW.

Editor-H. F. Wileman.

OFFICES: 61 RUA CAMERINO.

Gaixa do Correio (P.O. Box) 809, Rio de Janeiro.

All Communications to be addressed to the Editor.

TELLEPHONE: NORTE 1966.

Yel. Address-"REVIEW," Riojaneiro.

Brazil, 100\$000 per annum.

Abroad, £5 per annum.

Separate copies 2\$000, supplied to subscribers only.

AGENTS:

Rio de Janeiro-

Crashley & Co., Rua do Ouvidor, 58.

São Paulo-

Hildebrand & Co., Rua 15 de Novembra

Santos-

Laercio Azevedo, Praça da Republica 86, Caixa Postal 313.

C. Street & Co., Ltd., 30 Cornhill, E.C.

MAIL FIXTURES

FOR EUROPE.

ANDES, Royal Mail, 6th May.

DESNA, Royal Mail, 6th May.

BENEVENTE, Lloyd Brasileiro, Genoa, 10th May.

GELRIA, Royal Holland Lloyd, Amsterdam, 10th May.

ANDES, Royal Mail, 15th May.

AVON, Royal Mail, 18th May.

MASSILIA, Chargeurs Reunis, Bordeaux, 21st May.

RE VITTORIO, Italia-America, Genoa, 24 May.

DEMERARA, Royal Mail, 28th May

LIMBURGIA, Royal Holland Lloyd, Amsterdam, 31st May.

ARLANZA, Royal Mail, 1st June.

ALMANZORA, Royal Mail, 15th June.

DARRO, Royal Mail, 26th June.

ARAGUAYA. RRoyal Mail, 29th June.

DESEADO, Royal Mail, 10th July.

FOR THE UNITED STATES.

AEOLUS, Munson Line, 8th May. CALLAO, Munson Line, 9th June. VAUBAN, Lamport and Holt, 17th June. VASARI, Lamport and Holt, 20th June. HURON, Munson Line, 28th June.

FOR RIVER PLATE AND PACIFIC.

MASSILIA, Chargeurs Reums, 7th May.
BELLE ISLE, Chargeurs Reums, 9th May.
DEMERARA, Royal Mail, 10th May.
LIMBURGIA, Royal Holland Lloyd, 14th May.
AKLANZA, Royal Mail, 16th May.
CALLAO, Munson Line, 20th May.
TOMASI DI SAVOIA, Lloyd Sabaudo, 25th May.
VASARI, Lamport & Holt, 27th May.

COPIES OF THE REGULATIONS FOR THE SUPER-VISION OF BANKS, BANKING HOUSES, EXCHANGE AND EXCHANGE TRANSACTIONS CAN BE OB-TAINED AT THE OFFICES OF THIS REVIEW, RUA CAMERINO 61-67—TEL. NORTE 1966, CAIXA POSTAL 809, RIO DE JANEIRO.

ALTERATIONS AND ADDITIONS BY THE LATER DECREE
ARE SUPPLIED AS AN ERRATUM FREE.

NOTES

DECREES.

Decree 14,708, of 2 March, 1921, approves the alterations made in the statutes of the Banco Nacional Ultramarino, with head office in Lisbon.

Mr. John Buchanan. It is with regret that we have to record the news, received by last mail from England, of the death of Mr. John Buchanan, a well known figure in Anglo-Brazilian coffee circles, and for many years connected with the Dumont Coffee Co. Mr. Buchanan came to Brazil in 1896 on the formation of the Dumont Coffee Co, as its managing director, which post he held until 1903, when he was succeeded by Mr. J. A. Davy. He then joined the Board in London and was latterly Chairman of the company, as also chairman of the Agua Santa Coffee Co. and the Santa Cruz Coffee Co.

The Loan and Exchange. The "Estado de S. Paulo", one of the most conservative and widely read papers in Brazil, is most optimistic with regard to the effects a federal loan would have on exchange and coffee. There is no doubt that a sterling or dollar loan would benefit exchange to a considerable degree, attenuating, therefore, the crisis which this country is passing through. The difficulty which appears to be in the way of realisation of the loan would seem to be lack of guarantees. The "Estado", however, is of the opinion that there are sufficient funds available to guarantee a loan of £7,000,000 or even £10,000,000. The Federal Government, says our contemporary, holds all the convertible notes of the Caixa de Conversão, and therefore the gold there deposited, besides which the Government possesses the bullion or gold produced in the country, purchased since the commencement of the war.

Such reserves, which the "Estado" calculates at £6,000,000, could be given as guarantee for a three year loan of £7,000,000. Besides valorisation coffees would have been disposed of before maturity of the loan, the proceeds of which could be utilized for its service and even for its redemption, thus freeing the gold reserve actually owned by the Government.

Our contemporary likewise draws attention to the fact that the Italian securities paid to the Federal Government for purL. GUÉRET & CO., LTD.

Manufacturers of the "ANCHOR" PATENT FUEL.

Sole Selling Agents of "NAVAL MERTHYR" SMOKELESS STEAM COAL.

(on British Admiralty List).

and "GWAUN-CAE-GURWEN" ANTHRACITE.

CARDIFF.

HEAD OFFCE, Cambrian Buildings.

LONDON.

GUÉRET, GAIT & CO., LTD., 34, Lime Street, E. C. 3.

PARIS.

SOCIÉTÉ CÉNÉRALE DE HOUILLES ET ACCLOMÉRÉS, 85, Boulevard Haussmann. GENOA.

LA SOCIETÀ BRITANNICO-ITALIANA GUÉRET, 2, Via Ponte Reals.

NEW YORK.

GUÉRET, JACKS & PARTNERS, INC., 52, Broadway.

SEATTLE, U.S.A.

CUÉRET, JACKS & PARTNERS INC: Rainier Building.

RIO DE JANEIRO.

QUÉRET'S ANGLO-BRAZILIAN COALING CO., LTD., 51-55, Avenida Rio Branco.

RIO GRANDE DO SUL.

CUÉRET'S ANCLO-BRAZILIAN COALING CO., LTD., 6, Rua Riachuelo.

MONTE VIDEO.

CUÉRET'S ANGLO-URUGUAYAN COAL CO., LTD., 307, Calle Cerrito.

BUENOS AIRES.

THE ANGLO-ARCENTINE COAL CO., LTD., 427, Calle Bartolomé Mitre.

SANTA FÉ.

THE ANGLO-ARCENTINE COAL CO., LTD., 83, Avenida Rivadavia.

GUÉRET'S ANGLO-BRAZILIAN COALING CO., LTD.

BUNKERING CONTRACTORS AND STEAMSHIP AGENTS.

RIO OFFICE. - 51-55, Avenida Rio Branco.

Telephone, 3028 Norte.

Post Office Box 1193.

Telegrams, "Guérets".

ISLAND DEPÔT. - Ilha de Mocanguê Grande.

SHORE DEPÔT. - 759, Rua São Christovão.

Telephone, 195 Villa.

THE ROYAL BANK OF CANADA

Head Office MONTREAL, CANADA

Authorized Capital....\$ 25,000,000.00
Paid up Capital....\$ 19,587,000.00
Reserve Fund....\$ 19,389,000.00
Total Assets Over....\$ \$599,000,000.00

715 BRANCHES IN PRINCIPAL WORLD CENTRES
% Paid on Private Checking Accounts.

SÃO PAULO · RIO DE JANEIRO · SANTOS

chase of Brazilian produce, in virtue of the convention of 1920, and maturing in 1922, will be at the Government's disposition and can likewise be used for the same purpose.

The value of these securities already in the possession of the Government, is \$12,000,000, or at exchange of \$3.94 to the £ sterling, a little over £3,000,000, thus raising the total available as guarantee for a foreign loan to £12,000,000.

There is no doubt that should these figures be correct, there would seem to be ample guarantee for a short term loan of £10,000,000. But the "Estado" overlooks certain facts which apparently considerably reduce the value of these guarantees. Is the gold at the Caixa de Amortisação in deposit or has it not been utilized by the Treasury? Are not the Italian securities—donsidering the state of that country—susceptible to violent variations of international cross exchanges, which would make it difficult to compute their value in sterling or any other currency, except Italian, prior to maturity? Will valorisation have the desired effect, i.e., is the Government financially strong enough to sustain prices until consuming markets are forced to buy to replenish stocks, and to what extent will they buy even then?

These and other factors must be taken into consideration before conclusions can be drawn as to how much this country can dispose of as guarantee for a foreign loan.

It is of interest at this juncture to analyse the details of the reserves that this country has available for such purposes. The gold reserves at the Caixa de Amortisação and Treasury

on 30 April last were as follows:—

on 30 April last were as follows:—

Gold coin	Milreis 50.960:022\$ 14.790:793\$	Equiv. in £ 3,397,335 986,053
Total Italian securities:	65.750:815\$	4,383,388
\$12,000,000 at \$3.93		3,051,000
Total		£7,434,388

There appears to be some discrepancy in the calculation of the "Estado," seeing that even at the Caixa de Conversão's rate of exchange of 16d, total gold reserves are equivalent to only £4,383,388, and not £6,000,000 as stated by our contemporary.

Were reserves to be converted into sterling at the present market rate of exchange, the total would be reduced considerably. As it is, inclusive of the Italian securities, the total gold reserves available would seem to amount to only £7,434,388 and not £10,000,000 as the "Estado" makes out.

To depend on valorisation sales for the acquisition of new resources with which to emancipate the gold offered as guarantee would be counting the chickens before they were hatched. Besides, the gold bullion purchased from the local mines is already set aside as a guarantee for the currency fund.

Valorisation, on the other hand, might bring the necessary funds should, as already stated, the Government be in a position to sustain prices. So far valorisation has had the effect of pushing prices up in Brazil, but with falling exchange, the retirement of legitimate buyers and other adverse factors, can they be maintained? Should the Government succeed all will go well, thinks the "Estado", but many coffee beans will be roasted at cheap rates before it can be said that valorisation has brought lasting effects—before it has become a factor in consuming markets.

The fundamentals of official interference in any business are hazardous and adventurous, not only in Brazil but everywhere else, and may lead to opposite effects, but should valorisation succeed something will have been done to save the planter from heavy losses.

The statistical position of coffee was all in its favour and did not call for official interference such as that of 1906, when nothing but valorisation could have saved coffee prices from a ruinous fall. But the conditions were then very different to those at the opening of the present valorisation movement.

Stimulated by the abundance and cheapness of money, to be had almost for the asking, and by the high sterling prices of the commodity, every milreis that could be scraped together went into coffee, and in eight years—1894-5 to 1901-02—production was raised from 6½ millions to 15,000,000 bags. An increase so violent could not be accompanied by consumption and so prices fell disastrously, and planting interests, once so prosperous, went from bad to worse, until the gigantic crop of 1906-07 of 19,633,000 bags threatened to swamp them altogether and black ruin stared planters in the face.

Little by little resources, accumulated in a decade of prosperity, were exhausted and planters went down one by one into obscurity. "Colonists," as plantation labourers are termed, were left unpaid and immigrated in swarms. Banks broke, and even the then Bank of the Republic (now the Bank of Brazil) was forced for a while to suspend payments. So when the relatively large crop of 1905-06 of 10,227,000 bags was capped by the bumper of 19½ millions in 1906-07, the cup of planters' bitterness was full to overflowing.

Then, after every other resource that engenuity could invent or imagine had been exhausted, the Government of S. Paulo came to the rescue.

Plans for the valorisation of coffee of every kind and description, from cutting down of the trees to burning the berry, were discussed and one by one abandoned. Hitherto, the Government had silently assisted in the discussion that raged on the subject. But little by little the conviction grew that some steps would have to be taken to bring production and consumption into line and raise prices to a living level.

At this juncture came the record breaking crop of 1906-07, and with it the man and the hour. During these long, painful years, consumption, stimulated by low prices, had grown steadily and when the trees planted six years before came into full bear-

The Booth Steamship Co., Ltd.

LIVERPOOL

Regular and frequent service of high class steamers to and from New York, mid and south Brazil Ports.

Loading Agents in United States:-

Funch, Edye & Co., Inc., 8-10, Bridge St., New York.

AGENTS IN BRAZIL:

BAHIA

Wilson, Sons & Co., Ltd.

VICTORIA

Arbuckle & Co. (Sub-Agents)

PARANAGUA

RIO DE JANEIRO Wilson, Sons & Co., Ltd.

SANTOS

Wilson, Sons & Co., Ltd.

Empreza de Melhoramen-

tos Urbanos de Paranagua. (Sub-Agents)

SÃO FRANCISCO | R. O'N. Addison

DO SUL

(Sub-Agents)

FLORIANOPOLIS

Guilherme H. Chaplin

(Sub-Agent)

RIO GRANDE

DO SUL

Wilson, Sons & Co., Ltd.

PELOTAS

Wilson, Sons & Co., Ltd.

PORTO ALEGRE Wilson, Sons & Co., Ltd.

OSAKA SHOSEN KAISHA LIMITED-OSAKA MERCANTILE S.S. CO. LTD OSAKA, JAPAN.

RECULAR SERVICE TO NEW ORLEANS AND JAPAN, VIA PANAMA CANAL, ACCEPTING THROUGH CARCO TO INLAND TOWNS OF UNITED STATES INCLUDING GULF PORTS

FIRST AND THIRD CLASS ACCOMMODATION

Future Sailings from Rio de Janeiro:-

SEATTLE MARU—MIDDLE JUNE. MEXICO MARU—MIDDLE JULY. CHICAGO MARU—AUGUST.

FOR NEW ORLEANS AND JAPAN, VIA PANAMA CANAL.

WILSON, SONS & CO., LIMITED.

Avenida Rio Branco, No. 37, RIO DE JANEIRO.

BOOTH LINE, LIVERPOOL

Royal Mail Line of Steamers to the Northern Ports of Brazil and Iquitos (Perú)

REGULAR AND FAST SERVICE OF STEAMERS BETWEEN

Liverpool, Havre, Cherbourg, Vigo, Oporto (Leixões) and Lisbon (calling at Madeira), and Pará, Manáos, Maranhão, Parnahyba and Ceará.

ALSO BETWEEN

New York and Pará, Manáos, Maranhão, Ceará, Natal, Cabedello, Pernambuco and Maceió, (calling at Barbados), Bahia, Rio de Janeiro, Santos, & Rio Grande do Sul.

Agents:

Booth & Co. (London) Ltd., Pará. Booth & Co. (London) Ltd., Manáos. Booth & Co. (London) Ltd., Maranhão.

Booth & Co. (London) Ltd., Parnahyba. Booth & Co. (London) Ltd., Ceará. Booth & Co. (London) Ltd., Iquitos (Perú).

Julius von Sohsten & Co., Natal, Cabedello, Recife and Maceió. Wilson Sons & Co., Ltd., Bahia, Rio de Janeiro, Santos and Rio Grande do Sul.



With over 30 highly organised departments handling finest imported articles for ladies & children's wear, silks, materials, haberdashery, &c. Men's Outfitting & Tailoring, & Complete House


Furnishing - Under Expert British

: : : Supervision : : :

LONDON-BISHOPSCATE-186 PARIS-RUE ARCENTEUIL, 6

MAPPIN STORES

S. PAULO & SANTOS



LETTERS, CAIXA 1391, S. PAULO. Tel. "ELITE."

ing in 1906-07, production stimulated by successive favourable seasons, reached its maximum.

Studying these phenomena with untiring patience, Dr. Augusto Ramos, the protagonist of valorisation, came to the conclusion that the moment had arrived to rescue coffee by putting production and consumption once more on a level, and after some difficulty, his unquenchable enthusiasm had the effect desired of winning over the Government of S. Paulo to his views and all the rest followed.

The unexpected heavy crop in 1908 following the bumper threatened to wreck the valorisation scheme. But insisting on prevention of increase of production by laws prohibiting planting, etc., Dr. Augusto Ramos scored by eliminating the element of over production. Meanwhie, consumption increased all the time. So, when the S. Paulo Government, aided reluctantly by the Union, at last burnt its boats and embarked on the biggest operation of the kind ever yet attempted, borrowed £15,000,000 and bought up ten million bags of coffee, things were already on the mend, and planters and all the gigantic interests involved were saved from swift and certain ruin.

The coffee trade then had to be saved and nothing but valorisation could have done so. But the cause of the great depression in prices then was over-producion, which threatened to increase if it had not been checked in time.

The S. Paulo Government then had enormous resources at its disposal in the shape of the £15,000,000 loan to finance coffee.

What are the conditions to-day? Production threatens, on the contrary, to run short of consumption and the position is all in the favour of coffee. The big fall in the prices of coffee during the past year was due not to circumstances that nearly ruined the coffee industry in 1906-07, but to unbridled speculation and to the reaction, or rather deflation, that followed the war, to the reduced purchasing power of consumers, and to large visible supplies in most consuming markets. These factors would have been naturally readjusted gradually as consumption increased and production fell to a low level, as it will do so next season.

The new valorisation scheme has not the substantial backing of a large foreign loan and the funds had to be acquired from internal resource), which are anything but abundant. It has undoubtedly had the effect of aiding coffee planters and speculators, but on the other hand forced consuming markets to cease buying, thus reducing legitimate business to a mere song, making export bills scarce and consequently weakening exchange. Had this valorisation scheme been accompanied by a foreign loan, the adverse effects and objections would be lessened to a considerable degree. Besides, athough planters and the other interests involved have suffered huge losses, they were not threatened with the black ruin to the same extent as in 1906-07.

Another factor that facilitated valorisation in 1906-07 was the stability of exchange, which averaged 16 1-32d in 1906 and 15 5-64d in 1907, contrasting sharply with the enormous fall from the average of 14 39-64d in 1920 to 8½d at present exchange. With a stable exchange, it was possible to obtain money abroad for valorisation purposes, but the present uncertain position of the country's finances, aggravated by low and uncertain exchange, as well as low commodity prices, such an operation does not tend to improve matters generally; if anything it has weakened exchange.

Were the government in possession of large funds with which to enter into such a speculative enterprise, valorisation would have immediate benefits, but the danger lies in the fact that the attempt may be prejudiced on account of its backing being nothing more than paper money, of which the Government has not unlimited supplies, and should buying cease the whole structure would crumble. It would have been preferable for the Government to save exchange first, than to meddle with coffee. With more stable exchange valorisation would have been easier and might even have had the effect of making consuming markets more anxious buyers.

British Revenue Estimates Exceeded. The national accounts for the year ended April show a surplus of revenue over expenditure of £230,556,789, the final figures being:— .

 Revenues
 £1,425,984,666

 Expenditure
 £1,195,427,877

 Surplus
 £ 230,556,789

In his budget, the Chancellor of the Exchequer, after allowing for the changes in taxation, estimated revenue at £1,418,300,000 and expenditure at £1,184,102,000, but the latter, revised by supplementary grants and excess votes, was brought up to £1,271,168,000. It will be seen, therefore, that revenue exceeded the original estimate by £7,684,666, the receipts from the last five days amounting to £56,393,750, while expenditure is some 75% millions below the amount budgeted for. The total receipts from income tax amounted to £394,146,100, or £8,346,000 higher than the estimate, but excess profits duty, which brought in £219,181,000, fell short of the total by £819,000.

It is interesting to note that with the exception of one item. Supply Services, all others showed only slight increase or decrease over estimates, which proves that every effort has been made to curtail expenditure to a minimum.

What a contrast with Brazilian budgets, which generally show expenditure to have been far under-estimated and revenue on the other hand, over-estimated. We have yet much to learn here, and a lesson on strict economy is the only remedy left for this country if it is ever to attempt to put its house in order.

We are faced with an enormous deficit for the current year of about 100,000 contos. There are still supplementary credits

E. JOHNSTON & CO., LIMITED.

EXPORTS OF COFFEE, CEREALS, SUGAR, AND ALL BRAZILIAN PRODUCE. STEAMER AGENTS - MARINE INSURANCE.

AGENTS IN BRAZIL FOR:-

Kerr Steamship Co. Inc.

Kerr Chartering Company

Wilhelmsen Line

New York & Cuba Mall Steamship Co.

(Ward Line)

Booth & Company Inc. (New Orleans Line.)

Hudsons's Bay Company

Bay Steamship Company

Chadwick, Weir & Co., Limiteo

LONDON

2 Great St. Helen's

RIO DE JANEIRO

Av.Rio Branco 9 3rd floor

SANTOS

Rua Frei Gaspar 24.

S. PAULO

Rua S. Bento. 45

HOULDER BROTHERS & CO., LTD.

Head Office - LONDON STEAMSHIP AGENTS

Steamers regularly loaded on the berth for

LONDON, LIVERPOOL, HAMBURG, ANTWERP, ROTTERDAM, SPANISH, ATLANTIC, PORTS, NEW YORK, NEW ORLEANS, SAN FRANCISCO, (CAL) ETC.

THE CARRIAGE OF REFRIGERATED PRODUCE A SPECIALITY

CHARTERS NEGOTIATED

RUA DA QUITANDA 149, Rio de Janeiro. - RUA SANTO ANTONIO 35, Santos

P. O. BOX 1383

AND AT

P. O. BOX 388

BUENOS AIRES, MONTEVIDEO, ROSARIO, BAHIA BLANCA.

PRODUCTS COMPANY CONTINENTAL

BEEF AND PORK PACKERS

São Paulo—Brazil

HORNS BONES PORK PRODUCTS OLEO STOCK

CASINGS HIDES

FERTILIZERS

CANNED MEATS

EXPORTERS OF ALL PRODUCTS OF A MODERN PACKING HOUSE REPRESENTED IN PRACTICALLY ALL IMPORTANT FOREIGN CITIES

WILSON & CO-CHICAGO, ILL., U. S. A.

Wilson & Co.

Havana-Cuba,

British American Products Co. Victoria Wharf Birkenhead-England,

Wilson Commission Co.

Via XX Settembre n. 42, Genoa-Italy.

Wilson Commission Co,

51. Ruc Jean Jacques Roussesu Paris-France.

Archer & Co.

58, West Smithfield London-England.

Wilson & Co.

15, Temple Street Liverpool—England. Wilson Commission Co.

P. O. Box 356. Rotterdam-Holland.

Wilson & Co.

New Hibernia Chambers. London-England.

A "SÃO PAULO"

NATIONAL LIFE INSURANCE COMPANY

CAPITAL Rs. 3.000:000\$000

HEAD OFFICE Rua da Quitanda, 2 SÃO PAULO CAIXA 1868.

Telep. 257 Central.

RIO BRANCH Av. Rio Branco, 137 - 2. CAIXA 870.

Telep. 4422 Central

GENERAL MANAGER - W. A. Reeves (Ex - Direcor of "Sul America")

ACTUARY & SUB - MANAGER - W. S. Hallett. F. I. A. (Ex - Actuary of "Sul America"

ACCOUNTANT & ASSISTANT ACTUARY - J. G. Deck F. I. A.

INSPECTOR OF AGENCIES - Gerald Quiney

Write and ask for our prospectus.

to be voted by Congress, which will no doubt increase expenditure, and, therefore, the deficit to an amount unknown. Meanwhile, new taxation is piled on the already over burdened tax-payer. The extraordinary part about it is that the more taxes are imposed, the more deficits increase, which seems to point to something radically wrong in our budgetary system. The fact is that there is no real attempt at economy and no sooner is the Treasury favoured with new revenue, than some huge extra expenditure, in the shape of valorisation, etc, is invented. It is a system that is commercially unsound and cannot help to improve national economy.

AUDITORS - Mc Auliffe, Davis, Bell & Co.

Exports of Rice to Cuba. The Brazilian Legation at Cuba warns exporters of rice of the restrictions in force on imports of rice into Cuba and of the risks they run by shipping to that destination without prior investigation as to acceptance of the commodity.

Brazil Seeks to Extend trade with South Africa. Brazil has for a long time past, says "The British Export Gazette," sought more expanded commercial relations with South Africa. Indeed, annual shipments from the South American republic to South Africa are now valued at upwards of £600,000, though there is practically no return trade apart from a little coal. The announcement, therefore that arrangements are nearing completion for a fortnightly service between Rio and Cape Town is suggestive of a number of possibilities. Brazil proposes to send chiefly timber and coffee to the Cape, and expects in return cement, wine, and grapes. Will South Africa be enterprising enough to supply these return cargoes? That is the crucial question, for without such reciprocal effort it will not, in our opinion, possible to place the proposed service on a paying basis. Coal would be excellent cargo for South America, but the present high price of South African coal due to heavy railway rates practically precludes it.

Creat British Railway Fusion. The London and North Western Railway Co. has entered into an agreement, subject to approval of the shareholders of each company and the recessary legal sanction, for the acquisition of the Lancashire and Yorkshire Railway. The fusion, says "The Financial Times," will create in the new company the largest British railway organisation, from the point of view of capital, mileage, and the resources of rolling stock and equipment generally. The mileage total of the two concerns will be 8,077, against the 6,743 of the Great Western Railway, which at present owns the largest length of railway. This is the second amalgamation scheme that has lately been put forward, the other being between the North Eastern and the Hull and Barnsley Railways.

The Turn in the Tide in the Textile Trade. Market Review and Investor's Chronicle" of 26 March, is of the opinion that a turn in the tide of the textile trade has come. Business during the week ended 26 March was quite good, and this with the shortage of stocks kept prices steady. Textiles were moderately active, and satisfaction was expressed at inquiry for cotton goods during the few days prior to date mentioned above. While it was true that orders were small and prices low, it was felt that a start had been made towards a rerival in the idustry, and it was pointed out that little buying leads to more extensive operations later. Certainly, cotton was at a very low price, and the feeling in Manchester was growing that it could not fall much, if any, lower. In some quarters the view was held that it had touched bottom, and therefore the time to buy had arrived. There was likewise a promising outlook for the iron, steel and engineering industries of the United Kingdom.

HT WI STRIFFISHERS SO

Cotton Trade and Coal Strike. In view of the interests affected cotton spinners and manufacturers in Lancashire this week have considered the crisis in the coal industry with a good deal of complacency. Apart from the fact that it is felt that labour charges must be reduced, most firms have fairly large stocks o ffuel by them at the mills, and it is estimated that machinery can be kept running on the present basis for at least a month. Should the dispute last longer than that time, and production of yarn and cloth be affected, then manufactured goods will appreciate in value, although the smaller consumption of raw cotton may result in easier rates in the Liverpool market. The belief is strongly held that in order to bring prices down to a more reasonable level it is important that rates for coal must fall, and although this process of bringing about lower values may be an awkward one, it is realised that the situation will have to be faced sooner or later. The Economist, London, 2 April.

The Cattle Epidemic. The following article, written by Mr. H. D. Manington, an authority on the cattle and meat industries, published in the monthly journal of the British Chamber of Commerce of S. Paulo and Southern Brazil, is of particular interest just now:—

"Since the 28th March the local papers have devoted a great deal of attention to an outbreak of disease amongst the cattle in the districts of Osasco, Cotia and S. Roque. At the commencement, with the exception of investigations carried out by the Osasco Packinghouse Government Veterinary Inspectors, little attention was paid to the outbreak, but since its seriousness became evident the Federal, State and local Municipal Authorities, assisted by some of the most famous Brazilian medical and

Consolidated Construction Company, Ltd.

Amalgamating the Construction Departments of

DICK, KERR & CO., LTD. AND J. G. WHITE & CO., LTD

Telegrams "Solconstru Cannon London" 9, Cloak Lane, Cannon Street, London, E. C. 4.

46 -- Avenida Rio Branco -- Rio de Janeiro

UNDERTAKES CONSTRUCTION CONTRACTS OF ANY MAGNITUDE OR DESCRIPTION IN THE UNITED KINCDOM OR ABROAD.

Agents in Argentina, Australia, Brazil, China, Ecuador, Mexico, New Zealand, United States, Uruguay, Venezuela, &c. &c.

Also Connections in all Countries.

Contracts executed by the constituent Companies exceed £20,000,000

J. G. White Commercial Co. Ltd.

INTERNATIONAL IMPORTERS & EXPORTERS.

Head Office:

COLLEGE HILL CHAMBERS

9, CLOAK LANE LONDON.

TELECRAMS WHITECOMCO

Branches

Agents in

NEW YORK & PARIS

Agents for:

HARDWARE
TEXTILES
DISINFECTANTS
DRY GOODS
PAINTS & VARNISHES
CHEMICAL PRODUCTS

PERNAMBUCO

GUAYAQUIL

MONTEVIDEO

BUENOS AIRES

PORTLAND CEMENT
MACHINERY
AGRICULTURAL SEEDS
TRAMCAR FITTINGS
SLAG BLOCKS
LEATHER GOODS

CAIXA POSTAL: 252

Avenida Alfredo Lisbôa 523

veterinary experts, have devoted themselves with characteristic zeal to the diagnosing, circumscription and stamping out of the epidemic. There can be no doubt that in the opinion of the authorities the disease has been finally diagnosed as Rinderpest although, perhaps owing to it being its first appearance in this country, several highly practical men are still doubtful on this point. Personally, although I sincerely hope that I am wrong, I fear that in view of the reported results of the studies carried on by Drs. Wilson G. Smillie, Oskar Klotz and Roberts, there can be little doubt that we are faced by an epidemic outbreak of the dreaded Rinderpest.

The channel through which the disease has been introduced has been made the subject of a lot of useless verbosity and airing of opinion contrary and in favour of the importation of Indian Zebu' cattle. This is extremely regretable as it tends to the wasting of valuable time and causes a division amongst numerous valuable men whose real duty, at the present crisis, is to stand together and help the authorities to combat a common enemy that will, with equal rapidity, claim a Caracu, Hereford, Holstein or Zebu' as its victim. All that is necessary has already been done by the Federal Government in establishing the strict quarantine of all cattle entering the country, under the able care, I understand, of Dr. Brozar, whose long veterinary experjence in France and Brazil should make him the right man in the right place.

It is the circumscription of the epidemic within the limits of those districts where it first made its appearance that the authorities are faced by a truly difficult task. Rinderpest is a most virulent and contagious disease; it spreads very rapidly and other ruminant than cattle are liable to be infected. England has had several visitations, attended by enormous losses. During that of 1866, out of the 120,740 cattle attacked over 73,000 died. Heavy losses have attended the recent outbreak in Belgium, but the detection of cases, destruction of same and the isolation of the infected areas is a comparatively easy matter in these densely populated countries, whereas in Brazil the vastness of the territory to be covered will prove a great obstacle and call for a very large staff of competent inspectors. The disease first made its appearance, or perhaps was first detected, at Osasco. Since then it has been reported from Cotia, Sao Roque, M'boy, Santo Amaro and Ytu'. These districts are all on the and west-north-western side of the city of S. Paulo at a maximum distance of 80 kilometres from that City. How it arrived in those districts is at present a matter for conjecture, but an extremely important one, for the first animal attacked is reported as a working bullock that had just arrived from the Interior. The first step taken by State Government was to prohibit all movement of cattle by road and on the 8th of April the transportation of cattle on the railways was also stopped. The Municipal Authorities of all the districts adjacent to the infected areas have mobilised their maximum forces to patrol all roads entering their districts and prevent the transit of cattle, and I am pleased to see that the State Government was offered police assistance, should at enforce this isolation. Dr. Arthur Moses, of the Oswaldo Cruz Institute, as also Dr. Aleixo Vasconcellos, visited the infected zones and the preparation of a preventative vaccine is already well in hand. This, as has been proved by Professors Pitt Berg and J. Monssu, should reduce the mortality to about 11/2%. The State Government has prohibited the export of cattle from the State and the States of Minas, Parana, Sta. Catharina and Rio Grande do Sul have prohibited the importation of S. Paulo cattle, meat, products and by-products. The Argentine Government has prohibited the importation of cattle from Brazil, and the Uruguayan Government has done likewise, extending the prohibition to frozen meat, hides, tallow and all meat products. Steamers calling at Brazilian Ports are now subject to inspection by officers of the Division de Ganaderia on arrival at Argentine Ports. I personally visited the districts of Osasco and Cotia and was pleased to see that first panicky feeling has completely disappeared and the "fazendeiros", who are now confident the worst is over, are devoting all their time to assisting the authorities in their vigorous and well organised plan of action.

For my part, although opinion seems to differ on that point, the extermination of the aurubu's, or native vulture, is one of the first important measures, and at Osasco this work is already well underway. Another important point is the burning, and not the simple burying, of the carcases of animals that have died from the disease. There can be no doubt that the task of the authorities has been greatly lessened by the outbreak occuring at the final destination of the cattle and not at the source of supply, viz: the breeding and fattening zones, but too much care cannot be taken to keep the cattle in the infected zones away from the rivers. So far, as was to be expected, the spread has followed the Tieté River, but as it has up to now kept to the left bank it is to be supposed that the River itself is not the cause. Very little imagination is required to foretell the damage that might be done should the Tieté become the vehicle of infection, for its waters cross the whole extent of the central and north-western districts of the State of S. Paulo and joining the Paraná travel along the boundries of the State of Paraná, the Republic of Paraguay and the Provinces of Misiones, Corrientes, Santa Fé, Entre Rios and Buenos Aires in the Argentine Republic.

With reference to the effect on the commercial side, the Government from the start has fully realised the local side of the question and to prevent possible shortage of meat for local consumption or an unjustifiable rise in price, on the 5th of the month, and before anybody realised that the transport of cattle on the railways was going to be stopped, they arranged with the Packing Houses that these should supply the public from their frozen stocks at the prices of 1\$100 to 1\$125 per kilo, which was previously \$950 to 1\$000, this increase, according to the «Estado de S. Paulo» being allowed to cover the extra expense of freezing and bagging. I understand that the authorities have finally decided to allow the s.s. Marconi, now due to arrive, (and which has since sailed carrying the meat), to load frozen meat from the Barretos, S. Paulo and Santos Packing Houses, and as long as an ample supply still remains for local consumption and the country of destination does not obejet, I can see no absolute reason to restrict exports. Naturally, the packers will put up a strong fight to continue shipments, as with present exchange Continental and Home business should give good The export of hides will in all liklihood be suspended, but with the present ruling price of 8 cents per pound c.i.f. New York and 8 marks per kilo landed Hamburg, this measure should not affect the Packers to any great extent. The local hides market may react on account of the suspension of killing, but as rather large stocks are being held there is small chance of a shortage for the local tanning requirements.

The fact that European and American markets are overstoked may facilitate the closing of their ports to Brazilian hides, but in the case of Packer hides this is not justifiable, as all the animals are well inspected and the addition of sublimate of mercury to the usual salt tank would without doubt completely obviate any danger of the infection being carried by them.

The price of tallow should rise, as owing to the large local consumption stocks seldom become as heavy as those of hides. Before the epidemic started sellers quoted 1\$150 to 1\$200 per kilo, buyers offering 1\$100 and there is every reasson to believe that prices will soon be at a level that should prove tempting to Rio Grande and River Plate shippers. The new position, in as far as the cattleman's point of view is concerned, is still very obscure; most of the large cattle holders are confident that the measures taken by the authorities are sufficient to guarantee the isolation of the epidemic and prevent it spreading, and they expect good prices when the packers recommence killing. Packers, on the other hand, are not without reason in expecting lower prices, for once the packing house zone is declared clean and cattle can be entrained from other clean zones, the cattlemen in those zones may rush sales in fear of an eventual outbreak on their camps. Personally, I prefer to wait a little longer before

Banque Française & Italienne pour l'Amerique du Sud

Head Office: PARIS, 12 Rue Halevy

CAPITAL: Frs. 50.000.000 — RESERVE: Frs. 31.000.000

BRANCHES IN BRAZIL: São Paulo, Rio de Janeiro, Porto Alegre, Santos Curityba and Pernambuco. BRAZIL: Ribeirão Preto, S. Carlos, Botucatú, Espirito Santo do Pinhal, Mocóca, S. José Jahú, Penta Crossa, Araraquara, Caxias and Barretos.

BRANCH IN BUENOS-AYRES: Cangallo, esq. 25 de Mayo.

CENERAL ACENTS IN BRAZIL AND ARCENTINA FOR: The London Joint City & Midland Bank, Ltd., Lendon. Banca Commerciale Italiana, Milan. Société Générale pour Favoriser, etc., Paris.

Official Correspondents of the French & Italian Treasuries and of the Swiss Federal Postal Authorities. FOREIGN BANKING IN ALL ITS BRANCHES

BANCO ESCANDINAVO-BRAZILEIRO

Capital Fully Paid Up. 5,000,000 Kroners

Bank founded in Brazil by a Syndicate of 32 Norwegian Banks

with a capital and surplus of

659,100,000 Kroners

General Banking Business, with special facilities offered for financi operations in the Scandinavian Countries

Telegr. address:- "Skanbank"

Telephone: - Norte 6451

RUA DA ALFANDEGA, 32

Deposit & Current Accounts in all currencies. Letters of credit on all Countries.

Credits Opened Telegraphic transfers at sight or fixed date. Shares bought, sold or received in deposit. Discounts, Collections & Securities.

Authorised Capital: Frs. 50.000.000,00

RIO DE JANEIRO

Rua Buenos Aires, 4 & Candelaria, 2



HEAD OFFICE

PARIS

1, Boulevard des Capucines, 1

Lyon: 16 Rue du Garret

Marseille: 69 Rue Paradis

S. Paulo:

Rua Alvares Penteado, 17

Santos:

105, Rua 15 de Novembro

principal cities of

predicting future conditions, but as in all similar cases the odds are in favour of the producers if they have the courage to take risks, which, once the vaccine is available, will not be very great.

Since the above was written, the epidemic has been dominated and very few new cases have been reported.

Ganadian Mineral Production in 1920. Mineral production in Canada in 1920 showed an increase, and the values, in spite of decline of prices, are generally higher. This is shown in a preliminary report of the Department of Mines. There has been a wide range in prices of many metals and mineral products during the last six or seven years and the continuation of high prices for many products has of course resulted in greatly increasing the total value of mineral production, even when the actual quantities of metals or minerals obtained might be decreasing. For instance, the average price of coal at the mine has increased from \$2.49 in 1913 to \$4.65 in 1920, so that the same tonnage of coal as was produced in 1913, viz., 15,012,178 tons would have a value in 1920 greater by over \$32,000,000 than was placed upon it in 1913.

Estimates of the total probable value of the mineral production of Canada during 1920 made on the first of Jan. last, were short about 8 per cent of the preliminary figures now available. Sufficient allowance had not been made for the increased production and increased value of cement clay, quarry and other similar structural material products. The coal mining industry too has responded more extensively, and at higher values than had been estimated, to the heavy demand for fuel.

The total estimated value of the metal and mineral production in 1920 was \$217,775,080, which is greater than the total value reached during any preceding year. Compared with the production in 1919, valued at \$176,686,390, an increase of \$41,088,690 or 23.3 per cent is shown, while compared with 1918 the previous maximum year, the increase was \$6,473,183 or 3 per cent.

Summer Outlook in the United States. (Babson's Barometer Letter, 12 April, 1921.) It is worth something to know that the worst has happened! We believe this is now true of United States business. The drop that has occurred in both commodity prices and business activity during the past seven months has been the most preciptate ever known. Since last September, Babson's index of industrial raw materials has dropped 35 per cent, while indexes of all commodities show declines of 30 to 35 per cent. The total drop in the commodity indexes since the 1920 high point ranges between 40 and 50 per cent. These commodity indexes are likely to work somewhat lower during the next few months, due to further liquidation in special commodities. Most products, however, have already had the water squeezed out of them. They are down to a level on which business can be done. For this reason we do not expect a continuation of the landslide in commodity prices which has characterised the past few months. In fact, before the summer is over, certain individual prices may be higher.

Money rates are likely to be a little easier between now and end of June. This is in keeping with the usual seasonal tendency. During July, however, the agricultural demands begin to be felt, and from then until fall a general tightening in money rates should be expected. As to labour problems, we always have an increase in strikes during the summer and fall. The fact, however, that every line now has a vast number of unemployed should prevent a repetition of the strike flood which has swept the country during the last summers. Regarding credits, clients must continue to be very cautious. Failure liabilities this year are running about six times as heavy as a year ago and much more lquidation has yet to be completed.

Business will be called "quiet," but in many lines there should be some improvement. If you have weathered the storm of the past seven months, you can take courage! At this stage of depression the main problem is selling. Cut down your production expenses as far as you can, do without further expansion in new buildings and equipment, but don't skimp on your selling appropriations. Now is the time to use that reserve fund which was set aside during the fat years!—Later in the depression

area we shall come to the point where you should increase your plant, but this summer—increase your advertising! Take the aggressive course. There will be a considerable business; the firm that goes after it will be the one to get it!

Expansion of the National City Bank of New York. Whilst this, the largest institution of its kind in the United States, has been obliged to close up one or two of its branches in this country owing to depressed business conditions and banking laws which put obstacles in the way of banking expansion in Brazil, in New York, it has launched out on a policy of great expansion by the purchase of the Commercial Exchange Bank of New York. The capital, reserve fund and undivided profits of the Commercial Exchange Bank amount to approximately 1,750,000 dols and deposits to 8,750,000 dols, its position being regarded so highly that 100dol shares have recently advanced from 400dols, to nearly 900 dols, per share, with a total capital of 700,000 dols.

The acquisition of a State Bank for the purpose of establishment of branches in another part of the city of New York has been treated as an important feature. Under the Federal laws of the United States, no national bank is permitted to have a branch in any part of the United States, although, in the terms of the Federal Reserve Act, national banks with a capital of not less than 1,000,000 dols. may operate in other parts of the world. The reason for this restriction of operations is, apparently, a concession to the various States, each of which has its own independent banking department controlling state banks within its jurisdiction. Under the Federal Reserve Act, all national banks were compelled to enter the reserve system, but it imposed no such obligation on the part of the state banks, with which membership of the Reserve Bank was made entirely optional, and in the State of New York such great institutions as the Guaranty Trust Co. and others were entirely state banking institutions, operating under the supervision of the State Banking Dept. About three years ago, when the advantages of membership of the Reserve Bank became apparent, these large concerns joined the Reserve system, retaining the privilege of state banks to have as many branches as desired within the state. Thus, these state banks had a distinct advantage over the national banks, which, under the banking laws, are still debarred from establishing local branches. The National City Bank has now been enabled to establish local branches by the purchase of a state bank.

This is in contrast with British banking laws, which put no restriction on the establishment of branches by any bank in any part of the United Kingdom and Ireland, thus some banks have as many as 20 branches or more in London alone, apart from other branches in the provinces. This is undoubtedly made easier by the fact that there are no inter-state laws or restrictions in England with regard to business of any kind, whereas in the United States these laws abound, not always to the benefit of the community.

Cood-bye to the "Snakes and Toads!" According to telegrams published here, the law for the better government of Ireland had, on 19 April, been placed on the Statute Book. It had been drafted, in 1920, by the Coalition Parliament. Under its terms, Ireland, it is understood, will be quartered into three halves, to be more or less "governed" by the Roman Catholic faction; the fourth half, Ulster, being ruled by the Protestant, or Loyalist party.

In 1913, Mr. Asquith, then Prime Minister, had succeeded in passing a Home Rule Bill, by which the representatives of the Moonlighters, cattle maimers, Whiteboys, Fenians, and similar secret societies, Phoenix Park and other political personages, priest and lay, were to be accorded paramount authority over the "most disthressful country that ever yet was seen," including, of course, Protestant Ulster. The counties composing the last named subdivision, according to law, could contract themselves out of obedience to its terms, by a bare majority vote, at first; but, after six years, would automatically come under its control. Just, it seems, as a man might automatically come under the wheels of an automobile, after escaping by a hair-breath, during six previous years.

PRINCE LINE Ltd.

Regular Service of Steamers between

New York, Brazil and River Plate, and vice-versa

AGENTS: HOULDER, BROTHERS & CO. LTD.

Rua da Quitanda, 149, RIO DE JANEIRO - Rua Santo Antonio, 35, SANTOS

Tel. Add.: "Princeline"

THE CITY OF SANTOS IMPROVEMENTS COMPANY, LIMITED.

Estado de São Paulo

Caixa 4 -SANTOS

GAS Department. Special Coke and Tar produced by the Continuous Carbonization process. Also soft Pitch for waterproofing purposes, crude Benzol and Oils for the manufacture of Desinfectants.

WATER Department. Distribution on the constant supply system. Special cheap rates for industrial supplies. Ships supplied with water of guaranteed purity, at the rate of 150 tons per hour if required. ELECTRICITY Department. Installations of any magnitude for light and power. Cheap power for long-

hour consumers. Motor repairs.

TRAMWAY Department. Seventy Kilometres of rapid electric Service, during 22 hours. Season tickets with non-stop service at night. Special terms for large parties. Parcel delivery; Service to all points. Electric transport of Goods and Building Material at cheap rates. Goods from interior should be despatched "Companhia CITY, Desvio Saboo".

TELEGRAPHIC ADDRESS:-"CIDADE"-SANTOS

HEAD OFFICE: - SALISBURY HOUSE, LONDON WALL-LONDON



REPRESENTANTES GERAES DE:-

Cia: Swift do Brasil. Soc. Anon. Rio Grande do Sul.

(Frigoritico)

Cia: Swift do Brasil Soc. Anon. ROSARIO, Rio Grande do Sul.

(Saladero)

XARQUE. SEBO. OLEO OILS. CORNED BEEF, e todos os outros productos de Frigorificos e saladeros. According to this law, there were to be a Senate of 40 members, and a Lower House of 164. "In the event (sic) of any oisagreement arising between these two Houses"—(as who should say: "in the event of an explosion of electricity, due to contact between those two thunderclouds")—the bill ordered the said Houses to "sit and vote together"! By some oversight, apparently, no mention is made of any provision by which, in such case, members must leave their "shillelaghs" in piles, outside the door of Assembly, under the care of Black Rod.

This singular enactment was in due course placed in the Statute Book; becoming at once, for obvious reasons, as much a dead letter as if it had been a law for the better regulation of the automobile traffic (in England, or anywhere else).

Ulster would resist, and said so, organising a formidable army of volunteers. Mr. Asquith said that if resistance was offered it would be met by force. Preparations were made for war with Ulster. British officers resigned in shoals, rather than serve against Ulster, and fire on their own flag! Movements of troops were made in Ulster "of a purely precautionary kind," said the Government, "precautionary" turning out to mean "strategic." This was in March, 1914: the bill passed its second reading on 25th May same year. Mr. Asquith was thus ready to go to war with Ulster, when to his great astonishment, three months afterwards, the long announced invasion of France (der Tag), took place, and he had to go to war with Germany!

In 1914, and after, Ulster did us yeoman service; but the Sinn Fein clique found means to stop enlistment in other districts.

Everybody knows what mad pranks the faction naively calling itself "Sinn Fein" (ourselves alone) played, under German influence, during our life and death struggle with the Central Powers of Europe. Then England, France and Belgium, half armed and unready, met and broke the brunt of the 40 years prepared attack, by their sheer valour, skill, and resolution, in the face of all obstacles, and against the meanest foe that ever polluted the name of "soldier."

"Ourselves alone" may be a good motto in its results to those who act upon it; but it has nothing of altruism, therefore nothing of chivalry, in it. "Justice" and "right" are things apart from it. Tried by the up-to-date standard, however, it seems, so far, to give results satisfactory to those who sympathise with the Sinn Fein clique found means to stop enlistment in other districts. "slogan" for certain would be all-conquering armies and navies of the future.

A telegram published in the "Estado de S. Paulo", dated 23 April, notices a declaration made in the House of Commons by Mr. Gordon Stewart, Solicitor General, to the effect that, according to proofs in the hands of the Government, the Russian Bolchevists were endeavouring to foment and encourage the Fenian movement in Ireland.

Let us hope that the combination of "suaviter in modo"—Home rule—on the one hand, with "fortiter in re"—enforcement of law and order—on the other, may embolden the decent farmers and working men of Ireland to assert themselves by the use of their elective power, and thus bring about an improved state of things in that part of what is, and means to remain, the United Kingdom. As to separation, there is no more likelihood of an

Indigestion, "Despytesta, "Description"

Irish republic in the British Isles than of a Virginia or New York republic in the United States of North America, but all other considerations aside, Irish Republican rule would be Sinn Fein rule, which is unmitigated tyranny.

The so-called "North American Irish Relief Commission's" report, officially denied, though undeserving of even that measure of notice, has simply made its author sridiculous.

Apparently, however, the climax of absurdity was reached in England, if the cables published in S. Paulo, relating to an alleged procession of Anglican bishops to the Houses of Parliament, be indeed founded on fact.

General MacReady (good name) has, it seems, been treating the Sinn Fein back-stabbers, incendiaries, and throwers of infernal machines, caught in the act, with a want of deference which it is said had aroused the indignation of these righteous men. Instead of regarding such malefactors as distinguished pilitical prisoners, his custom is simply to "rope them in," whereever found and hand them over to the Law, which in certain cases on triel and conviction, simply "ropes them out." This state of things could not continue without protest; and the bishops, being Protestants, acted up to their name. Arrayed in the proud full sail of their episcopal canonicals, including buttoned gaiters, bell-crowned hats and wide brims, with "topping lifts" to keep them curly, they are said to have interviewed the Prime Minister in the sense above suggested. It is not stated whether or not they offered him their blessing; but there is little doubt but that they received his. The Right Hon, gentleman's ability, at such moments, to take refuge in the picturesque intricacies of the Cambrian tongue must often excite the envy of his colleagues!

Another telegraphic account said they were dissenting clergymen; but it matters little, as, being such, they would act up to their appellation by "dissenting" from the Government's policy; in the words of the old song, a little altered:

Now some said they were bishops,
But others they said Nay,
They're but a flight of hornéd owls
With their horns blown the wrong way!
Chorus: For a hunting we will goe, etc.

And now that we are about to "ante up and have a fresh deal," let us hope our quondam Irish pal, so long estranged, may resume his old place in the social "deck" as the "Joker."

To tell the truth, people are all "fed up" with the "sorrow-ful" Irishman. It is not his natural part, "Sure, 'tis having a game with us, he is!" He has nothing, and, now, less than nothing, to be sorrowful about.

As the old doctor told Sir George Dashwood's aged aunt (in Charles O'Malley), there's nothing on earth the matter with him but wind and religion!—(priests and agitators).

Hard Office, Christianis, Norway,

men, metals chemicals, dangs, mechinery, etc., etc.,

.Co. (Cables: "Cables D.

IMPRENSA INGLEZA

PRINTING OF EVERY DESCRIPTION COIN LES, MIL .. CO ITEMPE A INCOME CONSULA . In ADMEN

ACCOUNT BOOKS RULED AND PRINTED TO ANY DESIGN.

SPECIALISTS IN LOOSE-LEAF LEDGERS, ETC

original police and bring the spinish file

OUR REPRESENTATIVE WILL CALL ON RECEIPT OF REQUEST.

WILSON, SONS & CO., LIMITED.

AGENTS FOR THE FOLLOWING

Edgar Allen & Co., Ltd. Specialists in Steel.

Crossley Brothers Ltd.
Gas & Oil Engines.

Commercial Cars Ltd.

Motor Lorries & Omnibuses, "COMMER"

W. B. Dick & Co., Ltd.
Lubricating Oils "ILO" Brand.

Major & Co., Ltd.
Solignum. Wood preservative.

Marshall, Sons & Co., Lt P.
Boilers, Waggons etc:

Wm. Mckinnon & Co., Ltd. Sugar & Rice Milling Machinery.

The Saunderson Tractor & Implement Co., Ltd.

Tractors, Ploughs etc:

Massey-Harris Co., Ltd.
Agricultural Machinery.

Hawkins & Tipson Ltd.
Manilla & Steel Ropes & Cords.

CENERAL IMPORTERS of machinery for all purposes. Specialists in Steam, Oil and Cas Engines for Sugar, Rice, and Coffee Milling Machinery. Tractors and all Agricultural Implements. Railway Material. Motor Lorries and all machinery for Workshops, Factories, Mills, etc., etc.

37, AVENIDA RIO BRANCO, 37

RIO DE JANEIRO

Telephones: Norte 1309 & 1310

000

Telegrams: Anglieus-Rio

FONSECA, ALMEIDA & Co.

IMPORTERS OF

GENERAL HARDWARE, PAINTS, VARNISHES, OILS, LUBRICANTS.
MACHINERY.—HEAVY
CHEMICALS. RAILWAY, CONTRACTORS AND MARINE SUPPLIES.

RUA 1º DE MARÇO, 75 & 77 Rua General Camara, 19

Depot: Rua Camerino, 64.

Telephone: Norte 962.

P.O.B. 422 Cables: "Calderon."

TANCREDO PORTO & Co.

CASA BRAZILEIRA.

BANKERS COMMISSION ACENTS. IMPORTERS.

Drafts drawn on all the principal Cities of Europe, North

and South America.

Exporters of Rubber, Nuts, Cocoa and Hides.
MANAOS, BRAZIL.

22-19-8

THE IMPRENSA INCLEZA.

Brazilian Alliance Company, Limited.

Head Office: Christiania, Norway.

Branch of: Alliance Export & Import Co., Ltd., and Union Paper Mills, Christiania, Norway.

Speciality: Import of all kinds of paper and pulps. Export of Brazilian produce, especially Sugar, Coffee, Cocoa, etc. General Importers of. Codfish, all kinds of hardware, steel, iron, metals, chemicals, drugs, machinery, etc., etc.

RIO DE JANEIRO: RUA DOS OURIVES, 25/27.

Cable address: BRALCO. P. O. Box, 960.

Gluten Bread

FOR

Diabetes, Obesity, Gout, Rheumatism, Indigestion, Despepsia, Gastritis, etc.

The Bread That Creates Strength and Energy For Sale at

Crashley & Co., Rua do Ouvidor 58

Caixa Postal 906

EXPORTS FROM THE UNITED STATES TO BRAZIL

SPECIFIED IN THE MONTHLY RETURNS OF THE U.S. DEPARTMENT OF COMMERCE.

	Month	of December		Twelve	Months ending		HALL MARKET
A CHAIRM	Quantity	Value	1920	1919		Inc. or Dec, 1	090 on 1010
EL -124 OF K2 F1	1920	1920	Quantity		Value	St C7 1	20 OH 1313
3371	Sec1881	\$		8	. \$	\$	%
Wheat Flour, lbs	20,554	244,970	623,198	3,384,773		+5,012,199	148.1
Automobiles, unit	602	698,031	6,251	2,580,304		+4,181,078	162.0
Cement, barrels	46,195	158,231	501,413			- 202,599	11.5
Dyes and dyestuffs,	4 A 4 B	98,267	T			- 25.514	
Coal, tons	50,396	526,908	965,019			+7,140,502	2.4
Cotton, bleached, yds	40,706	15,298	1,354,444	626,804		- 37,228	185.9
Ditto, printed, yds	85,070	36,393	2,152,638	849,007			5.9
Ditto, dyed in piece, yds	475,005	131,209	4,419,263	1,657,871		- 3,526	0.4
Ditto, dyed in yarn yds	9,666	2,911	547,736		1,424,050	- 233,821	14.1
Hosiery, doz. pairs		29,767	60,723	302,289		- 95,601	31.6
Window glass, 50 sq. ft		6,041		225,255		+ 81,864	36.3
Tyres		136,891	36,561	468,289		- 206,593	44.1
Locomotives, unit	46	10.00		1,018,055		+ 947,146	93.0
	40	1,593,023	147	1,111,440	APPENDING TO A SHAPE THE RESERVE OF THE PARTY OF THE PART	+3,166,273	284.9
Metal working machinery	- 17.0 F	59,253		616,396		- 161,212	26.2
Sewing machines	- 107× 72 × 30 ×	54,114		742,477	1,110,905	+ 368,428	49.6
Typewriters		87,670		611,260		+ . 90,119	14.7
Pipes and filling, cast, lbs	375,305	35,085	6,058,077	192,054	The second secon	+ 133,743	69.6
Ditto, wrought, lbs.		143,515	13,060,129	1,210,312	1,066,485	- 143,827	11.9
Steel rails, tons	2.211	149,358	50,982	531,149	3,216,284	+2,685,135	505.6
Galv. sheets and plates, lbs	926,903	72,936	8,938,074	625,010	661,521	+ 36,511	5.8
Steel sheets, lbs	2,073,245	117,618	7,899,439	620,784	452,033	- 168,751	27.2
Structural ron and steel, tons	1,213'	99,591	8,933	639,192	724,649	+ 85,457	13.4
Do, tin and terne plates, lbs	5,781,971	530,551	49,410,191	2,723,934	3,968,278	+1,244,944	45.7
Wire, barbed, lbs	7,700,329	463,348	72,211,494	3,251,120	4,086,748	+ 835,628	25.7
Other wire, lbs	6,919,764	421,225	36,927,043	2,074,977	2,069,051	- 5,926	0.3
Lead, lbs	6,600	611	4,936,127	268,315	376,919	+ 108,604	40.5
Leather, goat and kid, sq. ft	51,515	24,435	797,296	682,555	489,692	- 192,863	28.3
Milk, condensed and evap, lbs	280,643	62,351	3,141,886	440,590	545,325	+ 104,735	23.8
Rosin, lgs.	371	4,574	145,088	2,573,164	2,642,436	+ 69,272	2.7
Turpentine, spirits of, gals	17,885	28,938	327,423	315,340	648,817	+ 333,477	105.7
Fuel and gas oil gals	8,175,500	621,065	10,192,615	442,498	884,311	+ 441,813	99.8
Illuminating oil, gals	2,957,710	799,174	18,311,248	6,984,694	4,619,807	-2,364,887	33.9
The state of the s	650,783	389,714	5,855,020	3,151,252	2,650,199	- 501,053	15.9
Lubricating oil, gals	3,725,700	1,205,845	12,950,210	2,652,865	4,513,695	+1,860,830	70.1
Gasoline, gals							
Newsprint, lbs.	109,659	14,842	3,856,361	1,393,940	279,423	—1,114,517	79.9
Other paper, lbs	602,885	114,415	7,571,614	1,473,297	1,198,101	- 275,196	18.7
Parafin, lbs.	64,999	6,805	1,235,120	167,670	126,236	- 41,434	24.7
Photographic goods, lin. ft	518,147	26,595	8,799,893	298,809	3660,071	+ 61,262	20.5
Total specieied		9,211,068	· - U	53,565,848	76,779,720	+23,213,872	43.3
Unspecified	er en e	10,022,205	-	61,130,461	79,960,645	+18,830,184	30.8
Grand Total		19,233,273		114,696,309	156,740,365	+42,044,056	36.7

THE BALANCE OF TRADE-UNITED STATES-BRAZIL.

TABLE B. A. FELLER ONE INTIME DERIVATE			of + or - Annua	2000 CANDON	1919-13	1920	1920-13
10 v 1411 m 16 v 16 1 1913	1914-18	1014 19 10	average	27. 227	%		%
Imports of Brazilian merchandise into	is !	1914-18 19	1913	JU, THE	+ or -		+ or -
	\$590,480,368	\$118,096,074	+17.0	\$233,570,620	+131.4	\$227,587,594	
Total exports U.S. to Brazil \$ 39,901,203 In favour or against exports\$ 61,046,532—	9 1 1 1 1 1	\$ 45,689,378		F-1-4-11-1-1-7			+179.9

Twelve Months' Movement, 1920 on 1919. Of the total exports from the United States to Brazil as specified in the returns of the United States Department of Commerce of \$156,740,365, \$76,779,720 were accounted for by specified articles and \$79,960,645 by unspecified.

Compared with the previous year, exports show an increase in 1920 of \$42,044,056 or 36.7 per cent, of which \$23,213,872 or 43.3 per cent in specified articles and \$18,830,184 or 30.8 per cent in unspecified. Of the total of 38 articles specified by the Department of Commerce, 21 show increase, viz: wheat flour,

\$5,012,199 or 148.1 per cent; automobiles, \$4,181,078 or 162.0 per cent; coal, \$7,140,502 or 185.9 per cent; hosiery, \$81,864 or 36.3 per cent; tyres, \$947,146 or 93.0 per cent; sewing machines, \$368,428 or 49.6 per cent; typewriters, \$90,119 or 14.7 per cent; cast pipes and fillings, \$133,743 or 69.6 per cent; steel rails, \$2,685,135 or 505.6 per cent; galvanised sheets and plates, \$36,511 or 5.8 per cent; structural iron and steel, \$85,457 or 13.4 per cent; tin and terme plates, \$1,244,344 or 45.7 per cent; barbed wire, \$835,628 or 25.7 per cent; lead, \$108,604 or 40.5 per cent; condensed and evaporated milk, \$104,735 or 23.8 per cent;

CHARLES HAHLO & SONS

(ESTABLISHED 1858)

BRADFORD.

ENGLAND.

MACHINE MAKERS & EXPORTERS.

SPECIALISTS IN TEXTILE MACHINERY & ACCESSORIES.

General Representatives in Brazil:

GEO BRYERS & Co.

CAIXA POSTAL 975

Telegraph, Address: "THOGEBRYERS"

TELEPHONE NORTE 1520

RUA 1.º DE MARÇO, 29 — 1.º ANDAR — RIO DE JANEIRO.

DUNLOP. SOLID

ESTABLISHED SINCE 1913 AMSTERDAM Head Office:

Banco Hollandez da America do Sul

BRANCHES

HAMBURG — BARCELONA GENOA — CONSTANTINOPLE

RIO DE JANEIRO - SÃO PAULO - SANTOS - BUENOS AIRES - - VALPARAISO - SANTIAGO DE CHILE.

AUTHORISED CAPITAL:

Florins 50,080.000-83.466 Contos de réis

PAID UP CAPITAL

Florins 30,100.000=56.166 Contos de réis

Founded by

Rotterdamsche Bankvereeniging

Amsterdam - Rotterdam - The Hague

WHOSE REALISED CAPITAL AND RESERVES AMOUNT TO Florins 150,000.000-250,000 Contos de réis

Rio de Janeiro Branch

21, Rua da Candelaria, 21

The Dunlop Pneumatic Tyre Co. (S. A.) Ltd. Telephone Central 775 - Telegrams: DUNLOP-RIO Post Office Box 1242 243, Avenida Rio Branco, 245 Telephone Norte 1028 RIO DE JANEIRO

rosin, \$69,272 or 2.7 per cent; spirits of turpentine \$333,477 or 105.7 per cent; gas and oil fuel, \$441,813 or 99.8 per cent; gasoline, \$1,860,830 or 70.1 per cent; and thotographic goods, \$61,262 or 20.5 per cent.

Those to show shrinkage were: Coment, \$202,599 or 11.5 per cent; dyes and dyestuffs, \$1,033,088 or 2.4 per cent; bleached cotton, \$37,228 or 5.9 per cent; printed cotton, \$3,526 or 0.4 per cent; cotton, dyed in the piece, \$233.821 or 14.1 per cent; ditto, in yarn, \$95,601 or 31.6 per cent; window glass, \$206,593 or 44.1 per cent; metal working machinery, \$161,212 or 26.2 per cent; wrought pipes and fittings, \$143,827 or 11.9 per cent; steel sheets, \$168,751 or 27.2 per cent; wire, ex barbed, \$5,926 or 0.3 per cent; goat and kid leather, \$192,863 or 28.3 per cent; illuminating oil, \$2,364,887 or 33.9 per cent; lubricating oil, \$501,053 or 15.9 per cent; newsprint and paper, \$1,114,517 or 79.9 per cent; other paper, \$275,196 or 18.7 per cent; and parafin, \$41,434 or 24.7 per cent.

The special features of the past year's trade were the large increases in exports to Brazil of wheat, flour, automobiles, coal, loco notives, steel rails, and gasoline.

The great expansion in exports of wheat flour was the natural consequence of restriction of exports from Argentina. Some of this trade might easily be shared by Canada now that direct communications between that and this country are firmly established. The tremendous increase in exports of automobiles was due chiefly to the huge demand for cheap cars for hire and to some extent for private buyers. When, however, American cars became popular in this market, American manufacturers took the opportunity to flood the market with their cars. But when exchange, or rather the dollar, rose over 7\$, importers or representatives found themselves left with a large number of cars which could not be disposed of at anything but prohibitive prices. The result was a serious decline in demand, which forced importers to reship the cars back to the U.S. One company alone, the Studbaker, is said to have betewen 50 and 60 cars hung up this market-unsaleable and can only be reshipped by sacrificing the duties paid.

Previous to the war, the cheap German and French cars outnumbered all other makes. These solidly built cars have done splendid work and a large number of them are still in good condition. During the war imports of European cars almost ceased, firstly owing to the paralysation of the motor car industries due to the war, and secondly to the high price of the cars as compared with American. After the armistice American manufacturers flooded this market with cheap cars, with the result that European competition was reduced to insignificance, and with exception of a few cars "de luxe" very few new British French, German or Italian cars are to be seen in the streets of this city. European manufacturers should not lose sight of this fact, for sooner or later, when prices are more inviting, their cars will be in demand, owing to the preference a certain class give to the more durable and therefore more profitable car, than to the loosely built American mass production article.

The great increase in exports of locomotives and steel rails was only to be expected, as during the war renewal was almost an impossibility. The majority of locomotives in use in this country were and always will be of American manufacture, who build the locomitive most suitable for the neavy gradients so common in the railways of this country. With the exception of a few German locomotives acquired before the war, 95 per cent of those owned by the Central Railway of Brazil are of American manufacture.

The Balance of Trade in 1920 was \$170,847,229 or 45.2 per cent against the United States, exports from that country to Brazil amounting to \$156,740,365 and imports from Brazil to \$227,587,594. Compared with the ante-bellum year of 1913; the balance of trade in 1920 shows an increase of 179.9 per cent against the United States.

REPORTS AND MEETINGS OF COMPANIES

The San Paulo Railway pursues a policy of dividend equalisation, and the 5 per cent new forthcoming as final payment for 1920 makes up the dividend to 10 per cent, tax free, for the seventh year in succession. At 129 cum 5 per cent final dividend San Paulo ordinary yields the equivalent of 11 per cent

less tax, and appears a good foreign railway holding in view of the steadiness with which dividends are maintained, despite the fluctuations in the coffee industry, on which the line so largely depends. This stability is due to the largeness of the reserves, which were chiefly created for dividend equalisation, and are about two-thirds of the ordinary capital. Before the war, however, dividends were as high as 14 per cent. Good traffic increases are at present being recorded in Brazilian currency, but the decline in exchange is converting these into a big decrease in sterling.—"Money Market Review and Investor's Chronicle."

Mappin & Webb. At the twelfth annual general meeting of Mappin & Webb, Ltd., held on 23 March in London, the Chairman said that the balance sheet presented a year ago to the shareholders was the finest ever issued by the company. That now submitted was even better. The directors proposed to pay a dividend of 15 per cent on the Ordinary shares, to write off the balance of the expenses of the new issue of shares, amounting to £20,803, to transfer £20,000 to the general reserve (raising the fund to £50,000), to reduce the goodwill account by £10,000 and to carry forward £38,490. All the establishments of the company -the London houses, Sheffield, Paris, Nice, Monte Carlo, Biarritz, Rome, Lausanne, Buenos Aires, Rio de Janeiro, S. Paulo, Johannesburg and Montreal - had helped to this splendid result. The sales and profits for the year 1920 were the highest ever recorded in the history of the company, the profits being made with the erection of the company's new works at Sheffield, and he hoped that by the end of the summer the building would be completed and the internal equipment of the works undertaken. This factory would give them an output double that of the existing Royal Works. The stok-in-trade now amounted to £714,548, against £682,467 a year ago. All the stocks had been most carefully taken and conservatively valued. Sterling silver, which was a most important commodity in their business, had been subject to a violent fluctuation throughout the year, at one time standing as high as 89d per ounce and finally dropping as low as 38 7-8d per ounce. Any idea the public might have had that the price of silver goods was being maintained at the higher level was erroneous. The company's silver goods could be bought today at prices based on the current price of silver. In his opinion, the present price of the metal was below what it cost to produce at the mines, and he would not be at all surprised if, in the near future, there was a rise in the price of the metal. The present was undoubtedly an advantageous time to buy. There was a balance to the credit of profit and loss account of £114,960, compared with £90,407 a year ago, an increase of £24,553, and the profit for the year was actually £18,788 higher than in 1919. The company's antique silver department had proved a great success. They had as buyers for this department the most skilled experts in London, and they had accumulated a large collection of some of the finest models of the silversmiths' craft of the 17th and 18th centuries. He ought also to mention the enormous growth of what was known as their "contract department." This was the department which dealt with hotels, restaurants, clubs, steamship companies and similar institutions. It had increased every year for years past, and last year the increase over 1919 was about 60 per cent.

Mr. Herbert J. Mappin, in seconding the motion, said that during the past year he had visited the company's branches in the Argentine, Brazil and Canada. At every place he visited the company was exceedingly well spoken of. In Buenos Aires they had a magnificent business, which not only embraced the best of the trade in that city, but extended all over the outlying districts of the Argentine. He found the premises very fine and the stock in excellent condition, and, above all, a most enthusiastic and loyal staff. This was also a feature he found in their two branches in Brazil—at S. Paulo and Rio de Janeiro—a keen enthusiastic staff, headed by several local directors. The capital they had invested in these countries, which was now very large, was well laid out, and was developing year by year as the directors would wish.

Companhia Mechanica e Importadora de São Paulo

IMPORTERS OF: Materials for every class of Construction Work; Railway materials; Locomotives; Rails;

Coal: Iron and Steel: Oils: Cement: Asphalt: Water Pipes; Electric Material: Motor

Boats: Automobiles, etc. etc.

MAKERS OF: Coffee and Agricultural Machinery; Sanitary and Earthenware Materials: Nails:

Screws and Bolts: Cottonseed Oil: Castor Oil: Coconut Oil. etc.

Iron and Bronze Castings.

SAWMILLS

Engineers and Contractors.

SOLE EXPORTERS OF: Chilled and Frozen Meats, and all other products, from the Packing Houses at Barretos and Santos.

WAREHOUSES, FACTORIES AND GARAGE Ruas Monsenhor Andrade e Americo Brasiliense (Braz)

Agua-Branca, - Telephone 10-15.

Codes Used: A. B. C. 5 th Ed., A. I. A. Z., Bentley's Lieber's Western Union and Ribeiro.

BRANCHES:

VENIDA RIO BRANCO, 25 P. O. BOX 1534

SANTOS
RUA S. ANTONIO. 108-110 BROAD STREET HOUSE HEAD OFFICE RUA 15 DE NOVEMBRO, 36 P. O. Box 51--Telephone 244

(Owners: T. H. Skogland & Sön A/S) Head Office at Haugesund, Norway "SKOGLAND" ABT. 5100 TONS D. W. "SOLVEIG SKOGLAND" "TORLAK SKOGLAND" "LAURA SKOGLAND" "MARGIT SKOGLAND" "GROENTOFT" s. s. "WALDEMAR SKOGLAND" s.s. "BUILDING" Offices in Brazil: SKOGLANDS LINIE, Rio de Janeiro; SKOGLANDS LINJE, Pernambuco; SKOGLANDS LINJE, Bahia; SKOGLANDS LINJE, Santos; BESIDES AGENCIES ALL OVER BRAZIL Regular service, Europe, Brazil, River Plate and vice-versa For further particulars about freights, sailing, etc., apply to Cable Address for all Av: Rio Branco, 9 SKOGLANDS LINJE offices: 2º andar Tel. Norte 1676 SKOCLAND

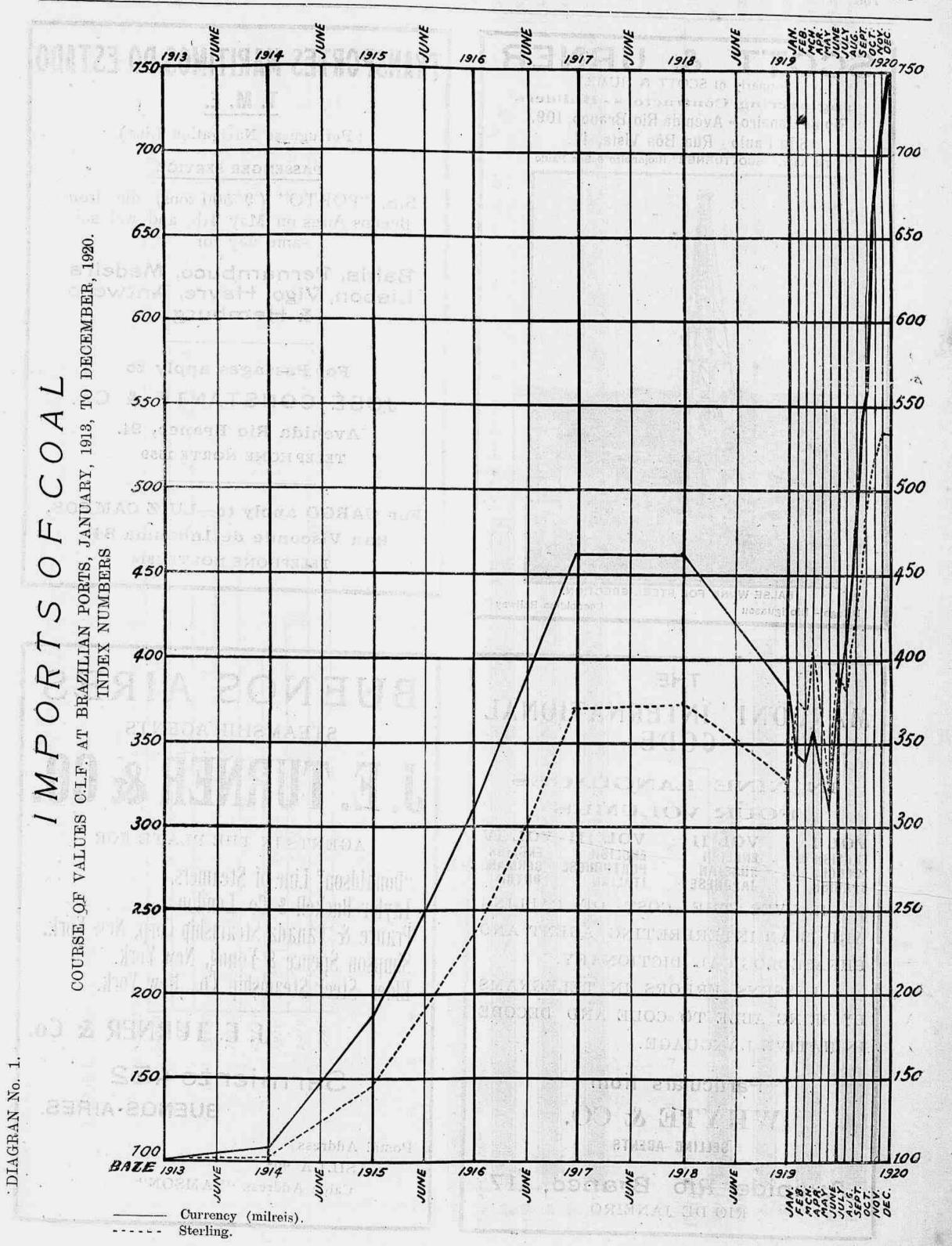


IMPRENSA

All Kinds of Book and Job Printing and Binding. The Only Manufaturers of Loose Leaf Ledgers in Brazil. Catalogues on Application

RUA CAMERINO, 61


Caixa Postal (P. O. Box) 809 — Telephone Norte 1966 RIO DE JANEIRO



& URNER SCOTT

(Formerly of SCOTT & HUME) Engineering Contractors - Builders Rio de Janeiro - Avenida Rio Branco, 109. São Paulo - Rua Bôa Vista, 11.

Tel. Addr.: "SCOTTURNER" Riojaneiro & São Paulo



FALSE WURK FOR STEEL ERECTION.

Bridge - Rio Iguassu

Leopoldina Railway

TRANSPORTES MARITIMOS DO ESTADO

T. M. E.

(Portuguese Navigation Line)

PASSENGER SERVICE

S/S. "PORTO" (9.500 tons) due from Buenos Aires on May 4th, and will sail same day for

Bahia, Pernambuco, Madeira, Lisbon, Vigo, Havre, Antwerp, & Hamburg.

For Passages apply to JOSÉ CONSTANTE & Co.

Avenida Rio Branco, 91.

TELEPHONE NORTE 1659

For CARGO apply to-LUIZ CAMPOS, Rau Visconde de Inhauma 84.

TELEPHONE NORTE 1814

THE INTERNATIONAL MARCONI CODE

IN NINE LANGUAGES FOUR VOLUMES

VOL I ENGLISH FRENCH SPANISH VOL II RUSSIAN JAPONESE VOL III VOL IV GERMAN PORTUGUESE DUTCH ITALIAN

HALVES THE COST OF CABLING AND IS AN INTERPRETING AGENT AND PHRASEOLOGICAL DICTIONARY.

LESSENS ERRORS IN TELEGRAMS BY BEING ABLE TO CODE AND DECODE IN NATIVE LANGUAGE.

> Particulars from WHYTE & CO. SELLING AGENTS

Avenida Rio Branco, 117

RIO DE JANEIRO

BUENOS AIRES

STEAMSHIP AGENTS

J. E. TURNER & CO.

AGENTS IN THE PLATE FOR

"Donaldson" Line of Steamers. Taylor Buckell & Co. London. France & Canada Steamship Corp, New York. Simpson Spence & Young, New York. Blder Steel Steamship Co., New York.

J. E. TURNER & Co.

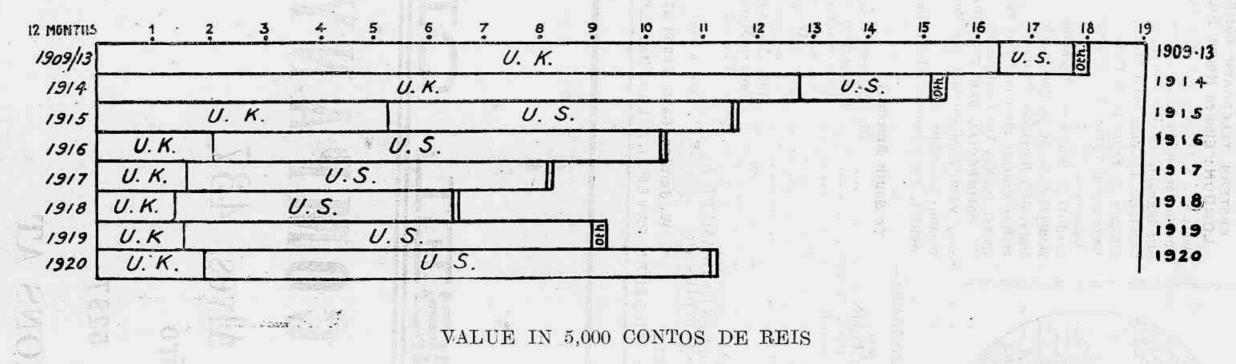
Sarmiento 452 BUENOS AIRES.

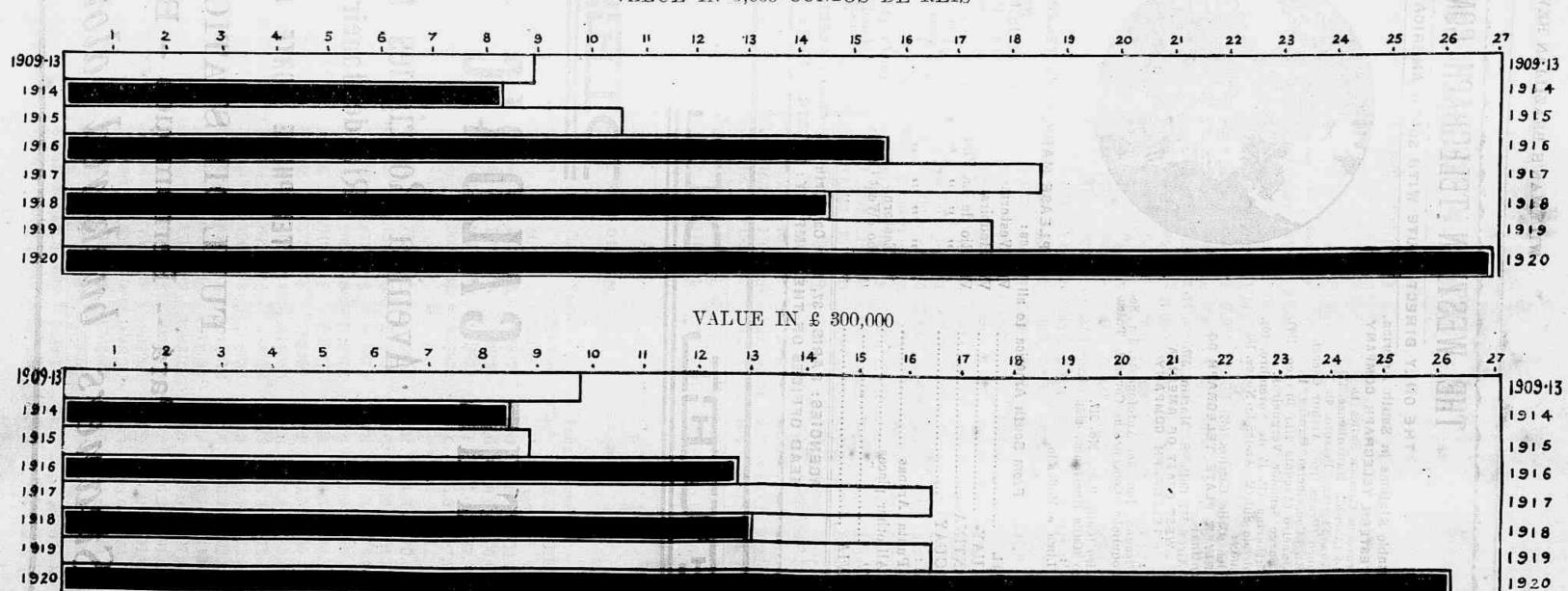
Postal Address CASILLA 905 Cable Address "SAMSON"

IMPORTS OF COAL

IMPORTS, 1909 TO 1920

IN 100,000 TONS.





THE WESTERN TELEGRAPH COMPANY, LIMITED.

THE ONLY DIRECT ROUTE WITH SOUTH AMERICA UNDER ONE MANAGEMENT.

Cable Stations in South America. WESTERN TELECRAPH COMPANY

Pará (Travessa Campos Salles 1). Maranhão (Avenida Maranhense, 17). Ceará (Rua Floriano Peixoto, 4). Pernambuco (Praça Gen. Arthur Oscar). Bahia (Rua Conselheiro Dantas, 1). Rio de Janeiro (Avenida Rio Branco, 117). Santos (Largo Senador Vergueiro) Santa Catharina (P. 15 de Novembro, 10). R. Grande do Sul (R. Andrade Neves, 18) Uruguay:

Montevideo (Calle Cerrito, 449) RIVER PLATE TELECRAPH CO.

Argentina: Buenos Aires 333 Calle S. Martin, 337. WEST COAST OF AMERICA TELECRAPH COMPANY

Callao, Lima e Mollendo.

BRAZIL

CHILI:

Chill: Arica, Pisagua, Iquique, Antofogasta, La Serena, Coquimbo, Concepcion, Coronel, Talca-Valparaiso (Calle Prat. No. 217. Santiago (Calle Huerfanos, 863). Peru':

URUGUAY

ARGENTINA

PARAGUAY

PERU' BOLIVIA

Punta Arenas

All other places.....

......



PLEASE MARK YOUR TELECRAMS:--

Cable Stations in Europe and South America:

EASTERN TELEGRAPH COMPANY

LONDON: Electra House, E.C. Liverpool: K 13, Exchange Buildings. Manchester: 44, Spring Gardens. Birmingham: 128, Colmore Row. Bradford: 4. Commercial Street. Clasgow: 5, Royal Bank Place. Newcastle-on-Tyne: K Exchange Buildings,

Cardiff: 53, Merchant's Exchange, Bute Docks. Madrid: Calle de la Puebla, 14. Marseilles: Hotel des Postes.

Malta: Central Station, St. George's. Rome: 28, Via Venti Settembre.

COMMERCIAL CABLE COMPANY New York: Commercial Cable Building. Boston: 112, State Street. Halifax, Nova Scotia: 201, Hollis Street.

	To South	amer	ica :	
	GREAT BRITAIN		Eastern-Madeira	
ļ	FRANCE-Paris, North	,,	England-Madeira	
Ì	,, —South	"	Malta-Madeira	
Ì	GERMANY	,,	Emden-Vigo-Madeira	
	BELGIUM	,,	Eastern-Madeira	
I	HOLLAND	,,	Emden-Vigo-Madeira	
1	ITALY	,,	Malta-Madeira	
	SPAIN		Eastern-Madeira	
	PORTUGAL		St. Vincent	
1	NORTH and CENTRAL AMERICA			
	and WEST INDIES etc	., .	Commercial	
=				

W. Jardine, Calxa Postal 272. ACENCIES: PARIS: 37, Rue Caumartin. — PORTO ALECRE: HEAD OFFICES OF THE COMPANY: ELECTRA HOUSE, FINSBURY PAVEMENT, LONDON, E.C.

From South America to all Places:

Via Western.

Via Madeira.

11 11 11 11

" Eastern.

Via Rio de La Plata.

" Cabo «West Coast»

Avenida Rodrigues Alves, 437 Rio de Janeiro

> TELEPHONE NORTE 5297

FUEL OIL STATIONS AT Pará -- Pernambuco -- Bahia -- Santos

Steamers bunkered alongside the

IMPORTS OF COAL

TABLE A.

(EMPLOYMENT OF INDEX NUMBERS)

		Cost I	F.O.B	Freight	& Insur	HASTIN'	C.I.F.	. Value	100	1.	ndex N		9
	THE REAL PROPERTY.	area caption	Per ton		Per ton		Per ton	The same of the sa	Per ton			c.i.f.	
	Tons	Contos	Milreis	Contos		Contos	Milreis		£	Coso	Milreis		£.1.1.
Total 5 years 1909-13.	9,027,046	113,009	12\$518	110,067	12\$192	223,076	24\$710	14,766	1,633	100.0	100 0	100.0	100.0
Annual Average	1,805,409	22,602	12\$518	22,013	12\$192	44,615	24\$710	STATE AND ADDRESS OF THE PARTY	46.75	100.0	100.0	A 19 10 10 10 10 10 10 10 10 10 10 10 10 10	210
Monthly Average	150,451	1,884	12\$518	1,834	12\$192	3,718	24\$710		1,633	100.0	100.0	100.0	100.0
Total, 5 years, 1914-18	5,189,188	99,899	19\$251	238,215	45\$906	338,114	- Charles a Charles	17,998	3,468	153.8	376.5	100.0	100.0
Annual average	1,037,838	19,980	19\$251		45\$906	67,623	65\$157	3,600	3.468	153.8		263.7	212.4
Monthly average	86,486	1,665	19\$251		45\$906	5,635	65\$157	300	3.468	153.8	376.5	263.7	212.4
12 months, 1919	927,045	25,085			67\$676	87,824	94\$735	4,999	5.392		376.5	263.7	212.4
Monthly average	77,254	2,090	27\$059	5,228	67\$676	7,318	94\$735	417	5.392	216.2	555.1	383.4	330.2
January 1920	50,966	2,698	52\$937	1,636	32\$100	4,334	85\$037	316	6.20f	216.2	555.1	383.4	330.2
February 1920	72,192	3,152	43\$661	2,939	40\$711	6.091	84\$372	446	6.174	422.9	263.3	344.1	380.0
March 1920	57,940	2,038	35\$174	3,089	53\$314	5,127	88\$488	386	6,662	348.8	333.9	341.4	378.1
3 months 1920		7,888	43\$556	7,664	42\$320	15,552	85\$876	1.148		281.0	437.3	358.1	408.0
Monthly average	60,366	2,629	43\$556	2,554	42\$320	5.184	ALFRED LAND		6.339	347.9	347.1	347.5	388.2
April	75,880	2,442	32\$184	3.847	50\$69 6	6,289	85\$876 82\$880	382	6.339	347.9	347.1	347.5	388.2
May, 1920	157,269	5,291	33\$644	6,795	43\$206		Condition of the contract	454	5.989	257.1	415.8	335.4	366.7
June, 1920		2,511	39\$418	3.394		12,086 5.905	76\$850		5.178	268.8	ii iimagamaa	11.90 / 00 00 00 00	
Six Months, 1920		18,133	37\$937	21,699	1.220		92\$661	The state of the s	6.261	314.9			
Monthly Average		3,022	37\$937	3,617	45\$398	39,832 6,639	83\$335		5,889	303.0			
July, 1920		4,727		5,833		10,560	83\$335 100\$528	19-20-0	5.889	303.3			
August, 1920	94,620	6,192	65\$441	5.028	STATE STATE OF	11.220	118\$580		6.226	THE PERSON NAMED IN COLUMN	455.4	406.8	381.3
September, 1920	126,081	9,869	78\$275	7,500	2000	17,369	137\$760		6.912	522.8		479.9	423.3
9 months, 1920		38,921	48\$426	40,060		78,981	98\$269		7.765	625.3	The second second	557.5	475.5
Monthly average	89,302	4,325	48\$426	4,451	49\$843	8,776	98\$269		6.348 6.348	386.8	408.8	397.7	388.7
October, 1920	117,175	10,170		9,139		19,309	164\$787	994		386.8 693.4	408.8	397.7	388.7
November	92,931	8,441	The same of the sa	7,92	85\$235	16,362	176\$066		8.483 8.834	Transition with the	639.7	666.9	519.5
December	106,752		102\$012	8,861	83\$005	19,751	185\$017		8,843	814.9	699.1 680.8	712.5	541.0
70 17 7000	1,120,575	PWI N		-54		623	Let the second second					748.7	541.5
Commence Management of the Commence of the Com	The state of the state of	68.422			58\$881	134,403	119\$941	7,861	7,015	487.8	482.9	485.4	429.6
Monthly average	93,381	The state of the s	61\$060	0,498	58\$881	11,200	119\$941	655	7,015	487.8	482.9	485.4	429.6

VALUE OF IMPORTS OF COAL PER ORIGIN.

CONTRACTOR MADE TO STREET HAVE BEEN A		Cost	F.O.B.	Freight &	Insurance	C.I.F. Va	lue	Index	Numb	ers	
United States.	1 2	AVI 12	Per ton		Per ton	an ii ii ii ii c	Per ton	Cost	F.&I.	C.I.F.	
	Tons	Milreis	Milreis	Milreis	Milreis	Milreis	Milreis		Milreis	11. 6	
12 months 1918	480,382	The state of the s	25\$226	40.302:000\$	83\$895	52.420:000\$	109\$121	100:0	100.0	100.0	
Monthly Average	40,032	1.009:833\$	25\$226	3.358:500\$	83\$895	4.368:333\$	109\$121	100.0	100.0	100.0	SHITTERS
	744,297	17.295:911\$	23\$238	54.106:171\$	72\$694	71.402:082\$	95\$932	92.1	86.6	87.9	NEW YEAR
Monthly average	62,025	1.441:326\$	23\$238	4.508:847\$	72\$694	5.950:173\$	95\$932	92.1	86.6	87.9	
January 1920			_					79—H	. <u>II</u> I	_	
February 1920	35,815	905:716\$	25\$289	1.846:936\$	51\$569	2.752:652\$	76\$858	100.2	61.5	70.4	
March 1920	46,377	1.340:611\$	28\$907	2.783:929\$	60\$028	4.124:540\$	88\$935	114.6	71.6	81.5	8
3 months 1920	82,192	2.246:327\$	27\$330	4.630:865\$	56\$342	6.877:192\$	83\$672	108.3	67.2	76.7	
Monthly average	27,397	748:776\$	27\$330	1.543:622\$	56\$242	2.292:397\$	83\$672	108.3	67.2	76.7	
April, 1920	62,403	1.565:352\$	25\$085	3.480:979\$	55\$782	5.946:331\$	80\$867	99.4	66.5	74.1	
May, 1920	122,022	2.773:254\$	22\$727	5.800:070\$	47\$533	8.573:324\$	70\$260	90.1	56.7	64.4	
June, 1920	45,076	1.462:410\$	32\$443	2.643:323\$	58\$642	4.105:7338	918085	128.6	69.9	83.5	
	311,693	8.047:343\$	25\$818	16.555:237\$	53\$114	24.602:580\$	78\$932	102.3	63.3	72.3	MAG.
Monthly average	51,949	1.341:224\$	25\$818	2.759:206\$	53\$144	4.100:430\$	78\$932	102.3	63.3	72.3	
July, 1920	97,173	4.412:926\$	45\$413	5.441:548\$	55\$999	9.854:474\$	1018412	180.0	66.7	92.9	
	82,981	5.426:620\$	65\$396	4.641:700\$	55\$937	10.068:320\$	121\$333	259.2	66.7	111.2	
Sept., 1920 1		9.149:554\$	77\$869	7.201:955\$	61 \$293	16.351:509\$	139\$162	308.7	73.0	127.5	
9 months, 1920	609,347	27.036:443\$	44\$369	33.840:440\$	55\$536	60.876:883\$	99\$905	175.9	66.2	91.6	
	67,705	3.004:049\$	44\$369	3.760:049\$	55\$536	6.764:098\$	998905	175.9	66.2	91.6	
October, 1920 1	17,175	10.170:181\$	86\$795	9.138:715\$	77\$992	19.308:896\$	164\$787	344.1	93.0	151.0	
	92,931	8.441:345\$	90\$831	7.920:607\$	85\$235	16.361:952\$	1768065	360.1	101.6	161.3	
December, 1920	95,295	10.261:911\$]	107\$686	8.118:420\$	85\$192	18.380:331\$	192\$878	426.9	101.5	176.8	
12 months, 1920 9		55.909:880\$	61\$121	59.018:182\$	64\$518	114.928:062\$	125\$639	242.3	76.9	115.1	117
Monthly average	76,229	4.659:157\$	61\$121	4.918:182\$	64\$518	9.577:339\$	125\$639	242.3	76.9	115.1	VI-

ATLAS

ASSURANCE COMPANY, L. TD

Established in the year 1808 Accumulated Funds-over seven million Sterling.

ALL FIRE RISKS ACCEPTED

Agents in Rio de Janeiro: HARDMAN & CO., Avenida Rio Branco, 39, 1.º TELEPHONE: NORTE 399

THE GOUROCK ROPEWORK EXPORT CO., LTD. RUA PRIMEIRO DE MARÇO, 119

(FACTORIES AT PORT GLASGOW, G REENOCK, LANARK Established 1736

SOLE SPINNERS, WEAVERS, MAKERS & PATENTEES OF

CELEBRATED WATERPROOF & ROTPROOF.

COTTON & FLAX

CANVAS

for Tents of all descriptions, Tarpaulins Hatch Covers, Waggon Covers, Cart Covers.

ROPES, TWINES, CORDS, STEEL WIRE ROPES
COTTON NETS AND TRAWL NETS ALL AI QUALITY

NIPPON YUSEN KAISHA

JAPAN MAIL STEAMSHIP Co.

Regular Service of High Class Steamers between ports of BRAZIL, ARCENTINA, SOUTH AFRICA,

KANAGAWA MARU MID MAY.

For Cargo apply to:

Mr. CUMMING YOUNG, Rua Candelaria 44.

For further particulars apply to the Agents:

LAMPORT AND HOLT, LTD.,

RUA DA SAUDE 29

RIO DE JANEIRO.

Cia. Souza Cruz No.



THE BEST CIGARETTE

VALILK

143, Rua da Quitanda, 143

RIO DE JANEIRO

Rua 16 de Novembro, 3 | Rua 7 de Setembro, 49, Sobr. SÃO PAULO PORTO ALEGRE

London

JACOB WALTER & CO. Billiter Sq. Buildings.

COMMISSION & SHIPPING AGENTS, FIRE & MARINE INSURANCE AGENTS, NATIONAL PRODUCE MERCHANTS, ELECTRICAL, HYDRAULIC & CENERAL ENGINEERS.

WHARTON, PEDROZA & Co.

NATAL

Estado do Rio Grande do Norte - Brazil COTTON MERCHANTS

IMPORTERS & EXPORTERS

AGENTS: - New York & Cuba Mail Steamship Co.

WARD LINE

COTTON COMPRESS & WAREHOUSES NATAL

Cables "WHARTON", NATAL

Codes: - Ribeiro - A. B. C. 5th - Leiberss' - Bentley's.

TABLE C.	N. Principal Spring		Simperpoles				ti .		
Tons United Kingdom	Milreis	_ Milreis	Milreis	Milreis	Milreis	Milreis	767	Milreis	72)
12 months 1918 152,26	7 4.488:000\$	29\$474	15.476:000\$	101#697	10.001.000	101011		unité Utali	
Monthly Average 12,689	Transaction of the Control of the Co	29\$474	1.289:667\$	101\$637	19.964:000\$	131\$111	100.0	100.0	100.0
12 months, 1919 171,851	•	42\$246		101\$637	1.663:667\$	131\$111	100.0	100.0	100.0
Monthly averege 14,32		42\$246	8.100:688\$	47,8191	15.369:8718	89\$437	143.3	46.4	68.2
January 1920 50,968		52\$936	675:807\$	47\$191	1.280:822\$	89\$437	143.3	46.4	68.2
200344		75.	1.635:779\$	32\$097	4.333:569\$	85\$033	179.6	31.6	64.8
		61\$757	1.091:547\$	30\$023	3.336:861\$	91\$780	209.5	29.7	70.0
그들이 가는 사람들이 가장 하는 것이 없었다.		60\$319	304:796\$	26\$362	1.002:211\$	86\$681	204.6	25.9	66.1
	- (77	57\$043	3.032:122\$	30\$664	8.672:641\$	87\$707	193.5	30.2	66.9
Monthly average U.K. 32,963				30\$664	2.890:880\$	87\$707	193.5	30.2	66.9
April 13,456	Marie Marie Control of the Valley	65\$044	365:770\$	27\$185	1.240:939\$	92\$229	220.7	26.7	70.3
May, 1920 28,549			874:549\$	30\$633	2.795:037\$	97\$903	228.2	30.1	74.7
June, 1920 18,647	1.048:403\$	56\$224	750:790\$	40\$263	1.799:193\$	96\$487	190.7	39.6	73.6
6 months, 1920 159.533		59\$452	5.023:231\$	31\$487	14.507:810\$	90\$939	201.7	31.0	69.4
Monthly average 26,589	1.580:763\$	59\$452	837:205\$	31\$487	2.417:968\$	90\$939	201.7	31.0	69.4
July, 1920 —			•	तिर्वाचित्र ।	THE SET WEST	A 1 50	27-	126_ N	
August, 1920 11,555	756:487\$	65\$468	384:804\$	33\$301	1.141:291\$	98\$770	222.1	32.8	75.3
Sept., 1920 8,070	597 :658\$	74\$059	271:199\$	33\$606	868:857\$	107\$665	251.2	33.1	82.1
9 months, 1920 179,158		60\$498	5.679:234\$	31\$700	16.517:958\$	92\$198	205.2	31.2	70.3
Monthly average 19.906	1.204:303\$	60\$498	631:026\$	31\$700	1.835:329\$	92\$198	205.2	31.2	70.3
October, 1920	Nil	equipment.		100000000000000000000000000000000000000	THE WALL SECURITION	64-2-11,2-201-11			190
November	N N	il.		Unit.	WIND IN COME	Printer live			
December 11,457	627:669\$	54\$785	742:535\$	64\$810	1.370:204\$	119\$595	185.9	63.8	91.2
12 months, 1920 190,615		60\$155	6.421:769\$	33\$689	17.888:162\$	93\$844	204.1	33.1	71.6
Monthly average 15,885	955:533\$	60\$155	535:147\$	33\$689	1.490:680\$	93\$844	204.1	33.1	71.6
RECAPITULATION:	V- 55 W			11/1/20		TWO TOTAL NO	elwin in		10 m
12 months, U. States 914,748	55.909:880\$	61\$121	59.018:182\$	64\$518	114.928:062\$	125\$639	. 940 9	70.0	1151
Ditto, U. Kingdom 190,615	11.466:393\$	60\$155	6.421:769\$	33\$689	17.888:1628	93\$844	242.3	76.9	115.1
Ditto, Sundry 15,212	1.045:789\$	68\$682	541:2758	35\$582	1.587:0648	104\$264	204.1	33.1	71.6
Total, 12 mos, 1920 1,120,575		61\$060	65.981:226\$	58 \$ 881	134.403:288\$	110\$941	79.7 487.8	210.0 482.9	101.1
TATIES GOUNDARY STREET	17.74	9	ээлэг таалар	эсфост	-01.100.200φ	1100041	407.0	402.9	485.4

Table A. Compared with last year, imports of coal of all origins show increase of 193,530 tons or 20.9 per cent, of which 170,451 tons or 22.8 per cent from the United States, 18,764 tons or 10.9 per cent from the United Kingdom, and 4,315 tons or 39.6 per cent from other countries, including re-exports of British and American coal.

形型 基 M S F G F G M 基础

December Movement. Owing to the miners' strike during the closing months of the past year, exports of coal from the United Kingdom to Brazil during October and November ceased altogether. In December, however, shipments were resumed, but since then another strike has broken out, which still prevails, and, under the circumstances, it is impossible to forecast the future of the British coal trade with this country, which is now almost entirely in the hands of Americans.

Compared with the previous month, imports of coal of all origins in December show increase of 13,821 tons or 14.1 per cent, of which 2,364 tons or 2.5 per cent from the United States and 11,457 tons (nil in November) from the United Kingdom. There were no imports from other countries in December.

Cost (f.o.b.) went up in December in the aggregate by 11\$181 per ton or 12.3 per cent, as compared with November.

Freight and Insurance Charges, on the contrary, went down, by 2\$230 per ton or 2.6 per cent, and so the increase in c.i.f. value was 8\$951 per ton or 5 per cent.

As shown in table A, the index number 747.7 for cost, insurance and freight, i.e., delivered aboard in this country, was the highest on record in currency, but owing to differences of exchange the corresponding sterling index number, 541.5, although likewise the highest recorded, was almost the same as for November, which averaged 541.0

Tables B and C. Discrimination of cost of British and American coal in December 1920:—

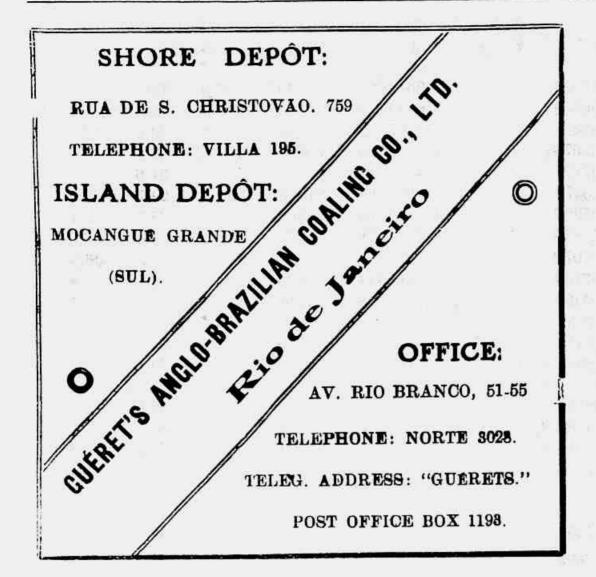
. 1 0101	TO QUEEN TRAFF	Cost per ton.	Freight&Insur. per ton.	C.I.F. per ton.
	Kingdom	548785	64\$810	119\$595
United S	tates	107\$686 .	85\$192	192\$878
Favour o	or against U.K.	+528901	+20\$382	+73\$283
Ditto, %	THE RELEASE OF THE PARTY OF THE	49.0	23.5	37.7

In spite of the coal miners strike, official control and restriction of exports, f.o.b. cost of British coal in December was 52\$901 or 49.0 per cent lower than American, and freight and insurance 20\$382 per ton or 23.5 per cent. In consequence, the cost of delivery of British coal c.i.f. Brazil was 73\$238 per ton or 37.7 per cent lower than American.

The enormous difference in favour of British coal was not so much due to low prices at port of shipment as to the high value of the dollar locally, which has appreciated 25 per cent above its real exchange value.

Twelve Months' Movement. For the five years prior to the war, imports of coal averaged 1,805,409 tons per annum, of which 1,631,530 tons or 90.3 per cent were accounted for by Great Britain, as against only 171,851 tons or 18.5 per cent in 1919, and 190,615 tons or 16.9 per cent in 1920; 155,759 or only 8.6 per cent by the United States, as against 744,297 tons or 80.3 per cent in 1919 and 914,748 tons or 81.7 per cent in 1920; and 18,119 tons or 1.1 per cent by other countries, as against 10,897 tons or 1.2 per cent in 1919 and 15,212 tons or 1.4 per cent in 1929.

In spite, however, of some revival of imports, they amounted in the aggregate in 1920 to only 1,120,575 tons, as against 927,045 tons in 1919 and the average of 1,805,409 tons for the 5 years prior to the war, a falling off in 1920 of 684,834 tons or 37.8 per cent, formerly supplied by Great Britain that the United States failed to make good.



Rio de Janeiro Lighterage Company, Limited.

Rua Visconde de Itaborahy, n.º 75

CAIXA POSTAL N. 1164

Tel. "LIGHTERAGE" - Rio. Codes -- LIBERS, A I, & ABC

STEVEDORES, LIGHTERMEN AND TUG OWNERS

EXECUTE ALL KINDS OF MARITIME WORK, INCLUDING SALVAGE,
HAVING SPECIAL PUMPS AND OTHER APPLIANCES FOR THIS END.

OWNERS OF OVER 20.000 TONS OF LICHTERS.
INVITE CORRESPONDENCE.

HIME & Co.

52, Rua Theophilo Ottoni. 52

TELEPHONE 398

Deposites: RUA DA SAUDE 76, e THEOPHILO OTTONI 47

Importadores de Ferro, Ferragens, Tintas, Oleos, e artigos concernentes.

Fabricantes de canos de chumbo, de pontas de Paris, ferraduras, ferros de engommar, fogões, fogareiros, panellas, balanças, louças de ferro, estanhado e esmaltado, chapas para

foges, moendas, pesos de ferro e de latão, caixas d'agua, etc.

COALHO "MINERVA"

Depositarios da acredita enxada "PARASOL."

RIO DE JANEIRO

P. S. NICOLSON & CO.

London, New York, Rio de Janeiro,
Santos, Bello Horizonte and
São Paulo.

Agents in all parts of Brazil

IMPORTERS & EXPORTERS.
Shipping Agents

Fire & Marine Insurance Agents.

Representatives.

Moline Plow Co. Agricultural Machinery.

H. W. Johns-Manville Co., Abestos Products, etc. etc.

COMPAÑIA NAVIERA SOTA Y AZNAR

BILBAO (SPAIN)

REGULAR SERVICE OF FAST STEAMERS FROM HAMBURG, ANTWERP AND BILBAO TO BRAZIL AND RIVER PLATE AND VICE VERSA.

AGENTS: HOULDER BROTHERS & CO. LTD. Rua da Quitanda 149. -- Rio de Janeiro

P. O. Box 1383.

Telegraphic Address "HOULDERS"

Pascual Gomes & Cia. - SANTOS

Wilson Sons & Co. Ltd. - BAHIA

Wilsons Sons & Co. Ltd. - PERNAMBUCO

Tables B. and C. Discrimination of cost, etc., of British and American coal, for 12 months, Jan.-Dec, 1920:—

United Kingdom United States		Fght&insur per ton. 33\$689 64\$518	C.I.F. per ton. 93\$844 125\$639
In favour of U.K.	0\$966	30\$829	31\$795
	-1.6	47.8	25.4

For the 12 months of 1920, cost in U.K. averaged 966 reis per ton or 1.6 per cent lower than in the United States, due almost entirely to higher dollar exchange, and freight and insurance 30\$829 per ton or 47.8 per ton. In consequence, the cost of delivery of British coal in 1920 was on an average 31\$795 per ton or 25.4 per cent lower than American.

Increase in c.i.f. value in 1920 compared with normal, i.e., the annual average for 1909-13, was as follows:—

	(Fross difference	%	Per ton	%
Currency	Rs.	89.788:000\$	201.2	95\$231	385.4
Sterling		£4,908,000	166.2	£5.382	329.5

The cost of coal c.i.f. in currency is now 385.4 per cent over normal, and in sterling 329.5 per cent, the difference being due to alterations in exchange.

In the five years 1909-13, when Brazilian exchanges were pegged by the Conversion Act, the rate averaged 15 61-64d, and since they were as follows:—1914, 11 21-32d; 1915, 12 29-64d; 1916, 11 15-16d; 1917, 12 45-64d; 1918, 12 57-64; 1919, 14 25-64d; and 1920, 14 39-64d.

Diagrams A and B show at a glance the oscillations in the value of coal delivered c.i.f. in Barzil, the variations in quantity

and c.i.f. value in both currency and sterling for each year since 1913.

MONEY

01	fficia	I E	cohange Que		mara Syndi	al and V	ales:-
2 1 220	Name of the last	11111	90 days	Sight	Sovereigns	Dollars	Vales
April	25		8 27-64	8 11-32	35\$000	7\$396	4\$000
April			8 1-4	8 11-64		78641	48000
April	27	14	8 9-32	8 13-64		7\$532	48000
April	28		8 17-64	8 3-16	11W 1791-8	7\$537	48000
April	29	15.53	8 17-64	8 3-16	Ta <u>stri</u> le Kilo	78546	48000
April	30	1	8 3-16	8 7-64	n i <u>Meant</u> by	7\$608	4\$000
Avera	ge	1,0	8 9-32	8 13-64	358000	78542	48000
Equiva	alen	ե	8.278646	8.200621	35\$000	7\$542	4\$000

Monday, 25 April. The Bank of Brazil opened at 89-16d for market takers and 8½d for others. Foreign banks quoted 8½d, with money for prompt bills at 8 9-16d. The market opened weak and was further upset by the news of the Banque Française pour le Brésil having suspended payment. At the close foreign banks would not draw better than 8 1-4d, but the Bank of Brazil was drawing at 8 7-16d for the market. The New York-London rate came \$3.95 and Paris-London 53.70 to the £.

Tuesday, 26 April. The Bank of Brazil posted 8 3-8d at the opening and maintained the rate for market takers throughout the day. Other banks quoted 8 3-16d, with money for prompt bills at 8 1-4d. The market opened weak and banks receded to 8 1-8d and business was done at 8 5-32d for prompt bills. The closing was steadier. The New York-London rate came \$3.94\frac{3}{4} and Paris-London 52.70 to the £.

APPROXIMATE VALUE OF THIRTEEN LEADING EXPORTS, RIO AND SANTOS, IN $\pounds 1,020$.

	3 4.				10		1.0000	790 95	84 Fx D = 1 9	BOMBE .	A	v. per
No. of days.	Coffee	Mang'ese	Meat	Sugar	Beans	Cotton	Rice	Hides	Lard	Sundry*	Total	diem
31 January, 1920	5,209	31	883	271	209	627	299	26	48	8	7,611	246
29 February	5,101	22	220	16	169	614	211	119	18	42	6,532	225
31 March	7,290	96	34	1_1 1/// #	77	482	471	299	35	75	8,859	286
30 April	5,326	118	396) II - .	9	317	336	157		113	6,772	226
31 May	4,130	286	120	ossy me . I	15	453	519	60	13	* 52	5,648	182
30 June	3,800	153	364	-	9	107	550	47	10	22	5,056	168
1st 6 months 1920	30,856	706	2,017	287	482	2,600	2,386	708	124	312	40,478	223
Monthly average	5,143	118	336	48	80	433	398	118	21	52	6,747	223
Weekly average	1,186	27	78	11	18	100	92	27	5	12	1,556	223
31 July	3,211	235	173		10	76	477	61	tous ano	2011 000	4,254	137
31 August	3,717	258	177	87	1	110	274	58	15	nos duri cal	4,697	152
30 September	4,312	102	94	217	2	105	287	111	24	2	5,256	175
31 October	3,210	215	312	339	30	41	321	77	102	10	4,657	150
§30 November	3,103	317	56	119	30	47	106	91	114	12	3,995	133
No. and the second seco	§2,628	138	28	155	1	25	2	10	53	15	3,055	99
2nd 6 months, 1920 .	20,181	1,265	840	917	74	404	1,467	408	308	50	25,914	141
Total, 12 months, 1920	51,037	1,971	2,857	1,204	556	3,004	3,853	1,116	432	362	66,392	182
Monthly average	and the second	164	238	100	46	250	321	93	37	010.30	5,532	182
Weekly average	982	37	55	23	11	58	74	22	8	701 7	1,277	182
Total 12 months, 1919	67,880	939	3,138	1,299	1,197	1,924	525	1,501	2,193	778	81,374	223
Monthly average, 1919		78	262	108	100	160	44	125	183	65	6,781	223
Weekly average, 1919	1,305	18	60	25	23	37	10	29	42	15	1,565	223
Monthly average, 1918	1,503	171	269	81	137	100 m	237	1,350	1,000	1,131	29,641	81
Total, 12 months, 1918		2,046	3,230	967	1,641	7	20	112	83	94	2,470	81
Weekly average 1918.	347	39	62	19	32	- 1 1 - 1 1 1 1 1 1 1 1 1 1 1 1 1 1 1 1	5	26	19	21	570	81
1921.					***	15 Wat 181		n mari es	AT THE RESERVE		Sille 4	100000
31 January	2,496	230	117	8		9	100717	balleo 75	T 72 79		3,031	200 0 50
28 February	2,745	111	359	11	2	3	Harmy 10	30	29		11,125,0920 (20,194)	FEE 1892 FEE
1 to 31 March	2,664	134	377	1 198	-	14	ī	26	8	6	3,334 2,231	119 104
Week ended 6 April .	342	36	194	10	vi	Segmonth.	a - Hugh	42	TO	lide <u>de</u> stop (634	91
Week ended 13 April.	227	37		- mai - 1	D(S)	Harris Wilder	whit Land.	ला-का <u>म्य</u>	3	of all	970	39
Week ended 20 April.	636	37	133	2		4	THE PERSON	ann arle s a	9	ALL TO SERVICE STATES	819	117
Week ended 27 April.	703	FOR SELECT V.	51	6	anii	indianaji b	3	5	10.00	naist la g	774	0. 1990/25010/89
1 to 27 April	1,808	110	378	18		4	3	52	199 115	7,11/1 1/1 9 2,11/1	2,397	
Subject to alteration.			4.834(P.77)	H		Sundry co	omprise (Cocoa Tol	acco Cot	tonseed and	Mandage	Mani

Wednesday, 27 April. The Bank of Brazil posted 8 3-8d for small amounts, 8 5-16d freely for market takers and 8 3-16d for banks and speculators. Other banks quoted 8 1-8 to 8 3-16d, with money for prompt bills at 8 1-4d and 8 3-8d for 30 days delivery. The tone of the market was firm and banks showed more disposition to draw. There was, however, very little business doing and the market closed practically unaltered. The New York-London rate came \$3.95 and Paris-London 52.60 to the £.

Thursday, 28 April. The Bank of Brazil drew freely for market takers at 8 3-8d and quoted for others 8 7-32d. Foreign banks quoted 8 3-16d, with money for prompt bills at 8 5-16d and 8 3-8d for 30 days delivery. The market was firm during the forenoon and banks generally drew at 8 1-4d., but during the later hours of the day the market was slightly easier although rates remained unaltered. The New York-London rate came \$3.94% and Paris-London 52.10 to the £.

Friday, 29 April. The Bank of Brazil posted 8 3-8d for market takers and offered to draw at 8 1-4d. Other banks quoted 8 1-4d. The market was undecided during the forenoon, but weakened later on a demand for end of month liquidations, foreign banks lowering their rates to 8 3-16d for market takers. The closing was weak. The New York-London rate came \$3.95\%2 and Paris-London 51.50 to the £.

Staurday, 30 April. The Bank of Brazil quoted 8 1-4d for market takers and 8 5-16d for others. Foreign banks quoted 8 1-8d, with money for prompt bills at 8 3-16d and 8 1-4d for 30 days delivery. The market was again weak and foreign banks reduced their rates to 8 1-16d. The closing, however, was slighly steadier. The New York-London rate came \$3.95 7-8 and Paris-London 51.05 to the c.

Clos	sing	rates	:	Bk	. Bra			neiro, banks	4th May, Dols	1921. N.YLon.
1905/65	A1112.1485				Pen	ce	Per	ice		Dols.
April	23,	1921		8	5-8	81/2	to 8	9-16	7\$314	3.92.750
April	30,	i1921		8	1-4	8 1-16	to 8	1-8	7\$540	3.95.875
Rise	or	Fall		, -	_3-8	—7-1 6	3 to -	_7-16	+0\$230	+0.03.125

The market was again very quiet, with no business doing and bare of bills. The suspension of payments by the Banque Française pour le Bresil on Monday, 25 April, had the effect of upsetting the market for three days. There were small runs on two or three banks during the earlier part of the week, but depositors soon regained confidence and the market became less panicky. Rates, however, were unaltered during the four days, Tuesday to Friday, but the demand for end of month liquidation weakened the market and rates fell, closing on Saturday weak, with decline of 3-8d to 7-16d in drawing rates on previous Saturday's close. Dollars followed the course of sterling exchange, and advanced 230 reis.

Monday and Tuesday, 2nd and 3rd, being holidays for banks, no business, naturally, was done. To-day, Wednesday, 4th inst, the market again weakened. The Bank of Brazil was a large taker and about £700.000 are reported as naving been bought on account of certain companies whose remittances were long in arrears. Two oil companies together accounted for the greater part of the exchange taken.

Prospects are blacker than ever, and everything points to weaker exchange. Business in coffee and other produce is paralysed and bills, therefore, are conspicuous by their almost total absence. The Bank of Brazil's attempt to prop exchange was only temporary, for with so many adverse factors to fight against, it was impotent to maintain rates. So long as it could sell exschange to other banks, Dr. Custodio Coelho could work the oracle, but banks were soon satisfied, with the result as stated above.

The Federal loan is still shrouded in the depths of mystery. Possibly the meaning or the delay or failure is lack of substantial guarantees. The silence maintained on the matter gives credence to a breakdown in the machinery somewhere. Internal troubles in the United Kingdom may have caused delay, and the failure of the Banque Française pour le Eresil certainly did not belp matters.

That the loan is a pressing necessity to save exchange is now generally admitted, but we are now in the lean period—May and June—when business in Brazil is at the lowest ebb of the year. A loan could not materially improve matters—or rather the amount suggested is not large enough to do so—but it might peg exchange around its present level until the new coffee crop brings forth the necessary bills to initiate a rise. When the loan becomes a "fait accompli", sentiment might prove a factor, as faith from the time of Nebucadnezza has done some very funny things—and raising exchange has been included in the list.

Will consuming markets continue on their present hand to mouth policy? It is nothing but an attempt to upset valorisation. The answer is how long will it take to consume stocks in those markets. At present legitimate buyers are as rare as the truth in Germany—and thanks to valorisation for that!

The present delicate political situation in Europe has caused a pause in most markets and should it be further aggravated by refusal of Germany to meet Allied demands, we may well make up our minds that the European loan pump will be dry for some time. The coin Uncle Sam has too much of might be forthcoming if the terms are such as to make default almost impossible, but U.S. bankers for some reason or other do not seem too well disposed to lend money to Brazil, though why Chile should get a score of millions when the cases are almost equal is a matter we are not competent to judge.

At last the ex-German shipping question has been settled, England assenting to the agreement already reached between France and Brazil. This may prove a means of obtaining money by payment of the ships France desires to keep.

Banque Française pour le Bresil. According to the "Journal Industrielle," the liabilities of this bank amount to 30,000,000 francs, of which the French Government stand to lose 4,000,000.

	WCDD, IV.
Gold Reserves (Guarante of Currency Fu the Caixa de Amortisação and Nation 30th April, 1921:— Caixa de Amortisação: 563 bars consisting of 12,989,715.5 grammes fine gold 14.431:000\$4	al Treasury one
Gold coin 50.271:435\$9	02 64.702:436\$393
Received during the month of April:	Marilla II.
13 bars of 297,083 grs. fine gold 359:792\$6	01
Gold coin	The second of th
	65.750:815\$796
Treasury:	AT THE REAL PROPERTY.
Gold coin 117:372\$1	70
Convertible gold notes 127:589\$2	240 244:961\$410
Received during the month of April: 13 bars of 297,083 grs. fine gold 359:792\$6	601
Received during the month of April:	— 801 \$177
Received during the month of April: 13 bars of 297,083 grs. fine gold 359:792\$6 Gold coin	
Received during the month of April: 13 bars of 297,083 grs. fine gold 359:792\$6 Gold coin	
Received during the month of April: 13 bars of 297,083 grs. fine gold 359:792\$6 Gold coin	001 \$177 080 1.304:831\$758
Received during the month of April: 13 bars of 297,083 grs. fine gold 359:792\$6 Gold coin	001 \$177 080 1.304:831\$758
Received during the month of April: 13 bars of 297,083 grs. fine gold 359:792\$6 Gold coin	001 \$177 080
Received during the month of April: 13 bars of 297,083 grs. fine gold 359:792\$6 Gold coin	501 \$177 980
Received during the month of April: 13 bars of 297,083 grs. fine gold 359:792\$6 Gold coin	301 \$177 980 1.304:831\$758 1.549:793\$168 103 198 1.048:827\$601 500:965\$567
Received during the month of April: 13 bars of 297,083 grs. fine gold 359:792\$6 Gold coin 944:310 Convertible gold notes 728\$6 Remitted to C. de Amortisação. 1.048:379\$4 Difference in type of gold bar 448\$1 Recapitulation:— Caixa de Amortisação: Caixa de Amortisação 14.790:793\$6 Gold coin 50.960:022\$6	301 \$177 980 1.304:831\$758 1.549:793\$168 103 1.048:827\$601 500:965\$567
Received during the month of April: 13 bars of 297,083 grs. fine gold 359:792\$6 Gold coin	301 \$177 980

66.251':781\$363

Money Market Quotations.

30 .	April,'21 23 Ap	ril,'21 30 April,'20
*Apolices, unified, 1:000\$ buyer	rs. 827\$	830\$
Mao Municipal, 1906, buvers	1700	176\$
Dicto, 1917, buyers	1600	1609500
Dank of Brazil, buyers	9300	230\$
Drazii Funding, 1898, 5 per cov	+ 60	69 71
Ditto, new, 1914	50	59 64
Conversion, 1910, 4 Der cent	45	45 48
Ditto, 1908, 5 per cent	69	$62\frac{1}{2}$ 73
rederal District, 5 per cent	59	58 68
Drazii Railway	13/	13/4 41/4
Diazii Traction	991/	34 49
Leopoldina Railway	21	21 41
S. Paulo Railway	190	128 161
Dumont Coffee 71/2 per cent pre	f 51/	51/2 73/4
St. John del Rey Mining Ord	19.0	13-9 16-6
Rio Flour Mills	62-6	
London and Brazilian Bank	20	2
Royal Mail Ordinary	951/	
British War Loan, 1920-47	99	0.00
Consols, 2½ per cent	47 7-8	101
r rench rente	56 10	THE PERSON NAMED IN COLUMN TO SERVICE OF THE PERSON NAMED IN COLUMN TO SERVICE
Ditto, 5 per cent. 1915	99.05	
Ditto, 4 per cent, 1914	67.60	
*Closing of Rio Stock Exch	ange	67.60 71.45
THE REPRESENTATION AND ADDRESS OF THE PARTY		
30 April 1	921 23 April 1	921 30 April, 1920
Exchange, N. York-London	021 20 April, 1	321 30 April, 1920
(teleg.) dol per £ 3.95.87	3.93.12	1 50000 9 94 00
Paris-London	0.00.14	3.84.00
(sight frs per £ 51.47	53.91	leften ohn traff.
Sight rates, Rio on:	99.91	63.48
London, pence . 7 7-8/8 3-32	8 1-4/8 11-3	2 15 5-8/16 1 16
Paris \$585— \$604	\$536— \$54	
Italy \$370— \$385	\$348 \$355	\$180— \$190
Portugal \$725— \$750	\$650- \$750	
New York 7\$540—7\$760	7\$280—7\$400	
Switzerland 1\$330—1\$400	1\$280-1\$300	
B. Aires, peso. 2\$420—2\$464	2\$350-2\$400	
B. Aires, gold. 5\$470—5\$500	5\$3405\$360	
Spain 1\$070—1\$100	1\$025—1\$047	
Montevideo . 5\$120—5\$500	4\$910-5\$290	
Danish 1\$380—	. —	eficient 4 g ls
Norway 1\$210—1\$228	1\$185—1\$191	*
Sweden 1\$829—1\$830	1\$720—1\$768	
Japan 3\$750—3\$780	3\$575-3\$611	
Belgium \$589— \$612	\$546— \$570	
Holland (flr.) . 2\$660-2\$850	2\$5502\$700	_
Hamburg \$114— \$119	\$112 \$117	\$072- \$080
Value of £ sterling		φυσου
at sight rate . 29\$539-29\$31	2 27\$826—28\$1	131
		-
Value 1 sovereign		
Value 1 sovereign buyers 35\$200	Ord Emple	ni ani
buyers 35\$200	35\$300	b/ 8.50 0/
buyers 35\$200 Discounts, London 5¾	35\$300 % 6 1-8	% 6 5-8 %
buyers 35\$200	35\$300 % 6 1-8	% 6 5-8 % % 7 % % 6 %

THE FOREICN TRADE OF SANTOS.

IMPORTS DURING THE THREE MONTHS, JAN.-MARCH.

	Value.	Increase or Decrease		
1921	1.920	Value	%	
£ sterling	6,638,187	+1,255,204	18.9	
Contos currency 190,872	90,128	+ 100,744	111,8	

For the three months, January to March, sterling f.o.b. value shows increase of 18.9 per cent and currency of 111.8 per cent, as compared with the same three months last year.

Imports, by article, for the three months, January to March were as follows, in milreis currency:--

were as follows, in militers currency:-	1926	1921
Raw and manufactured cotton	6.304:992\$	10.210:967\$
Steel and iron manufactures	11.075:398\$	35.876:4398
Industrial machinery	944:893\$	4.376:017\$
Agricultura implements	610:188\$	876:571\$
Other machinery, tools, etc	6.393:363\$	16.569:698\$
Chemicals, drugs, phar, preparts	2.389:997\$	3.456:327\$
Skins and hides, tanned and manuf.	2.030:610\$	2.389:295\$
Jute yarn	484:579\$	672:397
Jute, raw	5.064:389\$	9.650:555\$
Coal	968:846\$	5.958:356\$
Kerosene	828:561\$	2.910:0838
Codfish, salted	2.447:684\$	793:748\$
Wheaten flour	1.917:956\$	3.026:383\$
Wheat in grain	6.261:630\$	15.950:983\$
Wines	4.004:176\$	4.755:6828
Unspecified alimentary substances	4.969:549\$	4.315:006\$
Origin of Imports,, in milreis	currency:-	
The state of the s	1920	1921
Germany	470:684\$	14.877:204\$
Argentine	10.225:824\$	18.177:202\$
Belgium	920:543\$	4.020:785\$
United States	39.390:190\$	65.791:369\$
France	3.603:716\$	10.862:302\$
United Kingdom	17.717:630\$	34.245:154\$
Italy	4.237:593\$	13.102:525\$
Portugal	2.340:532\$	2.811:331\$
Other countries	11.221:551\$	26.984:554\$
Total	90.128:263\$	190.872:426\$

Exports, F.O.B. Value.

Life Sin	Ville I Tigg	editores.	Incre	ase or De	ecrease
	1921	1920	Aren Pi	Value	%
£ sterling	6,954,087	19,535,637	-12	,581,550	64.4
Contos currency	175,197	266,163	podenie (90,966	34.2

For the three months, Jan. to March 1921, value of exports in sterling shows decrease of 64.4 per cent on 1921 and in currency of 34.2 per cent as compared with the same three months last (year.

The nature of exports in milreis currency was as follows:-1920 1921 Inc. or Dec. Cotton, raw 22.576:291\$ 585:252\$ 21.991:039\$ Rice 15.109:729\$ 517:910\$ - 14.591:819\$ Lard 952:545\$ 1.298:390\$ 345:845\$ Coffee 199.157:201\$ 150.802:045\$ - 48.355:156\$ 5.771:230\$ Beans 5.814:854\$ 68:616\$ 5.746:238\$ Bananas 511:088\$ 448:660\$ 62:428\$

Coffee.—Quantity exported during the three months, Jan. to March, 1920, 2,127, 217 bags, as against 2,413,006 bags in 1921.

Destination of Exports, in milre	is currency:-	· Calm Substant
	1920	1921
Germany	13.502:247\$	13.163:307\$
Argentine	3.728:794\$	4.624:067\$
Belgium	5.900:133\$	4.721:160\$
Denmark	1.169:197\$	1.216:523\$
United States	130.819:176\$	88.040:562\$
France	48.059:280\$	21.205:017\$
United Kingdom	11.667:689\$	5.880:134\$
Spain	755:108\$	766:212\$
Holland	5.790:991\$	11.305:470\$
Italy	36.776:566\$	15.469:480\$
Norway	4.345\$	255:407\$
Sweden 440 I.A. Olivery	4.417:131\$	2.721:660\$
Other countries	3.572:555\$	5.827:647\$

Balan	ce of Trade	e, Three M	Ionths, Janua I	ary to March. Increase or De	crease
Expors Imports	£		1920 19,535,637	Value -12,581,550 + 1,255,204	% 64.4 18.9
	Exports	77.0	+12,897,450 194.3	-13,836,754 -	-

Total Movement of Rio de Janeiro National and Foreign Banks.

	Febru	arv	M	arch
TIE.	1920	1921	1920	1921
Assets:				00.100
Capital realised	72,232	69,112	72,232	69,100
Bills discounted	249,635	308,625	249,337	308,328
	387,148	571,447	375,035	569,078
	321,045	563,125	327,422	545,882
	510,124	544,879	503,133	509,851
Securities deposited	877,020	1,021,883	886,732	1,044,949
	558,061	588,414	534,885	557,049
Securities owned by banks	42,653	56,931	42,833	56,254
Hypothecations	1,876	2,470	1,895	2,813
Cash in currency	249,659	411,562	260,756	411,654
	354,002	417,575	347,508	380,880
Total 3	,622,455	4,556,023	3,601,768	4,455,838
Liabilities:				007 545
Capital	238,325	237,545	237,952	237,545
Reserve Fund	14,155	17,041	14,155	17,041
Sight deposits	477,179	731,194	465,268	730,680
Fixed deposits	193,625	329,081	205,421	322,117
Securities deposited and			the so was	
in guarantee 1	,557,279	2,138,101	1,566,949	2,114,608
Head office & branches	331,052	499,124	297,070	475,100
Hypothecations	312	242	312	2,075
	810,528	603,695	814,641	556,672
Total 3	,622,455	4,556,023	3,601,768	4,455,838

Movement of Rio Exchange Banks, 31st March, 1921.

Balance Sheets including branches in Erazil.

In Contos of Réis.

	120		1	ercentag
Cash	Discounts and Leans	Sight Deposits	Fixed De- posits	of Cash to Sight Deposits
Banks of Erazil120,455	318,179	272,495	127,658	44.2
Française et Italienne .128,836	97,556	187,986	80,970	68.5
Italo-Belge 27,710	23,525	30,625	1,505	90.5
Hollandische v. S.A 21,916	71,527	31,553	23,505	69.5
Brasilianische fur Dd 16,083	27,436	14,645	14,224	109.8
Dd. Uberseeische 13,359	14,685	9,123	6,507	146.4
Total328,359	552,908	546,427	254,369	60.1

Increase or Decrease March on February:-

Cash D. & L. S. Dpts F.Dpts

Bank of Brazil+16,476	+25,832 +29,646 +2,699	
Française et Italienne .+34,492	-652 + 16,006 + 47,435	
Italo-Belge+2,098	-1,143 $-14,761$ — 59	¥
Hollandische v. S.A+6,187	+5,992 + 915 + 16,102	
Brasilianische v. Dd1,882	+ 95 -3,830 +1,094	
Dd. Uberseeische2,151	-2,490 $-1,096$ -829	
to the same		-
Total+55,220	+27,634 +26,880 +66,442	

Movement of Pernambuco Exchange Banks, 31 March, 1921.

	Cash	D. & L.	S. Dpts.	F. Dpts.	%
Banco do Recife	5,033	32,160	6,377	21,220	78.9
Auxiliar do Commercio .	3,221	8,889	3,023	7,406	106.5
Nacional Ultramarino .	3,937	9,535	5,119	6,922	76.9
London & Brazilian	8,275	12,490	6,799	7,680	121.7
London & R. Plate		27,557	22,324	23,734	68.1
British of S. America .	our order our same	4,729	1,704	3,218	220.8
National City	0 000	8,310	6,760	1,382	58.7
American Mercantile		4,340	757		159.4
Française et Italienne .		2,695	1,893	631	59.7
¥					

BANK BALANCES

THE BANK OF BRAZIL.

BALANCE SHEET OF HEAD OFFICE AND BRANCHES IN BRAZIL.

31st March, 1921. Assets.

Albacta.	
Capital unrealised	25.000:000\$000
Shares held as guarantee of reserve fund	10.621:725\$630
Current accounts	186,912:515\$914
Cult Cito accounts	131.266:276\$048
Dillo Cibcoulived	160.538:341\$152
	206.892:065\$100
Control deposited as seeming	진짜 가장 하는 것이 되면서 하면 하는 아니까지 아이를 가게 했다면 하는데
George Copenius The Control of the C	165.860:368\$912
Accounts with Agencies in Brazil and abroad	140.433:843\$991
Securities owned by Bank	21.056:092\$369
Collections in States and abroad	99.675:603\$353
Securities in liquidation	258:063\$060
Real estate, head office and branches	2.429:773\$654
Furniture and fittings	486:978\$315
	149.447:821\$542
Sundry accounts	120.454:619\$652
Cash in currency	1,20.404.0104002
	-
	.421.344:088\$692
Liabilities.	The Late Co.
Charital	70.000:000\$000
Capital	10.631:725\$630
Reserve Fund	
Fund against bad and doubtful debts	9.626:817\$728

 Current accounts, with interest
 119.080:638\$966

 Deposits, fixed and with advice
 127.657:583\$337

 Judicial deposits
 3.701:006\$135

 Accounts with agencies in Brazil and abroad
 21.841:294\$256

 Securities deposited
 372.752:434\$012

 Bills for collection
 257.215:727\$944

 Bills for collection
 257.215:727\$944

 Treasury exchange account, £1,000,000 at 27d.
 8.888:888\$880

 Dividends of the Bank
 936:676\$500

 Sundry accounts
 261.068:928\$376

 Profit and Loss Account
 8.229:278\$526

Current accounts, without interest 149.713:088\$402

1.421.344:088\$692

Rio de Janeiro, 18 April, 1921.—José Maria Whitaker, President; Octavio de Andrade, Accountant.

BANCO HOLLANDEZ DA AMERICA DO SUL.

Capital	authorised	Fls.	50.080.000-83.466:000\$
Capital			25.080,000—41.800:000\$
Reserve	Fund		5.020.000— 8.366:000\$

BALANCE SHEET OF RIO DE JANEIRO. S. PAULO AND SANTOS OFFICES.

31st March, 1921.


Assets.	500050 C00000 C000000
Bills discounted	31.974:074\$231
Loans, guaranteed accounts, etc.	
Bills receivable	101.371:329\$317
Securities deposited	182.285:736\$000
Head office, branches and correspondents	59.106:116\$721
Sundry accounts	3.702:220\$392
Cash	
The fail of the complete and party	

439.908:526\$244

"RENATA" USINA TAHY'S NEWEST BALDWIN LOCOMOTIVE

Baldwin Plantation locomotives are estensively used in South America. Our skill and experience in building such engines well equips us for furnishing motive power especially adapted to the particular requirements of our clients. The "Renata", as illustrated, burns wood fuel, and is equipped with a "Rushton Improved" Smoke Stack.

> Our office nearest your city will give you catalogues and full information regarding Baldwin locomotives for Plantation service.



BALDWIN LOCOMOTIVE WORKS

PHILADELPHIA (U.S. A.)

RIO DE JANEIRO

PORTO ALEGRE

PARÁ

BAHIA

PERNAMBUCO

Rua da Alfandega, 5

Rna Gen. Camara, 36

Eduardo C. Holden Cory Bros & Co., Ltd. Monteath & Co.

[光柱] (4/284-F

Liabilities.	Throng C
Capital declared for Brazil	2.000:000\$000
Creditors in current account	31.552:6748159
Deposits at fixed dates	23.504 :990\$980
Head office, branches and correspondents	88.516:471 8092
Collateral deposited as security	98.873:603.8317
Securities deposited	182.285:7368000
Sundry accounts	4.995:139\$856
Current accounts in foreign money	8.179:910\$840
The bearing and the second of	
	439.908:526\$244

E.&O.E.—Rio de Janeiro, 31 March, 1921.—O. Hausammann, E. J. Magoulas.

Kailway News

THE LEOPOLDINA RAILWAY COMPANY.

ESTIMATED WEEKLY TRAFFIC RECEIPTS.

		Red	Receipts for Week				
Year Wee	Week Ended	Currency.	Exchange	Sterling	from 1st January		
1921 1920	April. 23rd. April. 24th.	840:000 \$ 798:000 \$	8 19/32 16 1/4	£ 30.078 £ 54.031	£ 529.262 £ 885.930		
Increase Decrease.	н, ко <u>— у</u> дат Эг _{ал} е <u>н</u> д г	42:000%	7 21/32	_ £ 23.953	£ 356.668		

WATER REMEMBER !

The only MANUFACTURERS of Loose Leaf Ledgers in Brasil are the Imprensa Ingleza, Camerino 61, Rio de Janeiro. Caixa do Correio 809. Telephone: Norte 1966

THE S. PAULO RAILWAY.

ESTIMATED WEEKLY TRAFFIC RECEIPTS.

Year Week Ende		Rec	celpts for V	Veek	Total from
Tear at week bilded.	Currency	Exch.	Stering.	Jau.	
1921 1920	April 24 April 25	692:327 \$ 900 603:234 \$ 500	8 9/16 16 11/82	£ 24.700-4-10 £41.097-12-10	481.046-8- 748.538-9-
ncrease	nis e sa Tanàn	89:093\$400	7 25/32	£ 16,379-8-0	- 267,492-1-

Comparison with corresponding week last year: - Differences of exchange, decrease, £22,446 11s 4d; meat, decrease, (132\$500) £9 0s 6d; export cereals, etc. decrease (19:144\$500) £1,303 14s 5d; other traffic, increase, (108:370\$400), £7,379 18s 3d; net decrease, £16,379 8s. 0d.

-Mr. Arthur J. Owen, Superintendent of the S. Paulo Railway Co., has left for Europe.

Rio de Janeiro, 30th April, 1921.

Spot :	lesing Qu —	uotations	Ontony -		w York.	nuclO
0.006	Minor .	Rio 7s	Santos	Rio	Na - Sar	itos
4 mm. 1 00	Ivenue est		4s	7в	4s	?€
April 23	Wille.H.	The second secon	10\$600	1681-	nensid—a, es	- Kg
April 30	onien. Geografi	13\$400	10\$800			
Rise	DESIGN.	\$400	\$200	iekor_ :	77201	Justine .
Ditto, %	OCKALII.	3.1	78880 1.9	PR II	Market I	

Options:					
	Rio	S	intos	New	V or k
8. A	May	May	July	May	July
April 23	13\$950	11\$000	11\$100	5.62c	6.06e
April 30	13\$950	11\$075	11\$050	5.60e	5.98c
Rise or Fall	. IIII 2.2	+\$075	\$050	-0.02c	_0.08e
Ditto, %	-	0.7	0.4	0.3	1.3

Note.--Rio quotations per 15 kilos, Santos per 0 k los and New York per II.

The Markets. Both Rio and Santos markets were dead so far as legitimate business was concerned. The Government continues purchasing for valorisation purposes and the past week was more active in that respect, also futures showed more animation than for some weeks past.

Prices keep rising, particularly of spot, which is little by little creeping up to May and July options, and should they become level, speculators will be in queer street.

The market closed on Saturday with an advance of 400 reis or 3.1 per cent in Rio 7s and 200 reis or 1.0 per cent in Santos 4s from previous Saturday's close, and of 75 reis or 0.7 per cent in Santose May options, but decline of 50 reis or 0.4 per cent in July. Rio May options closed unaltered at 13\$950.

Government purchases are said to amount to over a million bags and some say even 1,500,000 bags. If reports to the effect that the Government are limiting valorisation purchases to only 2,000,000 bags are true, the end of the operation is near, and yet consuming markets show no sign of life. The United States and Europe are fairly well supplied with stocks and can afford to play the waiting game. Should they be able to continue these tactics to the close of the valoristaion operation, prices will have to conform more or less to the stronger side—the power of Brazil to hold and the ability of buyers not to appear anxious.

Whatever the outcome, consuming markets will continue their hand to mouth policy until more or less accurate estimates of the coming crop are available and by that the approximate relation of supply to demand. Conservative coffee men have made this a consideration for a decade and it now appears to be the case more than ever. Should the coming crop promise only 7/8,000,000 bags, it should be an easy matter to maintain prices at their present level. But this must not be taken to mean that the figures of planters will be taken as truth. The last crop estimates—made just a year ago—about broke the camel's back. Consuming markets now have men they can hely on!

Entries continue heavy, and for the week ended 5 May show increase at the two ports of 51,249 bags or 22.1 per cent as compared with the previous week. For the erop, entries at the two ports to same date amounted to 11,455,864 bags, of which 2.351,695 bags at Rio and 9,104,169 bags at Santos.

A rumour comes to hand from Santos that a large parcel of coffee has been acquired for immediate shipment to Europe.

Companhia Registradora e Caixa de Liquidação do Rio de Janeiro. Quotations during the week ended 30th April, 1921.

			Highest		owest
		Sellers	Buyers	Sellers	Buyers
April	**:*********	14\$100	14\$000	14\$000	13\$900
May		14\$150	14\$100	148000	13\$950
June		14\$300	14\$250	148200	148050
July		14\$400	14\$300	14\$300	148150
August	************	14\$400	14\$350	14\$300	14\$100
Septemb		1.4\$500	14\$350	14\$300	148250
Sales of	futures during	the week	amounted	to 71,000	bags.

Closing Prices of Santos Ontions ther III kilos -

		25th	26th	$27 \mathrm{th}$	28th	29th	30th
April	*******	10\$950	10\$975	10\$975			
May		11\$000	11\$000	11\$000	11\$025	11\$050	11\$075
June	* * * * * * *	11\$150	11\$150	11\$150	11\$150	11\$150	11\$175
July -	*****	11\$000	11\$000	11\$000	11\$000	11\$025	118050
August		10\$775	10\$800	10\$800	10\$825	10\$850	10\$850
Sept.		-10\$750	10\$850	10\$825	10\$800	10\$850	10\$825
October	1			577.00	10\$800	10\$775	108750

		LIQUI	DATION	I Water to the same	The last one	STATE OF THE STATE
	25th	26th	27th	28th	29th	30th
April	 9\$500	9\$500	9\$700	-	-	
May ·	 9\$500	9\$500	9\$700	9\$700	9\$700	9\$700
June	 9\$500	9\$500	9\$700	9\$700	9\$700	9\$700

—Sales of futures at Santos were as follows:—April 25th, 59,000 bags; 26th, 53,000; 27th, 44,000; 28th, 28,000 29th, 27,000; 30th, 26,000; total 237,000 bags.

Entries at the two ports—Rio and Santos—for the week ended 28th April show increase of 51,249 bags or 22.1 per cent, as compared with the previous week, of which 18,257 bags or 29.2 per cent at Rio, and 32,992 bags or 19.4 per cent at Santos.

Compared with the same week last year, entries at the two ports show increase of 210,339 bags or 289.6 per cent, of which 38,255 bags or 89.9 per cent at Rio and 172,084 bags or 572.2 per cent at Santos.

For the crop to 28th April, entries at the two ports show increase of 5,677,102 bags or 98.2 per cent as compared with the corresponding period last crop, of which 355,100 bags or 17.8 per cent at Rio and 5,321,952 bags or 140.7 per cent at Santos.

Clearances Overseas at the two ports for the week ended 28th April were again larger and amounted to 245,780 bags, against 242,144 bags for the previous week and 260,179 bags for the corresponding week last year, and their f.o.b. value, £702,759, £636,276 and £1,550,673 respectively.

Compared with the previous week, clearances overseas at the two ports show increase of 3,636 bags or 0.1 per cent, accounted for by decrease of 70,113 bags at Rio, but increase of 73,749 bags at Santos.

Of total clearances overseas at the two ports for the week of 245,780 bags, 26,000 bags or 10.5 per cent were cleared from Rio and 219,780 bags or 89.5 per cent from Santos, 119,274 bags or 48.5 per cent going to the United States, 27,902 bags or 11.4 per cent to France, 24,976 bags or 10.2 per cent to Holland, 22,452 bags or 9.1 per cent to Scandinavia, 18,774 bags or 7.6 per cent to Germany. 13,156 bags or 5.4 per cent to Belgium, 6,147 bags or 2.5 per cent to the Plate, 5,375 bags or 2.3 per cent to Finland, 2,500 bags or 1.0 per cent to Italy, 2,000 bags or 0.8 per cent to Egypt, 1,875 bags or 0.8 per cent to Algiers, Dakar and Tunis, 625 bags or 0.3 per cent to Gibral tar, 455 bags to Teneriffe and 300 bags to Turkey.

For the crop, clearances at the two ports continued to fall off, and to 28th April show net increase of 1,277,672 bags or 15.8 per cent as compared with 15.3 per cent up to the previous Thursday.

The total increase of 1,277,672 bags was accounted for by decrease of 130,369 bags or 5.9 per cent at Rio, but increase of 1,408,041 bags or 22.5 per cent at Santos.

Coastwise clearances for the crop to 28 April show shrinkage of 67,896 bags or 56.2 per cent.

THE LEWISCHER

ENTERFEDATIVE ALS ME

TO THE ADVERTISER:

Your aim in placing announcements in a paper is primarily because you know that what you offer meets the eye of persons most likely to be interested. Once readers are interested it rests with the advertiser to push the enquiry into good business. Wileman's Brazilian Review numbers amongst its readers every coffee, banking, export and import house of any standing in three continents. It is rare for an advertisement to be withdrawn. The inference is obvious.

WILEMAN'S BRAZILIAN REVIEW,

CAIXA (POST OFFICE BOX) 809,

RIO DE JANEIRO.

3 1

91/1/954

1 49 - 0

2:1. 7

MILE PE

COFFEE CLEARED FROM THE PORTS OF RIO AND SANTOS DURING THE WEEK ENDED APRIL28 AND FOR the grop from 1 July, 1920 to 28 April, 1921.

		Crop			200	Crop	Crop W	eek ending
TT to a co	1919-20	1920-21	Inc	or Dec.	0/	1919120	1918-19	April 28
United States	4,631,230	5,103,283	+	472,053	10.2	5,828,628	3,899,514	119,274
France	1,476,447	1,085,001	2.0	391,446	26.5	1,643,009	2,530,255	27,902
Cette (Switzerland) .	2473				2/15/11/11	148 - 1 BA	74,286	
Algiers, Dakar, Tunis	122,887	26,029	-	96,858	78.8	55n _ 288	9 4	1,850
Italy and Tripoli	380,088	311,462		68,626	18.1	539,232	595,977	2,500
Trieste and Ragusa	120,633	135,973	+	15,340	12.7	140,977	78,000	1111
United Kingdom	63,947	63,336	_	611	9.6	72,672	214,882	310
Gib'ltar, Malta, Barbad.	20,130	12,456	-	7,674	38.1	20,480	65,481	625
Canada	4,300	17,525	+	13,225	307.6	13,450	20,400	
Cuba	744	5.200	+	5,200				
South Africa	173,197	139,313	_	33,884	19.5	224,11'7	122,410	
North Africa		21,503	+	21.503		123,777	36,213	
Egypt	51,679	22,875	-	28,804	55.8	50,465	2007203	2,000
Belgium	295,133	365,387	+	70,254	23.8	302,629	366,643	13,150
Holland	179,021	605,140	+	426,119	238.0	189,566	92,147	24,976
Scandinavia	536,257	547,862	+	11,605	21.7	543,590	732,432	22,452
Spain and Colonies	39,153	42,662	+	3,509	8.9	44,894	277,127	455
Portugal and Islands	10,556	6,170	-	4,386	41.5	11,023	387	
Plate and Pacific	247,632	316,295	+	68,663	27.7	305,439	407,592	6,147
Japan and East	5,006	2,600	-	2,406	48.1	5,107	558	9,17,
Finland	260	93,153	+	92,893	5730.0	11,269	56,610	5,375
Russia		1100			10 0-	555 1 000	5,500	
Greece and Crete	12,750	17,625	+	4,875	38,2	15,250	75,175	ICON
Roumania	d) miner in	2,625	+	2,625	112	- 192	1,000	
Bulgaria		THE PLANT		-	Water	-	500	- A
Turkey	9,750	13,080	+	3,330	34.2	9,737	6,000	300
Germany	38,231	739,704	+	701,473	1834.8	40,067		18,774
	8,419,287	9,696,259	+1	,276,976	15.2	10,135,379	9,659,089	245,780
Coastwise	120,654	52,758	_	67,896	56.2	220,020	200,094	162
Grand Total 8	,539,941	9,749,017	+1,5	209,076	The same	10,355,399	9,859,183	245,942

Clearances Overseas from Rio and Santos by Flag for week

··· and	Crop:—	Timmerini	
Crop	Cr	op	
Pags		and the second second	Week ended April 28
British to U.S 2,230,713	67.8		66,794
FIG. 100	27.7		38,650
Plate & Pacific 147,849	4.5		4,101
Total British	3,289	0,932 33.9	109,545
Other Flags-American	2,04	3,508 21.1	47,580
Scandinavian			28,827
Brazilian		0,579 8.0	6,480
French		,364 7.3	8,302
Dutch		0.109 6.6	42,000
Japanese		134 5.6	12,000
Italian		2,081 2.9	3,046
Belgian		1,289 1.5	
German	**	398 1.5	
Spanish		,476 0.5	h-fine
Portuguese		,111 0.2	ds un-
Total	9.696	,259 100.0	245,780

F.O.B. Value for the two ports for the week ended 28 April averaged £2.859 per bag, as against £2.628 for the previous week and £3.191 for the current crop to same date, as against £6.321 for the corresponding period last crop.

Coffee Leaded (embarques) at the two ports for the week were smaller and amounted to 151,572 bags, as against 203,300 bags for the previous week and 225,702 bags for the same week last year and their f.o.b. value £433,344, £531,644 and £1,345,184 respectively.

Sales (declared) at the two ports for the week were larger, 157,261 bags, as against 143,090 bags for the previous week and 77,184 bags for the corresponding week last year.

Stocks at the two ports—Rio and Satnos—on 28th April show increase of 131,019 bags, of which 64,798 bags at Rio and 66,221 bags at Santos, total Brazilian stocks on the same date being distributed as follows, in bags of 60 kilos:—

Rio de Janeiro Santos Bahia	*871,763 2,732,450 44,400
Total stocks, three ports, on 28th April, 1921	3,648,613
Ditto, 21st April, 1921	3,517,594
Ditto, 29th April, 1920 *Including Nictheroy and afloat.	2,849,245

-Advices from the Dumont Coffee Co. state that picking of the coming crop will be commenced in that district about the second week in May.

United States Stocks, Deliberies and Visible Supply, in 1,000 bags.

	D	TAZII DOLL	s Uniy.			
4 - 48/8/	Stock.	Deliv. 1920	V.Sup.	Stock.	Deliv. 1919	V.Sup.
Jan. 5	954	101	1,404	481	54	884
Feb. 2	814	106	1,258	506	56	904
March 1	754	95	1,408	399	83	1,441
April &	859	120	1,615	817	155	1,272
May 3	1,009	89	1,441	694	606	1.287
June 1	860	116	1,477	589	144	968
July 6	1,070	132	1,538	422	94	1,310
August 10 .	832	129	1.468	691	140	1.108
Sept. 8	991	127	1,648	692	100	1,228
Oct. 6	1,155	119	1.785	710	108	1,564
Nov. 3	1,299	127	1,595	1.065	110	1.591
Transfella.		1921			1920	
Jan. 4	1,025	75	1,866	954	101	1,404
Jan. 11	1,125	138	1.773	875	139	1,436
Jan. 18	1,151	112	1,864	777	127	1,396

(n) Sept. 4. 13

81/2

8.90

13\$000

11.60

Jan. 25	1,137	121	1,882	921	118	1,347	
Feb. 1	1,182	167	1,886	814	106	1,258	
Feb. 8	1,297	132	1,864	999	103	1,293	
Feb. 15	1,307	103	1,910	971	96	1,393	
Feb. 22	1,301	107	2,039	842	129	1,395	
March 1	1,472	102	2,096	754	95	1,048	
March 8	1,365	107	2,205	776	148	1,352	
March 15	1,361	132	2,262	854	128	1,475	
March 22	1,525	147	2,332	822	119	1,498	
Mar. 29	1,400	114	2,354	822	119	1,498	
April 5	1,561	139	2,272	859	120	1,015	
April 12	1,574	161	2,267	950.	$\frac{117}{107}$	1,561	
April 19	1,548	221	2,182	964	110	1,487 1,366	
April 26	1.562	156	2,110	1.125	110	1,000	
Havre:—		1000			1010	- II V	
		1920			1919	m-4-1	
2.0		Other	Total	Branil	Other	Total	
2 Jan:	416	549	965	70	53	128	
6 Feb	501	449	950	14	32	46	
5 March	451	384	835	139	13	152	
2 April	478	326	804	184	18	202	
7 May	440	253	693	236	50	286	
4 June	391	269	6 60	321	115	436	
7 Aug 2 July	629	316	945	640	321 218	961 771	
THE RESIDENCE OF THE PARTY OF T	600	300	900	<i>5</i> 53 643	444	1,087	
4 Sept	569	342	911	W. 1604-1505		1,128	
2 Oct	478	330	808	563	565		
6 Nov	437	307	744	464	590	1,054	
4 Dec	435	293	728	404	581	985	
7 Jan	202	1921	000	497	1920	0.00	
14 T	303 425	$\frac{267}{265}$	660	437	531	. 968	
91 Ton	439	260	690 699	467	508	975	
90 T	428	260	688	480 505	489	969	
- T1 1	426	255	460	501	471	976	
7.0 77 1	381	261	642	490	449	950	
10.72-1	371	255	626	493	432	922	
00.72.1	364	245	609	456	421 401	914 857	
5 March	351	245	596	456	384	840	
12 March	354	242	596	468	368	836	
19 March	346	236	582	441	341	782	
26 March	352	231	583	410	329	739	
2 April	366	238	604	478	326	804	
9 April		240	611	408	298	706	
16 April	358	234	592	422	278	700	
23 April	336	227	563	441	264	705	
30 April	347	225	572	244	37	281	
Quatation	.	-				11	
Quetation		Spot	Near		f.o.b.		
		No. 7 Ric Store N.	Y.		Cost	O.A.P	
	Pence	Cents	Cents	Rs. 920.	Cents	Cents	
(k) Jan. 3.	17 11-16	15 1-4	15.65	16\$200	19.55	20.30	
(l) Feb. 7.	18 3-8	143/4	14.15	16\$000	20.40	21.40	
(m) Mar. 6.	17 15-16	15 1-4	15.16	16\$600	20.30	21.40	
(l) April 5 .		143/4	14.55	16\$300	18.75	19.75	
(f) May 8				16\$300	18.50	19.45	
(f) June 5.		15 1-4		16\$600		18.30	
(j) July 3	THE CASE OF THE CA	133/4	12.15	15\$200		15.65	
(n) Aug. 7		10 1-4		12\$400		12.45	
(n) Sept. 4.		81/6	8 90	139000	11.60	19 10	

(o) Oct. 2	12 1-4	7 7-8	7.67	11\$400	9.85	10.30
(p) Nov. 6.	12 1-4	8	7.48	12\$000	10.35	10.70
(q) Dec. 4	111/2	7	7.37	11\$300	9.20	9.50
n m'7				1921.		
(q) Jan. S	9 15-16	6 1-4	6.57	11\$300	7.95	8 25
(r) Jan. 15 .	9 15-16	$6\frac{3}{4}$	6.37	11\$400	7.85	8.15
(r) Jan. 22	9 5-16	$6\frac{1}{2}$	6.45	11\$500	7.40	7.70
(q) Jan. 29	9 9-16	$6\frac{3}{4}$	6.61	11\$800	7.80	8.10
(o) Feb. 5	9 5-8	6 5-8	6.33	11\$600	7.75	8.20
(o) Feb. 12	9 13-32	6 5-8	6.22	11\$500 :	7.50	7.95
(o) Feb. 19	10 1-4	7	6.50	11\$300	8.05	8.50
			. (1	nominal)		
(j) Feb. 26	9 7-8	6 7-8	6.23	11\$000	7.55	8.15
(j) Mar. 5	9 15-16	$6\frac{1}{2}$	6.31	10\$500	7.30	7.90
(j) Mar. 12	9 1-4	6	5.70	10\$000	6.50	7.10
(o) Mar. 19	9 1-4	6	5.96	10\$000	6.35	6.95
(o) Mar. 26	9 7-16	6 1-4	5.88	10\$400	6.85	7.30
(o) April 2	9	$6\frac{1}{2}$	6.13	13\$000	8.00	8.50
(o) April 9	8 9-16	6	5.77	12\$900	7.55	8.00
(o) April 16.	8 9-16	6	5.66	12\$900	7.55	8.00
(o) April 23.	8 21-32	6 1-8	5.62	13\$000	7.65	8.10
(o) April 30	8 7-32	5 5-8	5,54	13\$400	7.55	8.00
(f) Freight	10	277	TO:	Lacratica (

- (i) Freight 80 cents per bag in full.
- (k) Freight \$1.20 New York and \$1.50 New Orleans per bag

or pure 1

- (1) Freight \$1.30 per ba_ in full New York.
- (m) Freight \$1.40 per bag in full New York.
- (n) Freight 70 cents per bag of coffee.
- (o) Freight 60 cents per bag of coffee.
- (p) Freight 50 cents per bag of coffee.
- (q) Freight 40 cents per bag in full

Coffee in Central America. Our correspondents, important coffee merchants in Central America, write under date of March 19 as follows:—Prices seem to have declined heavily again. We had hoped that with the advent of the new Republican Government in U.S.A., matters would have improved quickly, particularly as regards the coffee market, but such hopes are doomed to disappointment. U.S. buyers seem to think that there are large stocks of coffee stored in the interior of Brazil, which they call "invisible" stocks. What do you think of that?

In Salvador, when people were paying \$26 per 100lbs. f.o.b. these ports, planters held off and stored coffee in the hopes of getting \$30. There were some 200,000 bags still left in the country in Sept, 1920., which as a rule this month sees the end of the shipping season from here. In Nov.-Dec., when the new crop was ripening, these 200,000 bags were shipped, mainly to Europe and none remained in Feb. last. The last Salvador crop was \$20,000 quintals clean bean, each quintal 46 kilos, say about 100lbs per quintal. The present crop is about half that quantity; in fact, Salvador has not had such a bad crop for 20 years back.

Costa Rica had a very bad crop this time also and will have about 200,000 quintals all told. Guatemala usually produces 800,000 quintals, but they put this crop at half a million quintals. Nicaragua will have about 250,000 quintals this year, so that the total crop for Central America for 1920-21 will be about 1,350,000 quintals of 100lbs each. Colombia cannot get her crop down from the plantations to the coast at present prices, because it it costs some \$18 U.S. gold to produce, pay interest and freights per 100 lbs of coffee from plantation and place it in New York c.&f., so that they are worse off than Salvador, as the latter can raise, cart in, wash and place 100lbs of coffee in New York,

EXPORTS OF COFFEE FROM ALL BRAZIL PORTS DURING THE TWO MONTHS, JANUARY AND FEBRUARY, 1921.

12.10

9 20 21 2	25	January_		1 2	Februar	ADERICAL SIZE SIGE
Rio de Janeiro Santos Victoria Babia Other ports	Bags 277,279 688,950 49,750 12,538 68	Milreis 14,334,784 44,289,382 2,506,157 622,361' 4,667	£ 574,885 1,776,189 100,508 24,959 187	Bags 173,749 837,431 25,000 5,185 1,909	Milreis 8,935,882 52,799,435 1,250,200 264,942 94,759	£ 359,530 2,124,352 50,301 10,659 3,813
Total	1,028,585	61,757,351	2,476,728	1,043,274	63,345,218	2,548,655

washed, half 1sts half 2nds for \$14.60 U.S. gold, so selling it as we are doing at \$12 per 100lbs c.&f. New York, we only lose the time, plus \$2.60.

Planters almost without exception are mortgaged and have no means of paying interest. This produced a serious crisis, and those who had banknotes immediately changed them into gold, so that the position is now that the banks are bursting with paper money and the gold is hoarded in houses.

What are planters doing in Brazil? We believe the inconvertible banknote keeps rates of exchange on U.S. gold high, so that planters get plenty of national currency for their coffees, which is just what the Salvador planter does not, owing to the paper money being by law worth fifty cents U.S. gold for each paper peso, which paper peso equals your 2\$000.

If instead of getting 2 pesos for \$1 U.S. gold, the Salvador planter could obtain 3 pesos, he would be alright, because instead of getting 12 pesos for each 100lbs of coffee in Salvador, equal to \$6 U.S. gold, he would get 18 pesos, at which price he just manages to exist.

at Out the second of the self-lev

S. Paulo Crops. The "Estado de S. Paulo" publishes some very interesting and instructive figures of the last 22 S. Paulo crops. The following are the figures since 1898 (quantity in bags of sixty kilos):—

Crops, 1898 to 1920:	Total A	nn. average
Entries	194,490,451	8,840,475
Despatched	192,504,501	8,750,207
Shipped (embarques)	192,550,300	8,752,286
Exported overseas	191,944,551	8,724,752
Ditto, coastwise	641,351	31,068
Official value, in contos	16,672,137	757,843
Duties in paper, contos	639,687	29,077
Ditto, francs, contos	575,647	26,166
Prices, average minimum	a time and	4\$463
Ditto, maximum		7\$540

With regard to sales, i.e., declared sales, statistics are very difficient and reliable figures are only available for the last 18 crops, which amounted to 106,227,017 bags. As a matter of fact, even these figures are not reliable, seeing that the statistical service leaves much to be desired. The surtaxe or gold franc tax of 3 francs per bag was first collected during the 1906-07 season. On 24 Sept, 1908, this tax was raised to 5 francs, which still prevails. The smallest of the 22 crops under analysis was that of 4,164,408 bags in 1919-20, owing to the disastrous frost of 1918. The largest was that of 15,392,170 for the 1906-07 season

Prices varied considerably, the lowest being recorded during and after the bumper crop of 1906-07, when they averaged 4\$210 per 10 kilos, dropping to 4\$110 in 1907-07 and to 3\$900 in 1908-09, reacting to 4\$160 in 1909-10.

The folowing are the average prices for the 22 seasons 1898 to 1920:--1898-99 7\$880, 1899-1900 7\$600, 1900*01 6\$160, 1901-02 5\$240, 1902-03 4\$620, 1903-04 5\$200, 1904-05 5\$810, 1905-06 4\$490, 1906-07, 4\$210, 1907-08 4\$110, 1908-09 3\$900, 1909-10 4\$160, 1910-11 5\$870, 1911-2 7\$940, 1912-3 7\$960, 1913-4 5\$740, 1914-15 4\$700, 1915-16 5\$300, 1916-17 6\$430, 1917-18 4\$850, 1918-19 12\$630, 1919-20 16\$360; average 1898-1920 6\$416.

The highest average was that of 16\$360 for the 1919-20 crop, as against the previous highest of 14\$770 per 10 kilos for the 1893-94 season, 13\$890 for the 1894-95 and 14\$260 for 1895-96.

The lowest Havre average for the 22 crops under analysis was that of 29¾ francs in 1903-04 and the highest of 340 francs per 50 kilos in 1919-20.

French Import Dues. In spite of the fact that French consumers hope for an immediate reduction in the import duty on coffee, the official opinion in France is that they will not be reduced yet a while and perhaps not before the reparations question is settled. The French Finance Minister's letter to Dr. Nilo Peçanha, ex-President of this Republic,, in which he promised to propose to Congress a reduction in the import duties on coffee, has been pessimistically received in French coffee circles, the opinion being that no steps will be taken in that direction until European politics are more clearly defined.

—Circular of Duuring & Zoon, 2 March, 1921:—A lethargic feeling seems to have come over all markets. Business is practically at a standstill, the trade being loath to act and consumption absolutey indifferent. Prices all round remain fairly steady, 36 to 37cts for Santos and 28 to 30cts for Robusta. Rumours about a S. Paulo loan of £6,000,000 are still current, but nothing definite with regard to conditions has transpired. Arrivals and deliveries were on a moderate scale: afloat from Java to Holland, 22,000 bags; ditto, Santos to Holland, 66,000 bags. Robusta options almost unchanged, 27 1-4cts March, 27 7-8cts May, 28 1-4cts September and 27 7-8cts December, very little doing. Stocks in Europe at the end of January were 68,000 bags less, visible supply showing a trifling increase of 12,000 bags.

Stocks on 1st March:-

	1921	1920	1919
	Bags	Bags	Eags
Netherland East Indies	251,100	212,700	10,600
Brazil	86,800	64,200	6,300
Central America and West Indies	137,500	90,400	3,600
Africa	3,100	2,300	2,100
Sundries	1,100	2,200	
Total	479,600	371,800	22,600
Against stocks on February 1st .	463,300	392,800	30,700

Visible Supply of the World (From M. Laneuville's "Le Café.")
In 1,000 bags of 60 kilos each

In	1,000 ba	gs of 60	kilos each	1		100	10096
			I	nere	ase or	Decr	ease
Services Jerhose	1921	1921	1920	0112	April,	1921	on
J J J J J J J J	Apl. 1	Mar. 1	Apl 1		ar,'21		1,'20
England	326	315	.272	+	11	+	54
Hamburg	106	107		-	'n	+	106
Holland	487	492	367	-	5	+	120
Antwerp	135	135	90			+	45
Havre	643	648	821	-	5		178
Bordeaux	80	90	83	-	10	-	3
Marseilles	126	156	203	_	301	_	77
Copenhagen	79	84	lands sh	2.11	5	10 14	79
8111 130			l		1116	i, hit	
Brazil sorts	995	999	890		4	100/4	105
Other sorts	987	1,028	946	OUL.	41	4	41
· 1241				Miles	والمكتور	6F .	
Total, Europe	1,982	2,027	1,836	1043	45	124	146
Afloat, BrazEurp	552	538	545	+	14	+	7
777 2 mil	3 <u>870</u>	b 085.	<i>u</i>				
V. Supply, Europe.	2,534	2,565	2,381		31	44	153
0.644 (100)	- Samuel (8)		1272			v-Red	1.
Stocks, U.S.:-	¥				a Tele		XOX
Brazil sorts	1,572	1,452	908	+	120	+	664
Other sorts	474	449	617	+	25	_	143
487 5.57	143	11.01%			- 25	, alou	2
Total	2,046	1,901	1,525	+	145	88 + 8	521
Afloat, Brazil-U.S.	717	697	681	+	20		36
	1						
V. Supply, U.S	2,763	2,598	2,206	.+	165	14	557
BLOT STATE THE		8 <u>Neus</u>	.3	1 .		72.1	
Stocks: Rio	513	452	310	+	61	+	203
Santos	2,832	3,164	3,059	10 7	332		227
Bahia	44	40	23	+	4	12	21
the mean splan and the	n <u>a ten</u> fis	er y diffyhy	T dieta e c	10 J.	MACHET !	to die	
Total Brazil	3,389	3,656	3,392	-	267	redox	3
treated with the	Pana da	-Talaus dis	Birming of		1,419	ds bi	de E
the second secon	was in the second		-				-

duffine durings in New York were lat to the points. But the con-

Visible Supply of the World:-809 11.7 7,342 6,416 7,225 Brazil sorts 102 16 1,563 1,477 Other sorts 1,461 — 133 . 707 7,979 8,819 V. Supply of World 8,686

The world's visible supply on 1 April last shows an decrease of 133,000 bags as compared with 1 March and 707,000 bags with 1 April last year.

On 1 April last, the visible supply of the world amounted to 8,686,000 bags, as against 7,979,000 bags on the same date in 1920 and 11,673,000 bags in 1919.

Total world's production in March amounted to 1,499,000 bags, of which 916,000 bags Brazil sorts and 583,000 bags other sorts, as against 1,072,000 bags, 464,000 bags and 608,000 bags respectively in 1920, and 1,095,000 bags, 686,000 bags, and 409,000 bags in 1919.

For the first nine months of the crop, production was as

ionows:—		Brazil	Other	Total
1920-21		11,260,000	3,768,000	15,028,000
1919-20	*********	6,282,000	5,963,000	12,245,000
1918-19		7,722,000	2,428,000	10,150,000

World's deliveries for the month of March were made up as follows, in 1,000 bags:-

		Europe	U.S.A.	Other	Total
1921		593	885	154	1,632
1920	******	590	946	179	1,715
1919		332	720	67	1,119

For the first nine months of the crop, world's deliveries were as follows, in 1,000 bags:—

	5 36 1977	Europe	U.S.A.	Other	Total
1920-21	******	3,538	6,857	2,648	13,043
1919-20	***************	5,304	7,325	1,656	14,285
1918-19		2,044	6,177	2,031	10,252

Deliveries for the first nine months of the crop were made up as follows, in bags:—

	Brazil	Other	Total
1920-21	 8,966,000	4,077,000	13,043,000
1919-20	 8,783,000	5,502,000	14,285,000
1918-19	 7,355,000	2,897,000	10,252,000

World's Visible Su	pply (Du	turing &	Zoon) ir	1,000 b	ags.
On 1 April.	1921	1920	1919	1918	1914
Stocks, Europe	1,966	2,042	684	2,461	8,167
Afloat, Brazil-Europe .	550	531	1,984	163	450
Do, East-Europe	17		107	?	24
Afloat, U.SEurope .	-	_	-	_	61
	2,533	2,573	2,775	2,624	8,702
Stocks, U.S.A	2,048	1,528	1,363	2.100	1,690
Afloat, Brazil-U.S	717	681	601	414	460
Do, East-U.S	P	?	۶	9	22
	5,298	4,782	4,739	5,138	10,874
Stocks, Rio	513	310	713	735	321
Do, Santos	2,832	3,059	6,314	6,178	1,363
Do, Bahia	44	23	33	80	59
Total	8,687	8,174	11,799	12/,131	12,617
Ditto, March 1	8,807	8,737	11,641	12,557	12,802

—Circular of Minforfd, Lueder & Co, 24 March, 1921:—Our last week's circular reported the lowest spot price for the present crop, of Brazil cost and freight offerings, and for futures on the Exchanges in New York and Brazil. At that time, a recovery had started and continued until advances from the lowest for coffee futures in New York were 95 to 106 points, for Santos

futures from 84 to 93 points and for Rio futures from 56 to 57 points. Santos firm offers were advanced about 1 to 1 1-2 and Rio 7s 1 1-4c. Spot prices owing to the light inquiry only advanced about 1-4c for Santos and Mild Coffees, while Rio. being based on our future market, gained 3-4c. The advance was attributed to higher rates of Rio Exchange on London and the currency prices of their futures market. Our own market was influenced by that of Brazil and brought out a fairly good investment demand and considerable covering orders to release hedged stock. The receipts in Santos were smaller, which also gave encouragement; but are still rather large for this time of the crop. The spot demand is moderate and prices irregular. What may be an influence as affecting the demand, in the near future, is the fact that the visible supply for the United States. of all kinds of coffee is now larger than for several years, being nearly equal to 1-3 of the yearly consumption. The visible supply of Brazil Coffee is 2,404,677 bags, of which 943,400 bags are afloat, the destination of which is for New York 445,300 bags, for New Orleans 349,000 bags, for San cisco 92,900, for Boston 50,600, for Baltimore, 5,600. Coffees imported through New York furnish supplies for Roasters and Jobbers east of Chicago, 75% of the coffee imported through New Orleans is forwarded at once on arrival to the interior Western Roasters and Jobbers, importations to San Francisco and Boston supply dealers in their territory. According to reports interior spot stocks are light, and the unusual quantity affoat for such distributing sections does not indicate a greater supply in sight than ordinary. Considering general financial conditions it can be assumed that the bulk of the Coffee Trade are carrying no more stocks than will provide for their normal requirements. The deliveries in the United States continue very good.

It is reported from Brazil that the Governments of Brazil and the State of Sao Paulo are conferring in an endeavour to take some action toward stabilizing coffee prices, and a report has had some effect on the market encouraging buyers. When it is considered that we are now in the last quarter of the crop, that the coming Santos crop is estimated at from 6 3-4 to 7 1-4 million, less than the present; Santos stock is down to 2,794,000 bags, one wonders why the coffee situation cannot safely be left to work out its own salvation. Artificial methods to support a market are seldom successful. Prices are reasonable. Any material declines cannot be expected. Our own dealers may be fairly well supplied for present needs, but it is only reasonable to expect world's conditions to improve and the consumption of coffee gradually increase throughout the world.

Coffee futures.—The upward movement progressing when we last wrote continued Saturday, when the advance was 96 to 106 points from the lowest of the previous week. Since then fluctuations have resulted in declines of from 31 to 52 points from the highest. The market closed today irregular at from 25 to 32 points advance from last Friday's close. The net change for the week for Santos futures is an advance of from 42 to 50 points and for Rio futures an advance of from 28 to 32 points. The quotations from Santos today are the highest, and for Rio from 7 to 14 points decline from the best of the week. Existing prices on our Exchange appear low, while there will probably be frequent ups and downs, no material lasting declines can be expected. Purchases made on weak days are more than likely to result in good profits during the summer months, if not before. Present prices are based upon the price of Rio 7s which are close to the lowest price ever sold. The Coffee Exchange will be closed Friday and Saturday and the foreign markets will also be closed.

TO HAVE WELL BOUND LEDGERS ALWAYS IMPROVES THE APPEARANCE OF AN OFFICE. A TATTERED LEDGER IS EQUAL TO A RAGGED-SEATED CHAIR. IF YOU PRIDE YOURSELF ON THE APPEARANCE OF YOUR OFFICE PUT IN LOOSELEAF LEDGERS—IT WILL PLEASE YOU AND YOUR ACCOUNTANT—'PHONE NORTE 1966.

Coffee Statistics

ENTRIES.

During the week ended April 28th, 1921.

IN BAGS OF 60 KILOS

fattle a series	FOR TH	E WEEK	FOR THE CROP TO		
RIO	Apr 28	Apr. 21 1921	Арг 29 1920	Apr. 28	Apr 21 1920
Central and Leopoldina Ry Inland Cosstwise, discharged	71.979 2 217 6.602	59 092 51.347 2.102	40 559 244 1.749	2.208.108 49.937 93 650	1 791 342 101.800 100.403
Total Transferred from Rio to Nictheroy	80.788	62.541	42.543 —_	2 351.695 —	1.996.545
Net Entries at Rio Nictheroy from Rio &	80.798	62 541	42.543	2.351.695	1.996 545
Leopoldina	W 11-4		-	-	_
Total Rio, including Nitheroy & transit, Total Santos:	80 798 202.157	62 541 169-165	42 543 30 073	2.851.695 9.104.169	1.996.545 3.782 217
Total Rio & Santos.	282.955	231.706	72.616	11.455.864	5.778.762

The total entries by the different S. Paulo Railways for the Crop to Apr. 28
1920 were as follows:

Per

Remaining

1920 1921 1919 1920	Past Jundiahy 7.443.167 2.675.524	Sorocabana and othe s 1.603.998 1.185.091	Total at 8 Paulo 9.047.165 3.810.615	Total at Santos 9.104.169 3.782.217	Remaining at S. Paulo
		The second second			

SALES OF COFFEE (DECLARED).

During the week ended April 28th, 1921.

Rio	Apr. 28/1921	Apr. 21/1921	Apr. 29/1920
	47.261	30.090	25.184
	110.000	113.000	52.000
Total	157.261	143.090	77.184

COFFEE LOADED (EMBARQUES).

During the week ended April 28th, 1921.
IN BAGS OF 60 KILOS

	DURIN	IG WEEK EN	FOR THE CROF TO		
	1921 Apr. 28	1921 Apr. 21	1920 Apr 29	1921 Apr. 28	1920 Apr. 29
Rio Nictheroy	15.636	44.543	22.915 	1.803.722	2.051.282
Total Rio Including Nictheroy & transit Total Santos	15.636 135.936	44.543 157.757	22.915 202.787	1.803.722 7.675.413	2.051.282 6.181.012
Total Rio & Santos	151 . 572	202.300	225.702	9.479.135	8.232.294

COFFEE BAILED. MONGEMENTO OF THE

During the week ended April 28th, 1921, were consigned to the following destinations:

PORTS	UNITED GTATES	EUROPE A MEDITER- RANKAN	COAST	RIVER	GAPR	OTHER PORTS	FOR WEEK	CROP TO DATE
Kio Santoa	2.750 116.524		 162	1 000 5.147		7		2.667.819 7.668.128
1920/1921	119.274	120.359	162	6 147	-	- 11.10	215.942	9.735.947
1919/1920	95.818	161.793	300	1.918	-	1.650	260.479	8 540.875

VALUE OF CUFFEE CLEARED FOR FOREIGN PORTS

During the week ended April 28th, 1921. IN BAGS OF 60 KILOS

168	Apr. 28 1921	Apr. 21 1921	Apr. 28 1921	Apr. 21 1921	Crop to Ap	or. 28/1921	
Rio	Hags 26.000	96.118	61.309	223.113	вац. 2.044.893	£ 5.405.811	
Santos	219.780		641.450	Company of the Compan	7.651.966	2750 April 1985 April	
Total 1920 21 do 1919/20	245 780 260 . 179	- minutari d	702 759 1 550 763	The sections	9.696.859 8.419.182	10000	

COFFEE PRICE GURRENT

During the week ended April 28th, 1921.

		WOOK		- Pin			-01111	
0.7 0.7 0.8	April 22	April 23	April 25	April 26	April 27	April 28	Ave- rage	
RIO-milreis per 10 kiles Marxet N. 6 10 ks	9.124	9.124	9.281	9.261	9.329	9.397	9.249	
» N. 7	8.852	8.852	8.938	8.988	9.056	9.124	8.976	1
» N. 8	8.308	8.308	Ξ	Ξ	_	-	8.308	
» N. 9	7.082	7.082	_	Ξ	_	=	7:082	
per 10 kilos Spot No. 4	10.600	10.600	10.600	10.700	10.700	10.700	10.650	6.7
Spot No. 7 10 ks	8.200	8.200	8.200	8.20	8.200	8.200	8.200	
N. YORK, cent. per lb.	164		a val	Ser IV			Maria South	r.
Spot Rio No. 6	2	entit	6 1/4	6 1/8		OTHER DE		
u No 7	_	-	5 3/4	5 5/8	-	STHIRM	- Milke	
Spot Sanlos No. 4		u land la	1 18 1 1 2 2 1		iffri zak		V-1400	E1-
options — No. 7	2 - 0 7 - 70			TOTAL STREET		der Trag	- 00134 - 00134	
» May » » July » » Sep »	5.62 6.(6 6.46	5.62 6.06 6.64	5.44 5.88 6.29	5.47 5.90 6.29	5.72 6.11 6.52	5.60 5.97 6.37	5.57 5.99 6.42	
HAVRE - 50 Kilos francs.	pied dist de la sal aboute l		A S			2) (1) 2) (1) (1)		(1)
May July Sept	110.75 106.75 103.75	110.50 106.50 103.50	109.25 105.25 102.25	108.25 104.25 101.25	107.75 103.25 100.00	108.75 104.25 101.00	109.20 105.03 102.00	
LONDON — per cwt Options : shillings	(4 (44) (7 (8)		enert Suit			er Un ext	- 1977 P	910
May July Sept	38/6 38/9 40/6	38/6 38/9 40/6	38/- 38/9 39/9	36/6 88/9 39/6	37/6 38/6 39/9	37/6 39/- 40/-	37/9 38/9 40/0	

OUR OWN STOCK. IN BAGS OF 60 KILOS

	The Parks All Con-
Entries during week ended April. 28, 1921	776 543 80.798
Loaded (Embarques), for the week April, 28, 1921	857.341 15.636
STOCK AT RIO ON April. 28, 1921	24 . 421 16 . 001
dans and Vianna sailings during the week April. 28, 1921.	56.058 26.000
STOCK IN NICTHEROY AND ARLOAT ON April 2	8. 1921. 30 058
STOCK IN 1st and 2nd HANDS and THOME AT NU and AFLOAT ON April, 28, 1921	2.666.229 202.157
Loaded (embarques) during same week April. 23.	2.868 386 135.936
STOCK AT SANTOS ON April, 28, 1921	- 2.732.450
SAHIA stock on Apr. 21, 1921. Entries during week ended April 28, 1921.	44.400 JIG * MILIG
Clearances during same week	sureloff entitil • untitil allog sind
Stocks at Bahia on April. 28, 1921	44 400
do do do do April 23, 1921. do do do do Apr. 21, 1921. do do do do April, 29, 1921.	3.648,61 3.517,594 2.849,245
*Not available.	Bitto-

Note.-Rio stocks include Nictheroy and afloat.

BY A OF THE PROPERTY OF THE				43	50.775
MANIFESTE	OF COFFEE		18-HAMMERSHUS-B. Aires		1,000
	JANEIRU			S. A. Levy	3,250
	nded April 28th, 1921.		19—DELFINA—New York		0,200
18-SOMME-Hambhrg	F. Soares & Co 1,000 Theodor Wille & Co 500	1,500	Ditto- "	Theodor Wille & Co 7,000 Whitaker Brotero & C. 4,230	
19-ANDES-B, Aires	Norton Megaw & Co	1,000	Ditto	Abuckle & Co 3,500 S. A. Levy 2,750	
21-AVESTA-Gothemburg	McKinlay & Co 375		Ditto—	McLaughlin & Co 2,500 J. Campos & Co 1,000	
Ditto-Christiania Ditto-Helsingborg	McKinlay & Co 250 Hard, Rand & CC 250		Ditto—	S. A. Casa Malta 500 Cia. Paul. de Export. 350	
Ditto-Malmo	Theodor Wille & Co 125 E. G. Fontes & Co 250		Ditto	Nossack & Co 250	35,580
Ditto- "	Theodor Wille & Co 500 E. Johnston & Co 250		19—DESNA—Buenos Aires	Fine Taste Coffee Cor. 282 G. Trinks & Co 200	482
Ditto	F. Soares & Co 250 B. Dieden & Co 250			Whitaker Brotero & C. 8,675	
Ditto— Ditto—Gefle	McKinlay & Co 875 Theodor Wille & Co 750		Ditto- "	S. A. C. M. Wright 3,500 Cia. Paul de Export. 2,550	
Ditto Dittc Sundswall	Theodor Wille & Co 250		Litto- "	Raphael Sampaio & C. 2,000 Theodor Wille & Co 1,500 S. A. Levy	HOOL H.
Ditto—Kolmar Ditto—Hudicksvall	E. Johnston & Co 500		Ditto— "	Silva Ferreira & Co 1,250 A. Ferreia & Co 1,000	
Ditto-Luléa Ditto-Helsingfors	Eetu Aaltio 1,500	47.2	Ditto- "	Naumann Gepp & Co. 1.000 Hard, Rand & Co 750	
Ditto	Distant Co 1.625		Ditto- "	J. C. Mello & Co 550 F. L. Nogueira & Co 500	
Ditto	D Di-1-1 CO 250	10,900	Ditto	S. A. Casa Malta 250	25,025
Ditto-Wiborg	E. Johnston & Co 1,000		20-GLAMORGANSHIRE-Havre	R. Alves Toledo & Co. 10,000 Hard, Rand & Co 5,000	Ril
Ditto	Castro Silva & Co 500 Pinto Lopes & Co 250	1,750	Ditto	M. Bloch Lepeltier & C. 3,500 Naumann Gepp & Co. 2,500	
	Castro Silva & Co 205			F. L. Nogueira & Co. 1,000	
Ditto-Gibraltar	E. Johnston & Co 250 Ornstein & Co 500			A. Diebold & Co 500 Cia. Paul de Export. 2,200	
Ditto-	F. Soares & Co 125 E. Johnston & Co 500	1,580	Ditto	J. C. Mello & Co 1,875 Theodor Wille & Co 1,500	
25-PENNSYLVANIA-Copenhagen	Theodor Wille & Co 875 McKinlay & Co 500			E. Johnston & Co 1,250 S. A. C. M. Wright 1,000	
Ditto	Castro Silva & Co 1		Ditto— "	Sion & Co	de i
Ditto-Vykosburg Falston . Ditto-Odense	Theodor Wille & Co 125	2.251		Naumann Gepp & Co. 500 Nioac & Co 500	
The second secon		1,000		Cia. Leme Ferreira 500 Marques Valle & Co 500	
25-HURON-New York	S. A. F. Machado 75	7.5	Ditto	S. A. Levy	
Ditto-Tunis	Norton Megaw & Co 200 S. A. F. Machado 900	110,41	Ditto- ,	S. A. Casa Malta 250 A. Diebold & Co 250	
Ditto- :	E. G. Fontes & Co 250 S. A. F. Machado 375		Ditto	Toledo Assumpçao & C. 250 R. Alves Toledo & Co. 250 Naumann Gepp & Co. 500	37,150
	Castro Silva & Co 125	1,925		G: D 3 Gl	2,000
	James Magnus & Co 2,250 Eugen Urban & Co 1,844	4,094		F. L. Nogueira 500	-
	Total overseas –	26,000	Ditto- "	R. Alves Toledo & Co. 460 S. A. Levy & Co 437	
			Ditto- "	Fine Taste Coffee Cor. 381 Cia. Leme Ferreira 351	W .
SAN	NTOS.		Titto "	Nioac & Co 217 G. Trinks & Co 150	0.640
	ided April 28th, 1921.			E. Johnston & Co 123	2,619
	Theodor Wille & Co 2,250 Cia. Prado Chaves 1,500			Hard, Rand & Co 875	
Ditto- ,			Ditto	Naumann Gepp & Co. 875 F. S. Hampshire & Co. 250 S. A. Levy	
Ditto	F. S. Hampshire & Co. 1,000 Nioac & Co		Ditto	E. Johnston & Co 125 Runes & Bark 1	6,001
Ditto- "	Fine Taste Coffee Cor. 750 J. G. Leitao & Co 500				nigi
Ditto—	J. Aron & Co 500 Sien & Co 500		Ditte ,,	Nioac & Co	12 4
Ditto	S. A. Levy 1,000 Cia. Prado Chaves 500		Ditto	F. L. Nogueira & Co. 500 Sauchal & Pechelette . 450	in Tama
Ditto-Constantinople		10.000	Ditto "	R. Alves Toledo & Co. 250 E. Johnston & Co 125	122 114 2
AUG. 1987	F. Conceição & Co 2	12,600	Ditto , Ditto—Alexandria	Prado Ferreira & Co. 125 Theodor Wille & Co 2,000	
Bitto	S. A. Casa Picone 1,000 Theodor Wille & Co 500 Hard Band & Co 500		Ditto-Beyrouth Ditto-Consumption	Alvaro Magano 50	6,377
Ditto— "	Hård, Rand & Co. 500 Norman & Co. 500 Cia. Prado Chaves 375	i i		Bacarat & Co 782	
Ditto—	Whitaker Brotero & C. 125 Cia. Prado Chaves 1,375		Ditte ,		THUEL
Ditto	Norman & Co			F. L. Nogueira & Co. 50	1,046
Ditto	S. A. Casa Picone 250 Hard, Rand & Co 125			American Coffee Corp. 9,000 Arbuckle & Co 2,000	11,000
Ditto—	Grace & Co	- cl 8)	2 m 1 1 1 1 1 1 1 1 1 1 1 1 1 1 1 1 1 1	TATE OF THE RESIDENCE OF THE PERSON OF THE P	al attiry.
Ditto-Helsingfors	Naumann Gepp & Co. 500 S. A. Casa Picone 125	je II	25—SIRRAH—Hamburg Ditto "	Cia. Prado Chaves 4,250 A. Diebold & Co 3,055	20.3
Ditto-Helsingborg	Hard, Rand & Co 500 Whitaker Brotero & C. 125		Ditto "	Theodor Wille & Co 2,250 Alm. Prado & Co 1,500 Banksel Sampajo & C. 975	. #031,#0
Ditto—Gefle	S. A. Casa Picone 300 Naumann Gepp & Co. 250		Ditto "	Raphael Sampaio & C. 875 R. Alves Toledo & Co. 625 Nossack & Co 250	DH1 1 CB
Ditto-Malmo	Theodor Wille & Co 500 S. A. Casa Picone 250	20200	Ditto "	Nossack & Co 250 Naumann Gepp & Co. 125 Raphael Sampaio & C. 2,750	SHEED IN
Ditto	Naumann Gepp & Co. 125	8,675	Ditto "	R. Alves Toledo & Co. 2,000 Theodor Wille & Co 2,000	
				w 50 4,000	

	564			945-90	7.532				
ability &	Bitto	Join	Trouble go	o Progress	The second	West of the		-9	
	Ditto	**	***************************************			ston & C	ó	1,500	
	Ditto	**	***************************************	•	J. Aron	& Co.	,	1,000	UL
M Laples	Ditto	new Inc	o designation		Whitake	er Broter	% C.	1,000	
all by	Litto		***************************************	••••••	A. Diebo	old & Co.		750	
1008311	Ditto-	A Charles	1.15		Alm Pr	ado & C	0	375	
100	Ditto	Amste	raam		Toledo	Assumpça	0 & C.	1,000	
	Vitto-(JOHENH	ption		E. John	ston & C	0	1	25,306
			+	=100	romant J	FROM ROOM		-	
27—PH	IDIAS-	-New	Orleans	Garage and	Silve F	erreira &	- Ch	11 406	
	Ditto	14	(20)		A Forme	eira & Co		11,426 4,750	
	Ditto	.,		***********	Rueno	Netto. &	Co	2,250	
	Ditto	**			Leon Ts	rael & C		2,154	
	Ditte	***			M. Block	h Lepeltie	r & C	2,000	
101	Ditte	,	1000		Hard B	Rand & C	h	1,900	
F 4 - 189 - US	Ditto				F. L. N.	ogueira &	Co	1,750	
	Ditto	**	FIRST THE ROLL OF STREET		E. John		Co	1,500	
	Ditto				Nioac &			1,250	
	Ditto	.,				oelho &	Co	1,250	Divi
II Warpins	Ditto	0	in the visit		Theodor	Wille &	Co	1,000	
1-11-113	Ditte	19			S. A. C.		oht.	1,000	
	Ditto	**				asa Malta	à	750	
120	Ditte	111				asa Pico		750	
	Ditto				Cia. Br	az. de Ca	ıfé	750	
	Ditto			14470	S. A. C		Com	539	
	Ditto			271.2.1.	Grace .			500	
	Ditto	**	*************		Norman			250	
	Ditto	**			Cia. Pa		xport.	250	
	Ditto	**	************		Nossack			250	
	Ditte	**	***************************************		Prado I	Ferreira	& Co.	250	
	Ditto	**	***********		A. Dieb	old & Co		250	36,769
1,714	A. 25	SIE, L	1,04	E T	LAME I	35-35-35-35-44 (1995)			00,705
26-CU	RVELL	0-Nev	w York		Dassana	+ 0 0			
	Disto	The Table		7 221-410-1	Daccara	t & Co		2,000	
I .	Ditto-	100			Pashael	Nogueira		2,000	
		ha lin			naphaei	Sampaio) & C.	900	4,900
Serraming.		, kolini						7.	
1137.005		LOTE L			Total o	verseas	1411111111		219,780
						A CONTRACTOR OF THE PARTY OF TH	20092244	PS (GC)	217,70
			CANT	roe c	COASTW	TOTA	, H		
or min	12 4 A	44	1		THE SECOND SECON		W400	(Film	
21-181	LAPABA	1—H10	Grande		Andrade	Junque	ira .		30
						1 1 1			
22-TT	PHHY	_Pelot	to a	IIIA III	7 0 1	Mello &	~		22
					10. C. 1	meno &	Со	_	130
		SET OF							
125_TT	ADEDA	e T	rancisco		0 1 0				200
20 111	ADEMA	-o. r	rancisco		S. A. B	rasital .		5000	2
			9				-		
					Total co	pastwise		-	162
						171 752	0.0000000000000000000000000000000000000		
				17.17	CTORIA		- Automorphism		
06 071	DATES TATE	ONT **	\$ 3		B 1.21 = 0.2				
20—GL	PUDEA	ON-N	ew Orle	ans	.Arens &	Laager	(for		
	Dist				Ornste	in & Co.		4,600	
1667	Ditto		***************************************		Hard, R	and & C	0	3,500	8,000
	5 T				BELLI. III	ACCOUNT NO. OF THE PARTY OF	The state of	14:12	0.1755.000
	7 (2) (1)	STATE OF	PACE AND	74 133	ALCOHOL: NAMED IN	POG Delimit III	44 1 00	0.1	

PERNAMBUCO MARKET REPORT.

Pernambuco, 22nd April, 1921.

Sugar. Entries to 18th have been 155,510 bags against 197,187 bags last month and 99,606 bags for same date last year. All really good samples found buyers, but yesterday there was no animation and prices for usinas dropped 300 reis, there being apparently no urgent orders in the market for this quality. Quotations for planters are now: Usinas 10\$900 to 11\$900, crystals 9\$ to 10\$, whites 3a 7\$400 to 7\$600, somenos 6\$400 to 6\$600, and bruto secco 4\$200 to 4\$600 in bulk. The enquiry for the Plate ports has slackened off considerably, but even so small sales appear to be constantly made, especially for Montevideo. For Europe no fresh sales are reported, the s.s. Sarthé took 51,000 bags white crystals to Edndon and for the s.s. Student, expected to-day, there are so far 14,400 bags of same quality despatched. Shipments during the week have been: Rio 350 bags, Santos 22,202 bags, Rio Grande ports 12,364 bags, northern ports 3,042 bags, Southampton 20 bags, London 51,000 bags, Buenos Aires 10,000 bags and Montevideo 16,300 bags.

Dealers' prices for the bagged article are to-day: Usinas 13\$ per 15 kilos on shore; white crystals, 10\$500; demeraars, 8\$300; whites 3a, 8\$300; somenos 7\$800; and bruto secco,5\$, but there is very little enquiry; on the other hand it would not be possible to buy any large amount at these prices.

Cotton.—Entries to 18th have been 5,771 bags against 12,990 bags last month and 7,323 bags last year for same date. The market has remained dull and very small business reported. Buyers showed keen anxiety to secure first sertões at 26\$ and one day a small lot was reported sold at 27\$, but 26\$ and 18\$ continued to be the offers from most shippers and market looked firmish until yesterday, when a small lot being offered at 26\$, the buyers refused and withdrew from the market. Brokers do not indicate any price at which business might materialise and

it looks as if another uninteresting week were approaching for all concerned in this article. Shipments during the week have been: Rio 451' bags and 37 pressed bales, Santos 1,815 bales and 503 bags, Itajahy 75 bales, London 22 bales and Hamburg 232 bales.

Ceffee market is firm, with buyers offering 11\$500 without much success.

Cereals steady at unchanged quotations and Portugal still reported as a buyer of milho and farinha has also been sold on a small scale for shipment to the Islands. To-day's quotations are milho 6\$500 to 7\$ per bag of 60 kilos. Beans, fersh arrivals of good quality from south quoted 25\$ to 26\$ per bag of 60 kilos; no demand for inferior qualities. Farinha, 7\$ to 8\$500 per bag of 50 kilos, according to zone of production.

Weather has been much finer, although fair showers continue to prevail during the nights.

Freights. There is very little doing and rates generally unchanged. The Plate rate is weak, with last engagements to B. Aires and Montevideo at 2\$500 per bag of 60 kilos for sugar.

Exchange has been steady, with decided inclination to further recovery from the lowest rates of last week. 16th, collection was at 8½d, improving to 8 9-16d, but closed easier at opening rate. 17th, Sunday. 18th, collection at 8½d, with 1-16d better offered after Rio news was received, but there was no desire shown to buy anything. 19th, collection at 8 9-16d, at which it remained all day. 20th, collection at 8 9-16d, but after Rio news rate became firm at 8 5-8d, without any buyers appearing. 21st, Foliday. 22nd, collection at 8 9-16d, giving later 8 5-8d in all tanks, but there is no money. Private paper was reported as sold to banks at 8 13-16d.

RUBBER

the green of breeze negrossissis in the reliber Ansangelia.

the strong before country thish carriers.

Cable Quotations for Hard Fine, London per lb. and Para per kilo:

w. Paggarant ding dapper of	London	Para
large the rost:	. d .	G. Toda Sin
January 3rd, 1920		38200
February 7th, 1920	2 71/4	3\$000
March 6th, 1920	2 61/2	2\$700
April 10th, 1920	2 31/4	2\$750
May 8th, 1920	2 21/2	2\$800
June 5th, 1920	2 11/2	2\$700
July 10th, 1920	1 111/2	2\$600
July 31st, 1920		2\$600
August 7th, 1920	1 101/4	2\$550
September 4th, 1920	1 91/2	2\$600
September 25th, 1920	1 71/4	2\$500
October 2nd, 1920	1 7	28500
October 30th 1920	1 5½	2\$200
November 6th, 1920	1 51/2	2\$100
August 28th, 1920	1 91/2	2\$600
November 27th, 1920	1 41/4	1\$900
December 4th, 1920	. 1 31/2	1\$900
December 11th, 1920	1 21/4	1\$800
January 8th, 1921	1 1	1.\$800
January 15th, 1921	1 11/2	1\$900
January 22nd, 1921	1 034	1\$800
January 29th, 1921	1 01/4	1\$750
February 5th, 1921	1 0%	18700
February 10th, 1921	1 0	1\$650
February 12th, 1921	011 0	1\$750
February 26th, 1921	1 0	1\$650
March 5th, 1921	iti 0	002187-7-7-00-9210000
March 12th, 1921	1 0	18700
March 19th, 1921		18600
March 26th, 1921	0 11/2	1\$600
1 11 0 7 7000	200 200 200	
April 9th, 1921		18600
the second control of the control of		
April 16th, 1921	0 11	1\$600
	0 101/2	
April 30th, 1921	0.10%	2\$000

He W

31.20

A PROPERTY

THE P

THE STATE

The Packing of Rubber. The faulty packing of Brazilian rubber has been a bone of contention between shippers and importers for many years, and still complaints are received. Lately Para rubber has been packed with all kinds of rubbish, so as to add weight to the volume. But this cannot go on indefinitely, and a few hints on packing may be useful to those who wish to avoid further trouble.

The following has been culled from a recent issue of "Tropical Life": -- "Quite a large percentage of shipments have arrived in a broken condition," reports Messrs. Lloyd, Matthew and Carritt, "and in a few instances cases have been missing altogether. Undoubtedly some of the coverings in use at present are too flimsy. The wood is too thin and brittle. The tare is often but 11ib, or 12lb., yet the case was to carry a block of 200lb. of rubber. It is hardly to be wondered at, with the rough handling a case gets cen route, that many require considerable coopering and often have to be entirely replaced. Such coopering is an expensive item, and may easily add 1/2d per lb. to the cost of the rubber. Again, many of these weak cases have arrived with a third iron bank around the centre of the package, the idea being that this will protect the rubber. This is a mistake. The nails holding the band more often than not are driven into the rubber and before the contents can be extracted for sampling and inspection the case has frequently to be broken." When we have urged both our tea and rubber producing friends to use Luralda and Venesta cases, they have spoken of the extra cost. Suraly the cost of these safe and sure packages comes cheaper in the end than those tea-boxes complained of in our October issue and now, throughout the year, by these leading rubber-brokers. Messrs. S. Figgis and Co. also complain, and say: "We are sorry to see that quite a large percentage of the rubber has arrived in cases not sufficiently strong, which entailed fresh expense.» In face of the critical times through which rubber is now passing and will have to face, so serious a drawback (and expense) as faulty cases ought not to be heard of. The loss to the shippers must in the end be far more than the cost of repairs. It must mean that the buyer, to save trouble with transport, will rather pick out the good cases and leave the rest.

COTTON

Raw Cotton. There were no clearances overseas of raw cotton at the ports of Rio and Santos during the week ended 27th April.

—The Pernambuco Market closed on 27th April quiet, with first sorts quoted at 268 per 15 kilos sellers, only, no buyers, unaltered as compared with the previous Wednesday, as against 408 sellers and 388 buyers on 28 April last year.

Entries during the week ended 27 April amounted to 1,300 bags, as against 2,400 bags for the previous week and 2,100 bags for the corresponding week last year, and for the crop, from 1 September to 27 April, 99,500 bags, as against 88,300 bags for the corresponding period last crop. Stocks on 27th April, 22,000 bags, as against 25,400 bags on 20th April and 36,700 bags on 27 April last year.

-The Rio Market closed on 27 April steady, with no enquiry for exports, and prices quoted as follows, per 15 kilos:

II V	27 A	pril, 1921 20	April, 19521	28 April, 1920
Sertões	*******	23\$000-24\$000	24\$000-25\$000	36\$000-37\$500
First sorts		22\$500-23\$000	23\$000-24\$000	34\$000-35\$000
Mediums		20\$000-20\$500	20\\$000-20\\$500	31\$000-32\$500
Paulista	*****	nominal	nominal	33\$000-34\$000
-The	moveme	nt at Rio do L	anning for the r	roals and a orth

—The movement at Rio de Janeiro for the week ended 27th April, in bales, was as follows:—

Stocks on 20th April, 1921	25,679
Entrie during the week	1,005
Available	26,684
Clearances during the same week	1,839
Stocks on 27th April, 1921	24,845
Ditto, 28th April, 1920	49,525

For the month to 27th April, entries amounted to 5,436 bales and deliveries to 10,527 bales.

—The S. Paulo Market closed on 27th April with raw nominal as against at 29\$ per 15 kilos for S. Paulo good, and 28\$ ditto common, on the previous Wednesday, and 44\$500 for common only on 28 April last year.

-S. Paulo common options were quoted on the same date as follows, per 15 kilos:—

		27 April, 1921		20 Ap	20 April, 1921		28 April, 1920	
		Buyers	Sellers	Buyers	Sellers	Buyers	Sellers	
April		_	-	30\$700	32\$000	10-	_	
May		298000	30\$400	31\$600	32\$200	46\$200	46\$800	
June		30\$600	31\$200	32\$700	33\$000	46\$900	47\$300	
July		30\$800	31\$000	31\$700	32\$400	47\$800	48\$000	
August		30\$600	31\$000	31\$850	32\$400	48\$1'00	48\$400	
Septemb	er	30\$500	-	31\$650	32\$300	48\$500	48\$900	

-The Liverpool Market ruled on 27th April steady, at the following prices, per lb:-

27	April, 21	·20 April, 21	28 April, '20
Pernambuco and Maceió fair	7.80d	7.71d	31.76d
American fully middling, spo	t 8.17d	7.96d	27.51d
Ditto, May options	7.99d	7.84d	25.06d
Ditto, August	8.36d	8.18d	24.66d

-The New Yor Market closed on 27th April steady, at following prices, per lb.:-

	*	>		April,'21	20 April,'21	28 April,'20	
American	futures,	May		12.11e	11.92c	40.35c	
Ditto, Oct	tober			13.28e	12.10e	35.31c	

SUGAR

Clearances overseas of Sugar at the ports of Rio and Santos during the week ended 27 April, in bags of 60 kilos, were as follows:—

From Rio de Janeiro:—April 15, s.s. Somme, London, Barbosa Albuquerque & Co, 3,000 bags, valued at £5,922.

Bahia Clearances:—April 16, s.s. Andes, 1,500 bags to Montevideo and 7,000 bags to Buenos Aires.

-The Pernambuco Market closed on 27 April quiet, with prices quoted as follows, per 15 kilos:—Usinas, superior, 9\$900 to 10\$900; crystals, 8\$300 to 9\$300; third sort, 6\$300 to 7\$000; somenos 5\$300 to 6\$000; brutos seccos, 4\$000 to 4\$200; against usinas superior, 10\$900 to 11\$900; crystals, 9\$000 to 10\$; 3rd sort, 7\$400 to 7\$600; somenos, 6\$ to 6\$600; brutos seccos, 4\$ to 4\$500, on the previous Wednesday.

-The movement at Pernambuco for the week ended 27 April, in bags of 60 kilos, was as follows:-

Stocks on 20th April, 1921 Entries during the week	464,900 83,200
Available Deliveries during the same week	548,100 134,800
Stocks on 27th April, 1921 Ditto, 28th April, 1920	413,300 266,600

For the crop to 27 April, 1921, entries amounted to 2,555,306 bags, as against 1,486,700 bags for the corresponding period last crop.

—The Rio Market closed on 27th April weak, with no enquiry for export and prices quoted as follows, per kilo: White crystals \$760 to \$820; white, 3rd sorts, \$760 to \$800; 2nd jac, \$620 to \$640; demeraras, \$600 to \$640; mascavinho, \$560 to \$620; mascavo, \$420 to \$480; as against \$760 to \$820, \$760 to \$780, \$640 to \$650, \$600 to \$640, \$560 to \$620 and \$420 to \$480 respectively on the previous Wednesday.

The movement at Rio de Janeiro for the week er April, in bags of 60 kilos, was as follows:—	ided 27th
Stocks on 20th April, 1921	165,931
Entries during the week	1,855
Available	7.07.704
Clearances during the same 1	167.786
Clearances during the same week	17,533
Stocks on 27 April, 1921'	
Ditto, 28th April, 1920	83,911
* # 1-1200000000000000000000000000000000000	00,011

—The S. Paulo Market closed on 27th April with raw spot quiet at 55\$ per bag of 60 kilos for S. Paulo, Pernambuco, Maceió and Campos good, crystals, as against 56\$ on the previous Wednesday; ditto, good not quoted; somenos, good, 43\$ against 43\$ to 44\$; mascavo, 32\$, unaltered.

Crystal options closed also weak at following prices, per 60 kilos: May, 51\$ buyers and 51\$700 sellers; June, 49\$600 and 50\$200 respectively; July 47\$000 to 48\$000; August, 45\$600 to 47\$; and Sept, 44\$500 to 46\$000.

BEANS

There were no clearances overseas of Beans at the ports of Rio and Santos during the week ended 27 April.

RICE

Clearances overseas of Rice at the ports of Rio and Santos during the week ended 27 April, in bags of 60 kilos, were as follows:—

From Santos:—April 25, s.s. Sirrah, Hamburg, A. Tromel & Co, 1,500 bags, valued at £2,821.

MANDIOCA MEAL

There were no clearances overseas of mandioca meal at the ports of Rio and Santos during the week ended 27 April.

COCOA

Clearances overseas of Cocoa at the ports of Rio and Bahia, during the week ended April 27, in bags of 60 kilos, were as follows:—

From Bahia:—April 19, s.s. Alu Mendi, Hamburg, 2,500 bags, valued at £5,290.

MEAT

Clearances overseas of Frozen and Chilled Meat, Pork and Offal at the ports of Rio and Santos during the week ended 27th April, in tons of 1,000 kilos, were as follows:—

From Santos:—April 22, s.s. Aml. Troude, Dakar for orders, Cia. Armour do Brasil (20,021qts.) 1,186 tons, valued at £50,621.

British and Argentine Meat Co. The report of the British and Argentine Meat Co. for the past year shows that profits, though not up to the high level of 1919, are still considerably above the average. The net profit for the year amounted to £454,200, as against £563,700 for 1919 and £66,100 for 1914. The dividend on the ordinary shares has been maintained at 12½ per cent ever since 1915. In 1914 there was no dividend paid. The preference shares in respect of their participating rights, again receive 3 per cent, making 8½ per cent for the year.

HIDES

Clearances overseas of Dry and Salted Hides at the ports of Rio and Santos in units and tons of 1,000 kilos, during the week ended 27 April, were as follows:—

From Santos:—April 25, s.s. Sirrah, Hamburg, Theodor Wille & Co. (5,940 dry hides) 70 tons, valued at £5,161.

LARD

There were no clearances overseas of Lard at the ports of Rio and Santos during the week ended April 27th.

MANGANESE

Clearances overseas of Manganese Ore at the ports of Rio and Bahia during the week ended April 27th, in tons of 1,000 kilos, were as follows:—

From Rio de Janeiro: April 25, s.s. Aeolus, Buenos Aires, Carlos Wigg, 11 tons, valued at £43.

TOBACCO

Clearances overseas of Leaf Tobacco at the ports of Rio, Santos and Bahia during the week ended April 27th, in tons of

From Bahia:—April 17, s.s. Sierra Ventana, Bordea.ix, (2,207 bales), 159 tons; April 22, Fort de Souville, Dunkerque, (6,754 bales) 484 tons; April 20, Ango, Buenos Aires, (2,200 bales) 152 tons; Alxen Mendi, B. Aires, (1,875 bales) 132 tons; total Bahia, (13,036 bales) 927 tons, valued at £48,955.

From Rio de Janeiro:—April 22, s.s. Campeiro, Genoa, Sylvio Campestrini (1,095 bales) 79 tons, valued at £5,938.

CLEARANCES OF SUNDRY PRODUCE.

Bananas from Santos, in bunches:—April 23, s.s. Springburn, Montevideo, 1,769; April 25, s.s. S. Paulo, B. Aires, 49,470; April 23, s.s. Wardha, B. Aires, 15,000; total for week, 66,239; total, 1 Jan. to 27 April, 1921, 678,035 bunches, all for the Plate.

COAL

Total Weekly Coal Production (U.K.)

192	On the selfere	1920	11:1
January 3rd	3,494,603	August 14th	4,595,200
January 10th	4,540,723	August 21st	4,697,200
January 17th	4,902,906	August 28th	4,590,600
January 24th	4,851,521	Sept. 4th	4,750.900
January 31st	4,866,066	Sept. 11th	4,606,800-
February 7th	4,846,167	Sept. 18th	4,692,900
February 14th	4,897,311	Sept. 25th	4,834,000
February 21st	4,855,845	October 2nd	4,702,800
February 28th	4,835,928	October 9th	4,713,100
March 6th	4,852,427	October 16th	4,611,600
March 13th	4,900,640	October 23rd	12,500
March 20th	4,872,642	October 30th	4.100
March 27th	4,879,192	November 6th	756,300
April 3ra	3,979,747	November 13th	4,775,600
April 10th	3,337,793	November 20th	5,210.700
April 17th	4,833,072	November 27th	5,176,500
April 24th	4,989,666	December 4th	5,176,200
May 1st	4,564,564	December 11th	5,205,400
May 8th	4,674,302	December 18th	5,307,000
May 15th	4,860,668	December 25th	4,541,600
May 22nd	4,830,707	January 1st, 1921	3,263,100
May 29th	3,199,947	January 8th	4,344,500
June 5th	4,718,183	January 15th	4,897,700
June 12th	4,769,824	January 22nd	4,691,600
June 19th	4.873,737	January 29th	4.606,700
June 26th	4,685.524	February 5th	4,418,200
July 3rd	4,734,651	February 12th	4,345,400
July 10th	4.676.528	February 19th	4,284,100
July 17th	4,665,546	February 26th	4,321,400
July 24th	4.284 419	March 5th	4,259,060
July 31st	4,565,200	March 12th	4.275,800
August 7th	3,086,700	ON THE STATE OF STATE	CHEZ CHOKEL
	Herio Colombia		DAY CEASE LESS STORY

SHIPPING

The Freight Market has been extremely dull all the past week, with cargo as scarce as ever. The recent holidays were welcomed by all shipping men, the majority of whom journeyed to more congenial climes. In fact, as far as cargo is concerned, shipping offices could easily curtail office hours, for business is absolutely stagnant.

Freight rates for the the United States are unaltered at 60c, but by no means firm. For Europe, there has been no change in rates, which are low and weak. So far outsiders have not made much of a showing, but may appear at any moment. Regular lines, however, are up in arms and will fight the black-legs to the bitter end. The rates quoted are nominal, as they depend on what cargo is offering.

There is a rumour at Santos that a big deal in coffee has been made for shipment to Europe; if this is true an improvement in the European market is probable. The rumour has not yet been confirmed, but there is no smoke without fire!

The Pernambuco market is again very quiet, but some further shipments for the Plate and possibly Europe are expected to be made during the current month.

The Bahia markt is dead, cargo being very scarce.

—With reference to the remarks in our last issue regarding the prohibition of landing at this port of passengres or crew in transit to the Plate, we now gather that our southern neighbours have got cold feet and not water on the brain, as stated.

It appears that the Argentine and Uruguayan authorities got frightened over the outbreak of the so-called rinderpest in a few districts of S. Paulo-hundreds of kilometres from Rio-and have declared that steamers touching Brazilian ports must go into quarantine. This disease has only affected cattle and has been circumscribed to the infected area in S. Paulo. It is strange that the Plate authorities should look askance on this city, seeing that not a single beast has been infected in any idstrict within 700 kilometres of Rio. Presumably our southern neighbours do not give us the credit of rudimentary hygiene, whereas in truth we could give them all points! Shipping Companies have been intimated by the Plate authorities not to allow southbound steamers to go alongside. They likewise advise that no passengers, animals or cargo should be taken at this port or Santos for the Plate. Ships must likewise have a Brazilian Government certificate, viséd by the Argentine and Uruguayan Consuls respectively, to the effect that the ship and River Plate passengers did not come into contact with the shore.

Shipping companies, however, are not refusing passengers in expectancy of a more common-sense attitude by the Plate authorities. Later advices recommend the refusal of cargo inclusive of bananas, pet animals and property of passengers as a precaution; coffee and sugar are excepted from the list of prohibitions.

—In spite of strikes at both terminal ports, the Royal Mail are continuing their passenger service as usual. Though such difficulties cause delay, one by one they are overcome and shortly it is hoped things will be normal. The R.M.S.P. considers it the better plan to study passengers first, and are therefore refusing to carry cargo for the Plate—in case in infectious disease such as "housemaid's knee" breaks out here while the ship is en route southward. It is a consideration we are certain passengers will appreciate.

—An attempt is to be made to salve the Lloyd Brasileiro s.s. Uberaba, on the rocks 80 miles from Maranhão. The Dutch firm Julius von Shosten have undertaken the job and their engineer who made an inspection late last week is very optimistic.

-Houlder Bros & Co.-Canonesa, sailed 28 April for Liver-

—Prince Line (Houlder Bros. & Co, Agents.)—Glenaffric, left Para 28 April for Santos and Plate; Manchurian Prince, loads Santos and Rio for New York mid May; Grecian Prince, left Newport News 25 April southwards; Glendevon, sailed 22nd April for New Orleans and New York.

Pacific Argentine Brazil Line (Houlder Bros. & Co., Agents)

—West Notus, left San Francisco, Cal, 17 April, outward via
Panama Canal; loads for Valparaiso, San Francisco, Cal, and
other North Pacific U.S. ports.

—Sota & Aznar Line (Houlder Bros. & Co., Agents).—Atxeri Mendi, discharging at Rio; Jata Mendi, due Rio 23 May, loads for Bilbao and Hamburg; Urko Mendi, left Bilbao 23 April for Brazil and Plate; Alu Mendi, left Bahia 19 April for Bilbao and Hamburg.

Royal Mail Movement.—Darro, leaves Liverpool 20 May outwards; Highland Piper, left Rio 26 April for Plate; Highland loading at Rio, due to sail 5 May; Suevier, loads Rio 15 May for wards; Marathon, leaves Liverpool 19 May on Straits route, and Miltiades leaves Liverpool 16 June ditto; Nictheroy, left London 27 April for Brazil and Plate; Samber, left Rio 28 April for Santos.

Lamport and Holt.—Phidias, from Santos, arrived Rio 29 April and sailed 30 April for New Orleans; Socrates, from New York, arrived Rio 30 April, proceeds to Plate; Thespis, sailed for Bahia and Rotterdam 5 May; Romney, arrives Rio 4 May en route for Liverpool; Raphael arrives Rio 5 May from Liverpool; Vasari, due to leave New York 7 Map for Brazli and Plate, due Rio 24 May.

—Johnson Line.—San Francisco, arrived Rio 3 May from Gothemburg; Valparaiso, expected Rio 20 May from Gothenburg; Avesta, left Bahia 27 April for Sweden and Finland; Lima, loads Rio about 15 May homeward; Kronp. Margareta, expected to load Rio mid June for Sweden and Finland.

—S. Stray & Co.—Barque Sowlen left Pernambuco 28 April, due Rio 9 May. s.s. Stovillen arrived Rio 4 May from Philadelphia with coal.

—Royal Lloyd Belge.—Cambrier discharging at Rio; Flandier loading at Rio, due to sail 5 May; Suevier, loads Rio 15 May for Antwerp and Hamburg; Algerier, due Rio 25 May.

—Skogland Line.—Skogland, arrived Rio 1 May en route for Plate; Torlak Skogland, due Rio 7 May; Waldemar Skogland, due Pernambuco 10 May; Laura Skogland, sails from Hamburg 7 May outward; Solveig Skogland, loading in England for Pernambuco; Marget Skogland, discharging at Hamburg; Grontoft, under repairs at Hamburg.

-Fredrik Englehart-Rio de la Plaia, due mid May from

—José Constante & Co.—Porto, due 4 May and will sail same day for Europe.

—E. Johnston & Co.—Winnibago, discharging at Rio; Amsterdijk, at Rio; Jethou, loads for New York mid May.

The cable-ship "All America" is now being built in England for All America Cables, Inc., and when completed, a few months hence, will be stationed at New York to tend existing and proposed cables. The new cable ship measures 270 x 37 x 24.9 ft. and is a twinscrew vessel fitted to burn oil fuel, with a speed of 11 knots. The cable tanks have a capacity of 14,000 cu. ft. The company's cable ship "Relay", now stationed at New York, will be sent to Galveston upon arrival of the "All America". The "Guardian" will remain at Callao, where she has been stationed some years.

February Shipping Movement in U.K. The following table shows, for the United Kingdom as a whole (including the Isle of Man), the net registered tonnage of vessels arriving and departing, with cargoes or in ballast, in the month of February, 1921:—

A SERVED IN THE PROPERTY OF		Arived	a the quite	Departed.
Foreign Trade Coasting Trade	No. 3,953 11,492	Tons net. 4,866,381 3,253,139	No. 3,866 11,398	Tons. net. 4,809,840 3,258,598
Total	15,445	8,119,520	15,264	8,068,438

In these figures a vessel is recorded at each port of call. The tonnage of vessels arriving in February was 289,983 tons per day against 262,205 tons in January, and the tonnage of vessels departing was 288,158 tons against 279,219 tons.

BELMIRO RODRIGUES & CO.

COAL IMPORTERS & BUNKERING CONTRACTORS

BEST GRADES OF STEAMSHIP FUEL

FAIRMONT COAL for Gas making, Locomotive fuel and general Steam purposes

COKE for General Foundry and Furnace purposes

CARDIFF, POCAHONTAS AND DOMESTIC COALS.

THE BRAZILIAN GOVERNMENT, RAILWAYS, FACTORIES, AND STEAMSHIP COMPANIES

TUG BOATS AND LIGHTERS FOR ALL PURPOSES.

STEAMERS SUPLIED WITH FRESH BUNKER COAL

GENERAL OFFICE: 33, RUA 1º DE MARÇO, 33

CABLE ADDRESS: "BELMIRO" DED P. O. BOX 752

CODES: Western Union, General Tel. Code, Bentley's,
A. B. C. 5th. (improved), A. I. Ribeiro and Private.

RIO DE JANEIRO

Entries of Vessels at the Port of Santos, Three Months,

January to	March:	3 1 0 P. CO			11 5
		Number		T	ons
11	4.11	1920	1921	1920	1921
Brazilian	******	228	168	187,340	145,646
Argentine		5		2,229	
Danish		1	4	2,864	8,930
French	*****************	25	20	106,744	81,027
Spanish		4	9	8,616	24,478
Dutch	**************	10	14	47,868	91,538
British		71	60	299,445	285,538
Italian		26	30 .	87,217	98,510
Japonese		5	- 7	18,806	23,553
American		28	51	92,153	182,421
Norwegian	***********	10	17	24,818	35,694
Swedish	*********	7	4	16,181	9,219
Sundry	•••••	7	6	13,352	17,642
10	Totaes	427	390	907 633	1 004 196

1,004,196 VESSELS ARRIVING AT THE PORT OF RIO DE JANEIRO. During the week ended April 28th, 1921. 20-DRYDEN, British s.s., 3699 tons, from Rosario 20-AVESTA, Swedish s.s, 737 tons, from Gothemburg 20-COLATE, American s.s, 4385 tons, from London 20-ARAGUAYA, British s.s, 6485 tons, from B. Aires 20-VALDIVIA, French ss., 4356 tons, from B. Aires 20-S. PAULO, Norwegian s.s, 2430 tons, from Christainia 20-WEST NOSSKA, American ss., 3438 tons, from Rosario 22-RIO MACANHAN, Brazilian s.s, 323 tons, from P. Alegre 22-ITAPURA, Brazilian s.s, 926 tons, from Potro Alegre 22-GLAMORGANSHIRE, British s.s., 5045 tons, from Santos 22-PIAUHY, Brazilian s.s, 425 tons, from Santos 22-GLENDEVON, British s.s, 2656 tons, from Rio Grande 22-GOYAZ, Brazilian s.s, 790 tons, from Santos 22-AEOLUS, American s.s, 5990 tons, from New York 22-NESKAMING, American s.s, 3800 tons, from Rosario 22-NORAVIA ERIDGE, American ss., 2174 tons, for Rosario 23-ITAUBA, Brazilian s.s, 825 tons, from Porto Alegre 23-ITABERA, Brazilian s.s, 927 tons, from Mossoro 23-AN. SAVOIA II, Italian s.s, 3213 tons, from Genoa 23-LOUZENZEM, German s.s, 1932 tons, from Hamburg 23-INDEPENDENCE HALL, Amer. s.s, 3076 tons, from B. Bl. 23-LORRAINE CROSS, Amer. s.s, 3191 tons, from New Orelans 25'-LAGUNA, Brazilian s.s, 300 tons, from Laguna 25-IRIS, Brazilian ss., 887 tons, from Antonina 25-ITAPOAN, Brazilian s.s, 512 tons, from Santos 25-CEARA, Brazilian s.s, 1185 tons, from Para 25-STEPHEN, British s.s, 2788 tons, from New York 25-VESTRIS, British ss., 6622 tons, from B. Aires 25—SANTA CLARA, American s.s, 1668 tons, from B. Aires 25—HURON, American s.s, 6240 tons, from Montevideo 25-LUTETIA, French s.s, 5598 tons, from B. Aires 25-ANGO, French s.s, 4625 tons, from Hamburg 25-GELRIA, Dutch s.s, 8520 tons, from Amsterdam 25—ALEXRI MENDI, Spanish ss., 2149 tons, from Hamburg 25—AQUITAINE, French s.s, 1988 tons, from Marseilles 25—A. TROUDE, French s.s, 3573 tons, from B. Aires 25-PENNSYLVÁNIA, Danish ss., 2386 tons, from B. Elanca 26-SAMBRE, British s.s, 3216 tons, from Middlesbrough

26-ORKILD, Danish s.s, 1178 tons, for Aalborg

26—HIGHLAND PIPER, British s.s, 4727 tons, from London 27—SERRAK, Dutch s.s, 2140 tons, from Santos 27—HELENA, Brazilian s.s, 120 tons, from Ponta Areia 27—CURVELLO, Brazilian s.s, 3876 tons, from Santos

VESSELS SAILING FROM THE PORT OF RIO DE JANEIRO.

27-ITAGIBA, Brazilian s.s, 927 tons, from Porto Alegre

During the week ended April 28th, 1921. 20-MANAOS, Erazilian s.s, 651 tons for Manaos 20-JAGUARIBE, Brazilian s.s, 1003 tons, for Recife 20-ITAPUHY, Brazilian s.s, 926 tons, for Porto Alegre 20—CAMPEIRO, Brazilian s.s, 1374 tons, for Genoa 20-AVESTA, Swedish s.s., 738 tons, for Helsingfors 20-GLENDEVON, British ss., 2656 tons, for New York 20-VALDIVIA, French s.s, 4335 tons, for Marseilles 20-NASHAMING, American s.s., 3800 tons, for St. Vincent 20-ARDONYE, British s.s, 2749 tons, for Hamburg 21-WEST MEILSON, Amer. s.s, 3438 tons, for Gothemburg 22-JOSE ROSES, Brazilian s.s, 200 tons, for S. Francisco 22-MINAS GERAES, Brazilian s.s, 1643 tons, for B. Aires 22-GLAMORGANSHIRE, British s.s, 5045 tons, for Lonron 22—ITASSUCE, Brazilian s.s, 926 tons, for Macau 22—ITAPURA, Brazilian ss., 926 tons, for Macau 22-G. LARRÍNAGA, British s.s, 2972 tons, for St. Lucia 22-S. PAULO, Brazilian s.s, 2413 tons, for B. Aires 22-EGYPT MARU, Japanese s.s, 4800 tons, for Montevideo 22-A. TROUDE, French s,s. 3573 tons, for Havre 22—LUTETIA, French s.s, 5681 tons ,for Bordeaux 22—MORANA BRIDGE, Amer. s.s, 2174 tons, for New York 22-INDEPENDENCE HALL, Amer. ss., 3076 tons, for Las Pal. 22-GELRIA, Dutch s.s, 8520 tons, for Buenos Aires 23-MOSSORO, Brazilian s.s, 924 tons, for Para 23-ITABERA, Brazilian s.s., 926 tons, for Porto Alegre 23-HURON, American s.s, 6240 tons, for New York 23-PENSYLVANIA, Danish s.s, 2385 tons, for Copenhagen 23-LORRAINE BROSS, Amer. s.s, 3124 tons, for B. Aires 25-ITAPOAN, Brazilian s.s, 512 tons, for Santos 25-RIO MACANHAN, Braz. s.s, 323 tons, for Porto Alegre 25-VESTRIS, British ss., 6622 tons ,for New York 25-AN. SAVOIA II, Italian s.s, 3213 tons, for B. Aires 25-HIGHLAND PIPER, British s.s, 4727 tons, for B. Aires 25-LALANDE, British s.s, 4635 tons, for Rio Grande 25—BYRON, British s.s, 2526 tons, for New York 26—GOYAZ, Brazilian s.s, 6903 tons, for Ceara 26-ORKILD, Danish s.s, 1128 tons, for B. Aires 26—SAMERE, British s.s, 7260 tons, for Santos 26—PRIMERO, Argentine s.s, 1199 tons, for Paranagua 26-CAMOENS, British s.s, 6102 tons, for Liverpool 27-SIRRAH, Dutch s.s, 2141 tons, for Hamburg 27-ITAUBA, Brazilian s.s, 869 tons, for Porto Alegre 27-ASSINING American s.s. 2960 tons, for New York 27-STEPHEN, British s.s, 2798 tons, for Porto Alegre 27—AQUITAINE, French s.s, 1988 tons, for Rosario 27—MAGDALA, Panish s.s, 2202 tons, for B. Aires 27—LEVNET, British s.s, 2065 tons, for St. Vincent 27-GONZENHEIM, German s.s., 1700 tons, for Santos 27-CRAMOND, British s.s, 1848 tons, for Hampton Roads

VESSELS ARRIVING AT THE PORT OF SANTOS.

During the week ended April 28th, 1921.

20—FLAMENGO, Brazilian s.s, 288 tons, from Rio

20—MEHANNO, American s.s, 4363 tons, from Philadelphia

20—ANDES, British s.s, 9480 tons, from Southampton

20—CAITHNESS, British s.s, 2504 tons, from Mexico

21—AVARE, Brazilian ss., 4952 tons, from Naples

22-AMAZONAS, Brazilian s.s., 927 tons, from Maceio 22-ITAPUHY, Brazilian s.s., 926 tons, from Rio 22-FIDELENSE, Brazilian s.s, 235 tons, from Laguna 22-ITAUBA, Brazilian s.s. 825 tons, from Porto Alegre 22-JETHOU, Norwegian s.s, 2701 tons, frrom Buenos Aires 23-LAGUNA, Brazilian s.s, 300 tons, fro mLaguna 23-HURON, American s.s, 6240 tons, from Montevideo 23-S. PAULO, Norwegian s.s, 241'3 tons, from Christiania 24-MINAS GERAES, Brazilian ss., 1643 tons, from Rio 24-CARANGOLA, Brazilian s.s, 226 tons, from Laguna 24-ITAPUCA, Brazilian s.s, 869 tons, rfom Porto Alegre 24-GELRIA, Dutch s.s, 8520 tons, from Amsterdam 25-LUCANIA, Brazilian s.s, 207 tons, from Itajahy 25-OYAPOUK, Brazilian s.s, 192 tons, from Guaratuba 25-ITABERA, Brazilian s.s, 927 tons, from Mossoro 25-ZELKA, Brazilian s.s., 291 tons, from Rio Grande 25-ARACATY, Brazilian s.s, 531 tons, from Recife 26-ITAGIBA, Brazilian s.s, 927 ons, from Porro Aregre 26-SIRIO, Brazilian s.s, 554 ons, from Rio Grande 26-LORRAINE CROSS, American s.s, 3124 tons, for N. Orleans 26-FLANDIER, British s.s, 2631 tons, from B. Aires

VESSELS SAILING FROM THE PORT OF SANTOS

During the week ended April 28th, 1921.

20—ITAPERUNA, Brazilian s.s, 613 tons, for Pelotas

20—PIAUHY, Brazilian s.s, 425 tons, for Recife

20—IBIAPABA, Brazilian s.s, 882 tons, for Porto Alegre

20—GLENDEVON, British s.s, 2656 tons, for New Orleans

20—S. P. SPALDING, Amer. s.s, 4361 tons, for Bahia

20—BROOKVALE, British s.s, 1786 tons, for B. Aires

20—GLAMORGANSHIRE, British s.s, 5045 tons, for London

20—ANDES, British s.s, 9480 tons, for B. Aires

21-CAITHNESS, British s.s., 2504 tons, for Rio Grande 22-A. TROUDE, French s.s, 3572 tons, for Havre 22-SWINBURN. British s.s, 2795 tons, for B. Aires 22-MANCHURIAN PRINCE, British s.s., 3282 tons, for B. Aires 22-PENNSYLVANIA, Danish s.s., 2385 tons, for Copenhagen 22—ITAPOAN, Brazilian s.s, 512 tons, for Rio 22—ITAPUHY, Brazilian s.s, 926 tons, for Porto Alegre 22—ITAITUBA, Brazilian s.s., 825 tons, for Rio 23—LAGUNA, Brazilian s.s., 300 tons, for Rio 23—FLAMENGO, Brazilian s.s., 288 tons, for Paranagua 23—AQUITAINE, Freench s.s., 1988 tons, for Marseilles 23'—BROWNING, British ss., 3149 tons, for Rio Grande 23-WARDHA, Italian s.s, 2494 tons, for B. Aires 23-MEFIANNO, American s.s. 4363 tons, for B. Aires 23-HURON, American s.s, 6240 tons, for New York 23—S. PAULO, Norwegian s.s, 2413 tons, for Buenos Aires 24—GELRIA, Dutch s.s, 8520 tons, for Buenos Aires 25—MINAS GERAES, Brazilian s.s, 2643 tons, for Buenos Aires 25—SACHSENWALD, German s.s, 2869 tons, for B. Aires 25—HIGHLAN STAE, British s.s, 2743 tons, for B. Aires 25—HOLLAND, MALL, Japanese s.s. 4966 tons, for Bessylvens, for 25-HOLLAND MARU. Japanese s.s, 4266 tons, for Rosario 25-SIRRAH, Dutch s.s, 2140 tons, for Hamburg 25-CURVELLO, Erazilian s s, 3967 tons, for New York 25-ITAEERA, Brazilian s.s., 927 tous, for Porto Alegre 25-OYAPOCK Brazilian s.s., ! tens, for Rio 26-FIDELENSE, Brazilian s.s., 225 tens, for Laguna 26-ITAPUCA, Brazilian s.s., 369 tons for Rio 26-ITAGIBA, Brazilian s.s., 927 tons, for Rio 27-SIRIO, Brazilian s.s, 554 tons, for Rio 27-LUCANIA, Brazilian s.s, 207 tons, for Rio 27-AGUIA, Brazilian s.s., 202 tons, for Florianopolis 27—ZILKA, Brazilian ss., 291 tons, for Rio 27-AMAZONAS, Brazilian s.s, 927 tons, for Paranagua 28-PHIDIAS, British s.s., 3564 tons, for New Orleans

TO MEET THE SHRINKAGE OF YOUR STAFF

WHAT A MACHINE CUN IS TO AN ARMY THE LOOSE
LEAF LEDGER IS TO THE OFFICE — IT HOLDS THE LINE
WITH FEWER MEN

The Loose Leaf Ledger simplifies book-keeping, and saves so much time that it goes far to make up for the shortage of clerical labour. It relieves the pressure on your trained staff and enables the new helpers to become efficient more rapidly.

Instal the Loose Leaf Ledger and at one stroke you do away with all the needless reopening of accounts, the multiplicity of books, the interruptions due to blank pages and dead matter, which waste time and create work when accounts are kept in bound volumes.

Business firms—great and small—which have once given the Loose Leaf Ledger System a trial show their satisfaction with the results it gives by repeat orders—that is the proof of efficiency.



THERE ARE HUNDREDS OF OUR LOOSE LEAF LEDGERS AND TRANSFERS IN USE ALL OVER BRAZIL

Ask for our Illustrated Loose Leaf Ledger Catalogue

The Loose Leaf System can substitute the bound book in every branch of business.

PARTICULARS GLADLY FURNISHED BY

Imprensa Ingleza

RUA CAMERINO 61-75 - CAIXA DO CORREIO 1521 - Telep. Norte 1966-RIO DE JANEIRO

SOLE MANUFACTURERS IN BRAZIL