2008 Summary Report – Wildlife Strikes to Canadian Aircraft

1.1 How This Report is Organized

This report provides a summary of Canadian wildlife strike statistics for 2008. It is intended for the use of all stakeholders involved with Airport Bird and Mammal Control Programs. Included in this group are pilots, airfield staff, airline maintenance personnel, airport managers, and Transport Canada staff. The information contained in this edition reflects the 2008 situation only, and therefore may differ from established trends.

It should be noted that Wildlife Strike incidents are reported from four major sources, each with a different emphasis. A large portion of the information is derived from Canada's major international airports, and therefore reflects wildlife strikes for transport aircraft, and within these, mostly commercial airlines. These sources are:

- i. **Pilot Reports:** These reports are completed by private and commercial pilots in one of several formats. They are submitted voluntarily and regularly by most airline pilots and emphasize aircraft and flight parameters at the time of a strike.
- ii. **Department of National Defense Reports:** Pilots of all DND aircraft and Air Traffic Services personnel are required to complete and submit reports of wildlife strikes. They use forms similar to those used by civilian pilots, but submit them to DND. This information is then forwarded to Transport Canada for incorporation into this report.
- iii. **Airline Headquarters Reports:** Airlines submit summaries of wildlife strike incidents to Transport Canada on a voluntary basis. These reports emphasize aircraft damage, repair costs, and the operational effects of wildlife strikes.
- iv. **Airport Site Reports:** Canadian airport operators are required to submit reports on all wildlife incidents that occur at their sites. These reports are submitted to Transport Canada on an annual basis or throughout the year.

Wildlife strikes are often reported through more than one source. When this occurs, specific information from the different sources is combined into a single incident report. The result is a more complete description of wildlife strike incidents. Once reviewed by Transport Canada, strike data are entered into a database information system for record keeping and analysis. This original data can include:

- Kind of bird or mammal
- Time of occurrence
- Phase of flight
- Aircraft struck
- Altitude of strike
- Aircraft operator
- Date of occurrence
- Sky conditions
- Aircraft damage
- Effect on flight
- Parts damaged
- Airport

1.2 2008 Highlights

This report is organized into four major sections:

- i. Section 1: Introduction
- ii. **Section 2: Overall 2008 Wildlife Strike Information** a general overview of the Canadian wildlife strike situation, including strikes which involved either military or civilian aircraft, in Canada or abroad.
- iii. **Section 3: Wildlife Incidents at Canadian Airports** key aspects of the wildlife strike situation as they apply to Canadian airports, from national to local perspectives.
- iv. **Section 4: Wildlife Incidents Involving Military Aircraft** a focus on the segment of wildlife strikes involving Canadian military aircraft.

Note: The following points should be kept in mind when reviewing the information in this report:

- The summary report has been generated from wildlife strike reports and for all practical reasons provides a reasonably clear description of the 2008 wildlife strike situation. However, there is no way of knowing precisely how many strikes go unreported, or how they may or may not affect information in this report.
- The total number of reported bird strikes has decreased from the calendar years 2007 to 2008 with 1324 strikes reported in 2007 and 1230 strikes reported during 2008.
- The definition of a bird strike, as agreed to by the Bird Strike Committee Canada, is as follows:

A bird strike is deemed to have occurred whenever:

- o A pilot reports a bird strike;
- Aircraft maintenance personnel identify damage to an aircraft as having been caused by a bird strike;
- o Personnel on the ground report seeing an aircraft strike one or more birds; or
- Bird remains, whether whole or in part, are found on an airside pavement area or within 200 feet of a runway, unless another reason for the bird's death is identified.
- A total of 1,230 bird strikes were reported to the Aerodromes and Air Navigation Branch in 2008. Of these, 1,202 occurred at Canadian sites and 18 occurred in the United States of America.
- A total of 11 mammal strikes were reported. The type of mammal that was struck most often was the raccoon (27%).
- Of the incidents reported, 626 did not identify a bird. The types of bird most often struck were shorebirds (19%), followed by perching birds (Y) (9.2%), perching birds (Z) (7.3%), and hawks and eagles (5.4%).
- The month with the highest number of bird strikes was August (19.9%), followed by July (15.4%), and September (14.2%). The time of day in which the most incidents occurred was between 7:00am to 7:00pm. The time with the most amounts of strikes was at 8am (7.2%).

- Fourteen percent of incidents with a reported altitude occurred at ground level and seven percent occurred between 1 and 200 feet AGL. Seventy-one percent did not report strike altitude.
- Thirty percent of the incidents with a reported phase of flight occurred during landing. Twenty-nine percent of incidents with a reported phase of flight occurred during takeoff.
- The aircraft most involved in strikes, irrespective of the number of aircraft movements were Boeing B-737-700 (7.7%), Bombardier CRJ 100/200 (5.2%), and De Havilland DCH-8/300 (5%). Just over three percent (3.2%) of reported incidents did not report the aircraft model.
- The parts of the aircraft most often struck were the wings, windshield, and nose.
- Fifty percent of all strikes to the tail resulted in damage; Thirty-six percent of all strikes to the engines resulted in damage; and Eighteen percent of all strikes to the wings resulted in damage.

Note: This report is based on wildlife strike data supplied to Transport Canada by the various sources listed in the introduction, and therefore reflects the nature of the information furnished as well as the interpretation provided by the individuals who prepared the strike report.

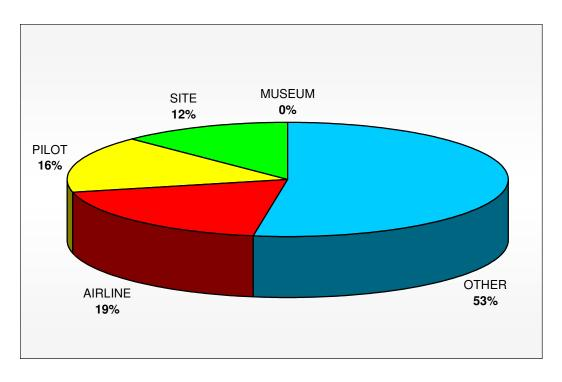
2.0 Overall Bird Strike Information

2.1a Number of Reported Bird Strikes to Canadian Aircraft

Location	# Of Strikes	% Of Total Strikes
Canada	1202	97.7%
United States	18	1.5%
Foreign	10	0.8%
Unknown		
TOTAL	1230	100%

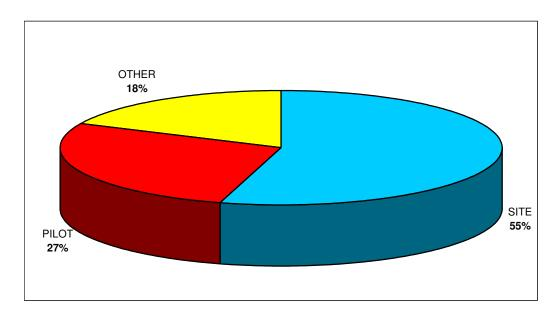
^{*} Near misses and mammal strikes not included

2.1b Bird Strikes: Reporting Sources



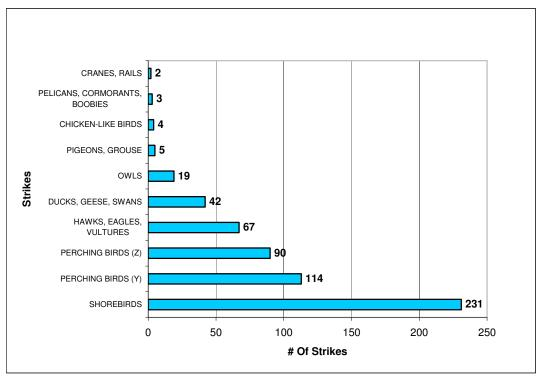
Reporting Source	# Of Strikes	Total Bird Strikes
OTHER	645	52.44%
AIRLINE	232	18.86%
PILOT	200	16.26%
SITE	152	12.36%
MUSEUM	1	0.08%

2.1c Mammal Strikes: Reporting Sources



Reporting Source	# Of Strikes	Total Mammal Strikes	
PILOT	3	54.55%%	
SITE	6	27.27%	
OTHER	2	18.18%	

2.2a Bird Strikes: Top Ten Involved Species



* 626 reports did not identify the bird species.

Species Name	# Of Strikes
SHOREBIRDS	231
PERCHING BIRDS (Y)	114
PERCHING BIRDS (Z)	90
HAWKS, EAGLES, VULTURES	67
DUCKS, GEESE, SWANS	42
owls	19
PIGEONS, GROUSE	5
CHICKEN-LIKE BIRDS	4
PELICANS, CORMORANTS, BOOBIES	3
CRANES, RAILS	2

^{*}Perched Birds (Y) – Includes members of the Flycatcher, Pewee, Kingbird, Lark, Swallows, Purple Martin, Starling, Myna, Crow, Jay, Magpies, Ravens, Butcherbird, Titmice, Chickadees, Nuthatch or Creeper families.

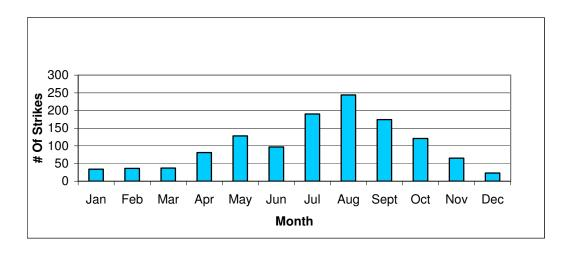
2.2b Kind of Bird Involved: All Species

Group Name	Common Name	# Of Strikes	% Of Total

^{**}Perched Birds (Z) – Includes members of the Bulbul, Dipper, Wren, Thrasher, Mockingbird, Catbird, Thrush, Bluebird, Wheatear, Robin, Kinglet, Accentors, Wagtail, Pipit, Waxwing, Shrike, Vireos, Warbler, Ovenbird, Oriole, Meadowlark, Cowbird, Blackbird, Grackle, Tanager, Cardinal, Bunting, Sparrow, Finch, Longspur, Junco, Grosbeak, Siskin, Redpoll, Towhee, Waxbill, Manikin, or Parrot finch family.

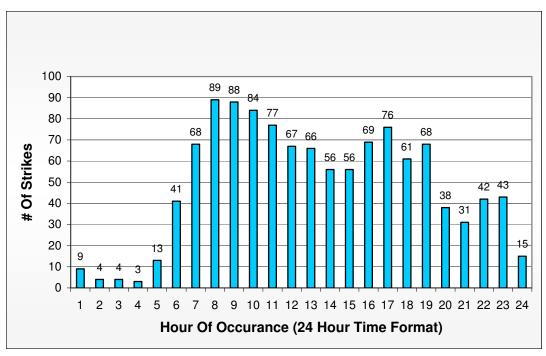
CHICKEN-LIKE BIRDS			
	GRAY PARTRIDGE	1	0.08%
	PARTRIDGES	2	0.17%
	PTARMIGANS	1	0.08%
CRANES, RAILS	•		
	SANDHILL CRANE	2	0.17%
DUCKS, GEESE, SWAN	NS		
	BLUE-WINGED TEAL	1	0.08%
	CANADA GOOSE	6	0.50%
	DUCKS	13	1.08%
	DUCKS, GEESE, SWANS	1	0.08%
	GEESE	10	0.83%
	GREEN-WINGED TEAL	1	0.08%
	MALLARD	8	0.66%
	SNOW GOOSE	2	0.17%
HAWKS, EAGLES, VUL	TURES		
	AMERICAN KESTREL	15	1.24%
	BALD EAGLE	5	0.41%
	COMMON BUZZARD	1	0.08%
	COOPER'S HAWK	1	0.08%
	EAGLES	4	0.33%
	FALCONS	3	0.25%
	GOLDEN EAGLE	1	0.08%
	HAWKS	26	2.16%
	MERLIN	1	0.08%
	PEREGRINE FALCON	2	0.17%
	RED-TAILED HAWK	5	0.41%
	SHARP-SHINNED HAWK	1	0.08%
	SWAINSON'S HAWK	2	0.17%
HERONS, STORKS, IBI	S		
	BLUE HERON	2	0.17%
	HERONS	1	0.08%
KINGFISHERS, MOTMO	OTS, HORNBILL		
	KINGFISHERS, MOTMOTS, HORNBILL	1	0.08%
OWLS			
	BARN OWL	1	0.08%
	BARRED OWL	1	0.08%
	GREAT HORNED OWL	2	0.17%
	SHORT-EARED OWL	1	0.08%
	SNOWY OWL	2	0.17%
	OWLS	12	1%
PELICANS, CORMORA			
	CORMORANTS	2	0.17%
	DOUBLE-CRESTED CORMORANT	1	0.08%
PERCHING BIRDS (Y)			
	BANK SWALLOW	2	0.17%
	BARN SWALLOW	18	1.49%
	CLIFF SWALLOW	1	0.08%
	CROWS	8	0.66%
	CROWS, JAYS, MAGPIES	1	0.08%

	EURASIAN SKYLARK	1	0.08%
	HORNED LARK	8	0.66%
	LARKS	1	0.08%
	MAGPIE	1	0.08%
	PERCHING BIRDS (Y)	1	0.08%
	RAVENS	5	0.41%
	STARLINGS	34	2.82%
	SWALLOWS	33	2.73%
PERCHING BIRDS (Z)			
	BUNTINGS	2	0.17%
	COMMON SNOW BIRD	1	0.08%
	EASTERN MEADOWLARK	3	0.25%
	FIELD SPARROW	1	0.08%
	FINCHES	2	0.17%
	GRASSHOPPER SPARROW	1	0.08%
	MEADOWLARKS	6	0.50%
	PINE SISKIN	1	0.08%
	SAVANNAH SPARROW	3	0.25%
	SNOW BUNTING	21	1.74%
	SPARROWS	49	4.06%
	VARIED THRUSH	1	0.08%
PIGEONS, GROUSE	With EB THROOF	•1	0.0070
	MOURNING DOVE	1	0.08%
	PIGEONS	3	0.25%
	ROCK PIGEON	1	0.08%
SHOREBIRDS	into an indicate in the second	·1	0.0070
	AMERICAN GOLDEN-PLOVER	1	0.08%
	CALIFORNIA GULL	4	0.33%
	COMMON SNIPE	2	0.17%
	DUNLIN	1	0.08%
	FRANKLIN'S GULL	11	0.91%
	GLAUCOUS-WINGED GULL	5	0.41%
	GULLS	140	11.60%
	GULLS, TERNS	140	0.08%
	KILLDEER	16	1.33%
	LEAST SANDPIPER	1	
		3	0.08%
	PLOVERS RING-BILLED GULL	27	0.25%
	SANDPIPERS	10	2.24% 0.83%
	SEMIPALMATED PLOVER	3	
	SEMIPALMATED PLOVER SEMIPALMATED SANDPIPER	3	0.25%
	WESTERN GULL	1	0.25%
		1	0.08%
	WHIMBREL		0.08%
CWIET TREE CWIET	YELLOW-LEGGED GULL	1	0.08%
SWIFT, TREE-SWIFT,		4	0.000/
UNKNOWN	SWIFTS	1	0.08%
OIAVIAOMIA	UNKNOWN BIRD	654	51 GO9/
	טחום אואטאואטן	004	51.62%



Month of Occurrence	# Of Strikes
JANUARY	34
FEBRUARY	36
MARCH	37
APRIL	81
MAY	128
JUNE	97
JULY	189
AUGUST	245
SEPTEMBER	174
OCTOBER	121
NOVEMBER	65
DECEMBER	23
TOTAL	1,230

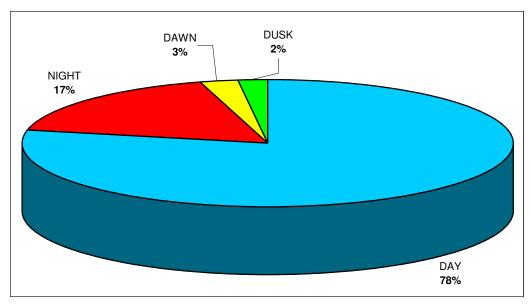
2.2d Time of Day



* 62 reports did not identify time of day

Hour of Occurrence	# Of Strikes
1	9
2	4
3	
4	3
5 6	13
6	41
7	68
8	89
9	88
10	84
11	77
12	67
13	66
14	56
15	56
16	69
17	76
18	61
19	68
20	38
21	31
22	42
23	43
24	15

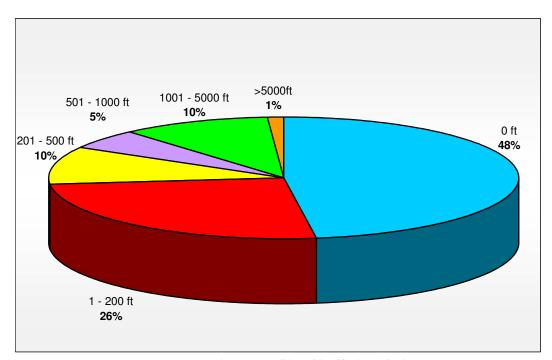
2.2e Light Conditions



*74 reports did not identify the time of day

Light Conditions	# Of Strikes
DAY	904
NIGHT	200
DAWN	30
DUSK	22

2.2f Altitude Distribution

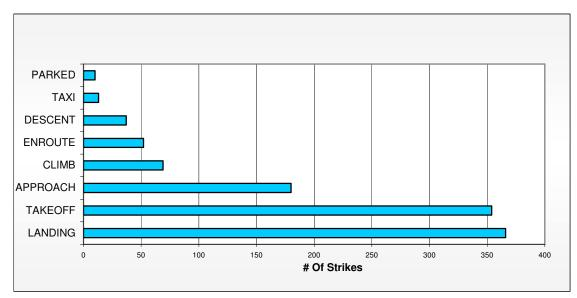


* 877 reports did not identify the Altitude

Height	# Of Strikes
0 ft	168
1 - 200 ft	91
201 - 500 ft	35

501 - 1000 ft	19
1001 - 5000 ft	36
>5000ft	4

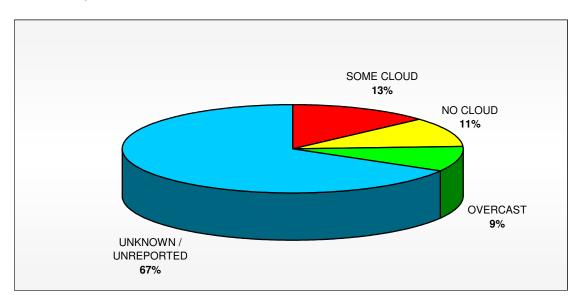
2.2g Phase of Flight



*149 reports did not identify the phase of flight

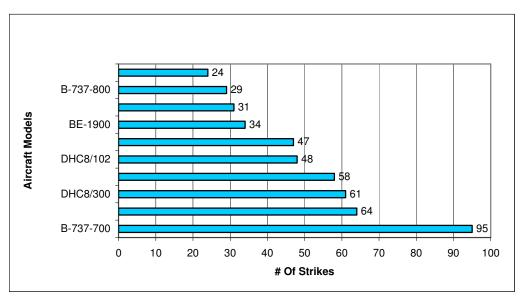
Phase of Flight	# Of Strikes
LANDING	366
TAKEOFF	354
APPROACH	180
CLIMB	69
ENROUTE	52
DESCENT	37
TAXI	13
PARKED	10

2.2h Sky Conditions



Sky Condition	# Of Strikes
SOME CLOUD	163
NO CLOUD	134
OVERCAST	111
UNKNOWN/UNREPORTED	822

2.2i Aircraft Involved: Top Ten



* 39 reports did not identify the Aircraft type involved.

Aircraft	# Of Strikes
B-737-700	95
CRJ100/200	64
DHC8/300	61
DHC8 DASH 8	58
DHC8/102	48
A-320	47
BE-1900	34
EMB-190	31
B-737-800	29
CL -600	24

2.2j Aircraft Involved: All Reported Strikes

Aircraft Make	Aircraft Model	# Of Strikes
AA COLOMBES		
	DHC8 DASH 8	1
AEROSPATLE		
	ATR-42	4
AIRBUS		
	A-310	6
	A-319	19
	A-320	47

	4.004	4.4
	A-321	11
	A-330	4
	A-340	3
	CC-150 POLARIS	4
ATR		
	ATR-42	3
BAE		
	3212	1
	CANADIAR CF-5	1
	HAWK	15
BEECH		
	BE 10	3
	BE-100 KING	4
	BE-19	2
	BE-1900	33
	BE-200 KING	14
	BE-23 SUNDOWNER	1
	BE-300 KING	1
	BE-35	1
	BE-36	1
	BE-90 KING	3
	BE-95	1
	BE-99	1
BELL	DE 00	
<u> </u>	BELL-206	3
	CH-146 GRIFFON	11
BOEING	OTT 140 GITH 1 OIV	
Boeiiia	737-700	1
	767 209	1
	B-707	11
	B-727-200	11
	B-737	23
	B-737 B-737-200	14
	B-737-300	3
	B-737-400	3
	<u> </u>	<u>3</u> 1
	B-737-500	
	B-737-600	3
	B-737-700	94
	B-737-800	29
	B-747-400	1
	B-757	1
	B-757-200	3
	B-767-200	4
	B-767-300	12
	B-767-400	1
	B-777-200	5
	B-777-300	1
	CC-177 GLOBEMASTER	4
	UNKNOWN/UNREPORTED	2

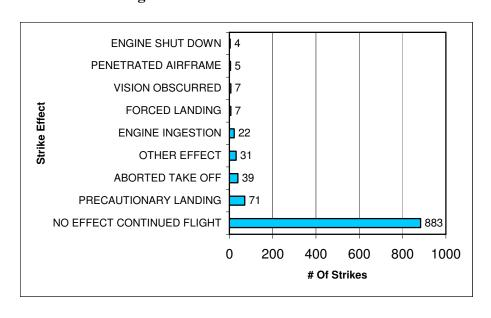
BOEING WICH		
	B-737-700	1
BOMBARDIER	5 . 6 . 7 6 6	<u> </u>
	BD-700	1
	CHALLENGER 300	
	CL-215	
	CL-600	23
	CL-RJ100/200	19
	CL-RJ700	2
	CL-RJ 900	3
	CRJ100/200	49
	CRJ700	1
	CRJ 705	12
	DHC3-OTTER	2
	DHC8/102	13
	DHC8/300	9
	DHC8/400	3
	DHC8 DASH 8	4
	LEARJET-35	
BRIT AERO	LEARIOL 1-33	<u>'</u>
DIIII ALIIO	BA-31 JETSTR	2
	HAWKER 748	1
BRITISH AC	HAWKER 740	<u>'</u>
DITITION AC	BA-31 JETSTR	1
CANADAIR	DA-31 JETSTI	<u>'</u>
OAITADAIT	CANADAIR TUTOR	2
	CL-215	1
	CL-600	1
	CL-601/604	<u>'</u> 1
	CL-RJ100/200	4
	CL-RJ 900	
	CRJ100/200	15
	CRJ700	3
	CT-114 TUTOR	3
	Tutor	
CARAVAN	1 dtoi	
OAIIAVAII	C-208	1
CASA	U-200	<u>'</u>
UAGA	CASA C-212	2
CESSNA	UNUN U-212	
OLOGINA	C-150	3
	C-152	7
	C-172	
	C-180	2
	C-182 SKYLAN	<u>'</u> 1
	C-185 SKYWAG	
	C-206 STATIO	2
	C-208	8
	C-210 CENTUR	1
	C-310	1

	0.040	
	C-340	1
	C-401	1
	C-425	2
	C-550	1
	C-560	7
	CITATION II	1
	CITATIONJET	2
	L-19/O-1 Bird Dog	5
CIRRUS		
	CIRRUS SR20/22	2
CONVAIR		
	CONVAIR 340	1
	CONVAIR 600	1
	CV-580	1
DASSAULT		
	DA-50 FALCON	2
DEHAVILAND		
	CC-115 BUFFALO	3
	DHC2 BEAVER	3
	DHC3-OTTER	5 2
	DHC5	2
	DHC6	2
	DHC8/102	35
	DHC8-106	1
	DHC8/300	52
	DHC8/301	2
	DHC8/400	12
	DHC8 DASH 8	53
	GRUMMAN S-2 TRACKER	1
	UNKNOWN/UNREPORTED	3
DIAMOND		
	DA-20 FALCON	4
DORNIER		
	DORNIER 328	1
EMBRAER		
	EMB-110	1
	EMB-135	
	EMB-145	3 2
	EMB-170	11
	EMB-190	32
	EMB UNKN	1
EXPERMENTAL	Line Ottat	
EXI EIIMEIIIAE	EXPERIMENTAL	1
FAIRCHILD	PAR ELIMENTAL	<u></u>
	FAIRCH SA227	4
	MISC - OTHER	1
	SA227 AC METRO III	16
	SA227 AC METRO III	1
	SAZZI DO METRO ZO	ı

GRIFFON		
	BELL	3
GROB		
	GROB	3
GRUMMAN		
	GRUMMAN	2
GULFSTREAM		
	IAI ASTRA JT	1
HAWKER-SDLY	1	
	HAWKER 748	4
	HS748/AVRO 7	2
ISRAEL AIRCR		
	IAI WESTWIND	1
JETSTREAM	IM WEST WIND	
OLIGITILAW	UNKNOWN/UNREPORTED	1
KING AIR	ONKNOWN/ONKEPOKTED	<u>I</u>
NING AID	DE 200 KING	
LEARJET	BE-200 KING	1
LEARJEI	LEAD IET 04	
	LEARJET-31	1
	LEARJET-35	1
	LEARJET-45	2
LOCKHEED		
	CC 130 HERCULES	20
	CP-140 AURORA	9
	F-16	1
	L-1011	1
	LOCKHEED P3	1
MAULE		
	MAULE M-7	1
MCDONNEL DO	DUGLAS	
	C-17	1
	CF-18 HORNET	10
	F-15	1
MILITARY	j •	
	MILITARY	1
MITSUBISHI	IMILITARE	
MITOODIOIII	MU2	1
MOONEY	INIOZ	1
MOONET	MOONEY 20E	4
MODAVAN	MOONEY-20E	1
MORAVAN	7.040	
	Z-242	1
MURPHY	1	
	MOOSE	1
PILATUS		
	PILATUS PC12	8
	UNKNOWN	1
PIPER		
	PA-23-250	1
	PA-28	3
	PA-30 TWIN COMANCHE	<u>3</u>
	1	

	PA-31 NAVAJO	15
	PA-31T CHEYENNE	3
	PA-31T CHEYENNE II	<u>3</u>
	PA-34 SENECA	1
	PA-44 SEMINOLE	3
	PA-46 MALIBU	2
	UNKNOWN/UNREPORTED	1
RAYTHEON		
	BE-1900	1
	BE-200 KING	1
	CT-156 HARVARD II	27
SAAB		
	A-340	21
	SA227 AC METRO III	1
SHORTS		
	360	1
SIKORSKY		
	S-76	5
SWEARINGEN		
	SA226 TC	6
	SA227 AC METRO III	6
TRANSALL		
	C-160	1
VANS (KIT PLAN	NE)	
	UNKNOWN	1
WESTLAND		
	CH-124 SEAKING	2
	CH-149 CORMORANT	3
ZENITH (KIT PL	ANE)	
	ZODIAC CH601	1
UNKNOWN/UNR	REPORTED	
	UNKNOWN/UNREPORTED	104

2.3a Effects on Flight/Aircraft



* 1061 reports did not identify the effect on flight/aircraft

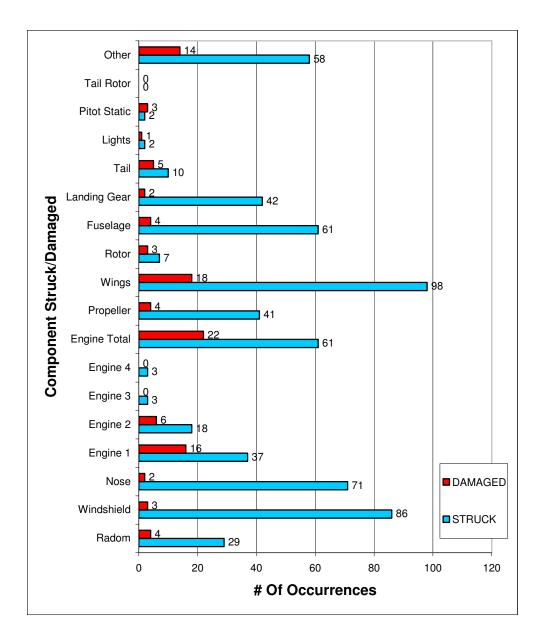
Effect on Flight/Aircraft	# Of Strikes
UNKNOWN/UNREPORTED	1061
NO EFFECT CONTINUED FLIGHT	883
PRECAUTIONARY LANDING	71
ABORTED TAKE OFF	39
OTHER EFFECT	31
ENGINE INGESTION	22
FORCED LANDING	7
VISION OBSCURRED	7
PENETRATED AIRFRAME	5
ENGINE SHUT DOWN	4

2.3b Effects on Airport Operations

Operational Impact	# Of Strikes
NO OPERATIONAL IMPACT REPORTED	1202
OPERATIONAL IMPACT REPORTED	82

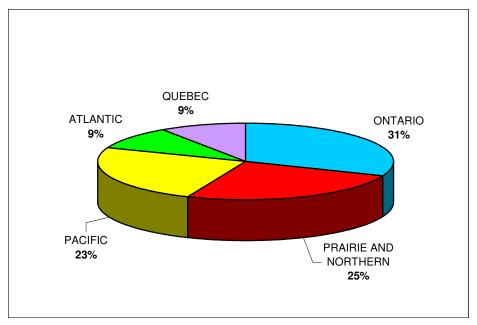
Note: Contains any Canadian bird strikes, bird near misses, mammal strikes and mammal near misses

2.3c Parts Struck/Damaged



3.0 Wildlife Incidents at Canadian Airports

3.1a Number of Reported Strikes by Region



* 42 (3%) reports did not identify their region

3.1b Month of Occurrence by Region

Month of Occurrence	Atlantic	Ontario	Pacitic	Prairie and Northern	Québec	Unknown	Total Strikes Reported
JANUARY	3	3	17	5	1	5	34
FEBRUARY	0	5	18	4	5	4	36
MARCH	1	14	11	7	1	3	37
APRIL	5	27	14	20	12	3	81
MAY	4	41	16	45	12	10	128
JUNE	9	22	22	35	5	4	97
JULY	6	65	42	57	15	4	190
AUGUST	25	75	55	63	23	4	245
SSEPTEMBER	34	54	27	38	18	3	174
OCTOBER	17	49	23	16	15	1	121
NOVEMBER	7	14	29	8	6	1	65
DECEMBER	4	2	14	3	0	0	23

3.1c Number of Reported Strikes: All Canadian Airports

Province	Airport Name	Airport Code	# Of Strikes
ALBERTA			
	BARRHEAD	CEP3	1
	CALGARY INTL	CYYC	45
	CALGARY/SPRINGBANK	CYBW	2
	COLD LAKE	CYOD	23
	EDMONTON CITY CENTRE (BLATCHFORD		
	FIELD)	CYXD	12
	EDMONTON INTL	CYEG	47
	EDMONTON/NAMAO (HELI)	CYED	3
	EDMONTON/VILLENEUVE	CZVL	2

	EDSON	CYET	2
	FORT MCMURRAY	CYMM	<u>-</u> 17
	GRANDE PRAIRIE	CYQU	8
	HIGH LEVEL	CYOJ	1
	LETHBRIDGE	CYQL	5
	MEDICINE HAT	CYXH	2
	MOOSE JAW/AIR VICE MARSHAL C.M. MCEWE		
	AIRPORT	CYMJ	1
	RED DEER REGIONAL	CYQF	2
	ROCKY MOUNTAIN HOUSE	CYRM	1
	PEACE RIVER	CYPE	1
	WETASKIWIN	CEX3	1
BRITISH COL			
	ABBOTSFORD	CYXX	33
	BELLA BELLA (CAMPBELL ISLAND)	CAF2	1
	BOUNDARY BAY	CZBB	 8
	COMOX	CYQQ	12
	COURTENAY AIRPARK	CAH3	12
	CRANBROOK	CYXC	2
	DAWSON CREEK	CYDQ	2
	FORT ST. JOHN	CYXJ	2
	KAMLOOPS	CYKA	5
	KELOWNA	CYLW	
	LANGLEY	CYNJ	14
	NANAIMO	CYCD	5
	PENTICTON	CYYF	9
	PITT MEADOWS	CYPK	3
	PORT HARDY	CYZT	4
	PRINCE GEORGE	CYXS	11
	QUALICUM BEACH	CAT4	2
	QUESNEL	CYQZ	2
	SANDSPIT	CYZP	3
	SMITHERS	CYYD	1
	TERRACE	CYXT	1
	VANCOUVER/BURNABY (TERMINAL) (HELI)	CBA2	1
	VANCOUVER (CHILDREN'S HOSP) (HELI)	CAK7	1
	VANCOUVER/HARBOUR (PUBLIC) (HELI)	CBC7	1
	VANCOUVER HARBOUR	CYHC	3
	VANCOUVER INTL	CYVR	113
	VERNON	CYVK	1
	VICTORIA AIRPORT	CAP5	1
	VICTORIA HARBOUR	CYWH	6
	VICTORIA INTL	CYYJ	37
	WILLIAMS LAKE	CYWL	1
MANITOBA			
	CHURCHILL	CYYQ	2
	FORT MCMURRAY	CYMM	
	ISLAND LAKE	CYIV	2
	LITTLE GRAND RAPIDS	CZGR	1
	PORTAGE LA PRAIRIE/SOUTHPORT	CYPG	3

	THE PAS	CYQD	2
	THOMPSON	CYTH	3
	WINNIPEG/ST. ANDREWS	CYAV	
	WINNIPEG INTL	CYWG	34
NEW BRUNSW		OTVVG	
TIEW BROKEN	BATHURST	CZBF	1
	FREDERICTON	CYFC	<u>'</u>
	GAGETOWN (HELI)	CYCX	
	MIRAMICHI	CYCH	1
	MONCTON/GREATER MONCTON INTL	CYQM	21
	SAINT JOHN	CYSJ	6
NEWFOUNDLA		0100	
NEW CONDE	WABUSH	CYWK	4
	DEER LAKE	CYDF	 8
	GANDER INTL	CYQX	7
	GOOSE BAY	CYYR	3
	ST. ANTHONY	CYAY	2
	ST. JOHN'S INTL	CYYT	
	STEPHENVILLE	CYJT	
NORTHWEST		0101	
NOMI IN LOT	FORT SIMPSON	CYFS	1
	HAY RIVER	CYHY	<u>.</u> 1
	INUVIK (MIKE ZUBKO)	CYEV	2
	YELLOWKNIFE	CYZF	2
NOVA SCOTIA		0121	
	CHESTER	K3B9	1
	FREDERICTON	CYFC	<u>.</u> 1
	GREENWOOD	CYZX	
	HALIFAX INTL	CYHZ	19
	HALIFAX/SHEARWATER	CYAW	1
	SYDNEY	CYQY	4
NUNAVUT	- -	1	
	IQALUIT	CYFB	1
	RANKIN INLET	CYRT	1
	TULITA	CZFN	1
ONTARIO	·		
	ARNPRIOR/SOUTH RENFREW MUNI	CNP3	1
	BORDEN (HELI)	CYBN	2
	DRYDEN REGIONAL	CYHD	6
	HAMILTON	CYHM	21
	KAPUSKASING	CYYU	3
	KINGSTON	CYGK	4
	KITCHENER/WATERLOO REGIONAL	CYKF	10
	LONDON	CYXU	17
	MOOSE FACTORY (HELI)	CPN3	1
	MOOSONEE	CYMO	1
	MUSKOKA	CYQA	1
	NORTH BAY	СҮҮВ	4
	OSHAWA	CYOO	3
	OTTAWA/CARP	CYRP	1

	OTTAWA/MACDONALD-CARTIER INTL	CYOW	34
	PEMBROKE	CYTA	1
	PETAWAWA	CYWA	
	PETERBOROUGH	CYPQ	2
	PICKLE LAKE	CYPL	2
	RED LAKE	CYRL	2
	ROCKCLIFFE	CYRO	3
	SACHIGO LAKE	CZPB	<u></u> 1
	SARNIA (CHRIS HADFIELD)	CYZR	<u>.</u> 1
	SAULT STE. MARIE	CYAM	6
	SIOUX LOOKOUT	CYXL	8
	SUDBURY	CYSB	20
	THUNDER BAY	CKE6	1
	THUNDER BAY	CYQT	29
	TIMMINS	CYTS	12
	TIMMINS/PORCUPINE LAKE	CPW5	1
	TORONTO/BUTTONVILLE MUNI	CYKZ	3
	TORONTO/BUTTONVILLE MONI TORONTO/CITY CENTRE	CYTZ	<u></u>
	TORONTO/DOWNSVIEW	CYZD	
	TORONTO/DOWNSVIEW TORONTO/LESTER B. PEARSON INTL	CYYZ	4 117
	TORONTO/LESTER B. FEARSON INTE	CNU8	117
	TRENTON 1590	CYTR	<u></u>
	TRENTON	CYTN	<u>0</u> 10
	WESTLOCK	CES4	10
	WINDSOR	CYQG	<u>1</u> 12
PRINCE EDW	ARD ISLAND	CTQG	12
	CHARLOTTETOWN 1644	CYYG	4
QUEBEC	OTHER TETOWN 1044	oria	
	BAIE-COMEAU	CYBC	4
	BROMONT	CZBM	3
	CHICOUTIMI/ST-HONORT	CYRC	<u></u> 1
	GASPT	CYGP	<u>.</u> 1
	ISLES-DE-LA-MADELEINE	CYGR	<u>.</u> 1
	KANGIRSUK	CYAS	<u>.</u> 1
	LA GRANDE RIVIFRE	CYGL	<u>.</u> 1
	MONTRÉAL/ST-HUBERT	CYHU	14
	MONTRÉAL INTL (MIRABEL)	CYMX	7
	MONT-JOLI	CYYY	4
	MONTRÉAL/ST-LAZARE	CST3	1
	MONTRÉAL/PIERRE-ELLIOTT-TRUDEAU INTL	CYUL	28
	IOTTAWA/GATINEALI	CAVID	1
	OTTAWA/GATINEAU	CYND	1 18
	QUÉBEC/JEAN LESAGE INTL	CYQB	1 18 1
	QUÉBEC/JEAN LESAGE INTL RED SUCKER LAKE	CYQB CYRS	1 18 1 1
	QUÉBEC/JEAN LESAGE INTL RED SUCKER LAKE REPULSE BAY	CYQB CYRS CYUT	1 18 1 1
	QUÉBEC/JEAN LESAGE INTL RED SUCKER LAKE REPULSE BAY RIMOUSKI	CYQB CYRS CYUT CYXK	1 1 1
	QUÉBEC/JEAN LESAGE INTL RED SUCKER LAKE REPULSE BAY RIMOUSKI ROUYN-NORANDA	CYQB CYRS CYUT CYXK CYUY	1 1 1
	QUÉBEC/JEAN LESAGE INTL RED SUCKER LAKE REPULSE BAY RIMOUSKI ROUYN-NORANDA SAINT HUBERT	CYQB CYRS CYUT CYXK CYUY CYHU	1 1 1 3 1
	QUÉBEC/JEAN LESAGE INTL RED SUCKER LAKE REPULSE BAY RIMOUSKI ROUYN-NORANDA	CYQB CYRS CYUT CYXK CYUY	1

	ST-JEAN	CYJN	2
	TROIS-RIVIFRES	CYRQ	1
	VALCARTIER (W/C J.H.L. (JOE) LECOMTE) (HE	ELI) CYOY	2
	VAL-D'OR	CYVO	5
	WASKAGANISH	CYKQ	1
SASKATCH	EWAN	· · · · · · · · · · · · · · · · · · ·	
	COLD LAKE	CYOD	1
	ESTON	CJR4	2
	LA RONGE (BARBER FIELD)	CYVC	2
	MOOSE JAW/AIR VICE MARSHAL C.M. MCEW AIRPORT	EN CYMJ	37
	PELICAN NARROWS	CJW4	1
	PRINCE ALBERT (GLASS FIELD)	CYPA	6
	POINTS NORTH LANDING	CYNL	1
	REGINA INTL	CYQR	6
	STONY RAPIDS	CYSF	1
	SASKATOON/JOHN G. DIEFENBAKER INTL	CYXE	11
	WINNIPEG INTL	CYWG	1
YUKON			
	DAWSON	CYDA	1
	WHITEHORSE INTL	CYXY	5
UNITED STA	ATES		
	ATLANTIC CITY INTL	KACY	1
	CHICAGO O'HARE INTL	KORD	2
	DULUTH INTL	KDLH	2
	FORT LAUDERDALE INTL	KFLL	1
	GEORGE BUSH INTERCONTINENTAL	KIAH	1
	LAGUARDIA NY	KLGA	1
	LOGAN INTL	KBOS	1
	MIAMI INTL	KMIA	1
	NEWPORT NEWS/WILLIAMSBURG INTL	KPHF	1
	PHILADELPHIA INTL	KPHL	1
	PORT COLUMBUS INTL	KCMH	1
	PORTLAND INTL (OR)	KPDX	1
	SEATTLE TACOMA INTL	KSEA	1
FOREIGN			
	ANTIGUA / SAINT JOHNS & BARBUDA - VC BIF	RD ANU	1
	EZEIZA INTL AIRPORT (BUENOS AIRES)	EZE	1
	FRANK PAIS AIRPORT (CUBA)	HOG/MUHG	2
	KANDAHAR INTERNATIONAL AIRPORT	KDH/OAKN	2
	LONDON/HEATHROW	EGLL	2
	PUNTA CANA INTL	MDPC	2
	VARADERO, CUBA (JUAN GUALBERTO GOME		2

3.1d Bird Strikes: Top Twenty Airports

Airport	Airport Code	# Of Strikes		On Airport Strike Rate
TORONTO/LESTER B. PEARSON INTL	CYYZ	110	429,262	2.56

VANCOUVER INTL	CYVR	107	337,802	3.17
EDMONTON INTL	CYEG	40	133,245	3.00
CALGARY INTL	CYYC	37	246,370	1.50
VICTORIA INTL	CYYJ	34	174,167	1.95
OTTAWA/MACDONALD-CARTIER INTL	CYOW	34	170,042	2.00
WINNIPEG INTL	CYWG	30	142,810	2.10
THUNDER BAY	CYQT	27	96,369	2.80
ABBOTSFORD	CYXX	26	156,883	1.66
MONTRÉAL/PIERRE-ELLIOTT- TRUDEAU INTL	CYUL	23	225,219	1.02
TORONTO/CITY CENTRE	CYTZ	21	93,253	2.25
MOOSE JAW/AIR VICE MARSHAL C.M. MCEWEN AIRPORT	CYMJ	21	NA	NA
SUDBURY	CYSB	20	14,019	14.27
HAMILTON	CYHM	20	60,786	3.29
HALIFAX INTL	CYHZ	19	89,033	2.13
MONCTON/GREATER MONCTON INTL	CYQM	19	131,858	1.44
FORT MCMURRAY	CYMM	18	14,605	12.32
LONDON	CYXU	16	164,667	0.97
QUÉBEC/JEAN LESAGE INTL	CYQB	16	125,512	1.27
KELOWNA	CYLW	14	81,285	1.72

Note: Contains any bird strikes for the top twenty airports where the phase of flight at the time of occurrence was: PARKED or TAXI, regardless of height, or, was APPROACH, DESCENT, LANDING or TAKEOFF and possessed a height < 200 feet AGL or possessed a unreported height, or, was CLIMB and possessed a height < 500 feet AGL or a unreported height, or, contained an UNKNOWN/UNREPORTED phase of flight with the height < 500 feet AGL.

3.1e Bird Strikes: Species Distribution for Top Twenty Airports

Airport	Bird Species	# Of Strikes
TORONTO/LESTE	R B. PEARSON INTL	<u>.</u>
	AMERICAN KESTREL	1
	BARN SWALLOW	1
	COOPER'S HAWK	1
	DUCKS	1
	FIELD SPARROW	1
	GEESE	2
	GULLS	1
	HORNED LARK	6
	KILLDEER	4
	MEADOWLARKS	2
	MOURNING DOVE	1
	PEREGRINE FALCON	1
	PLOVERS	2
	RING-BILLED GULL	5
	SNOW BUNTING	2
·	SPARROWS	8
	STARLINGS	10
	SWALLOWS	5

^{**} Strike rate is calculated as the number of strikes per 10,000 movements, based on 2008 data.

	SWIFTS	1
	UNKNOWN BIRD	55
Subtotal		110
VANCOUVER INTL		
	BALD EAGLE	2
	BLUE HERON	
	DUCKS	3
	EAGLES	1
	GULLS	4
	HAWKS	6
	OWLS	3
	SHORT-EARED OWL	
	SNOW GOOSE	 1
	SPARROWS	 1
	STARLINGS	2
	SWALLOWS	3
	UNKNOWN BIRD	79
Subtotal		107
EDMONTON INTL		
	AMERICAN KESTREL	1
	CALIFORNIA GULL	3
	DUCKS	
	FRANKLIN'S GULL	4
	GRAY PARTRIDGE	1
	GREAT HORNED OWL	1
	GULLS	1
	HORNED LARK	1
	MAGPIE	1
	OWLS	1
	RING-BILLED GULL	2
	SAVANNAH SPARROW	1
	SEMIPALMATED SANDPIPER	3
	SNOWY OWL	1
	SWAINSON'S HAWK	1
	UNKNOWN BIRD	17
Subtotal		40
CALGARY INTL	,	
	CROWS	1
	DUCKS	1
	FRANKLIN'S GULL	1
	GULLS	6
	MALLARD	<u>-</u> 1
	PARTRIDGES	 1
	RED-TAILED HAWK	
	SANDPIPERS	<u>.</u> 1
	UNKNOWN BIRD	24
Subtotal		37

VICTORIA INTL		
	BARN SWALLOW	3
	CLIFF SWALLOW	1
	EURASIAN SKYLARK	1
	GLAUCOUS-WINGED GULL	4
	GULLS	3
	KILLDEER	3
	OWLS	
	RED-TAILED HAWK	2
	SPARROWS	4
	SWALLOWS	4
	UNKNOWN BIRD	 8
Subtotal	SININOWIN BIND	34
Oubtotal		<u> </u>
ΟΤΤΔΨΔ/ΜΔΩΡΩΝ	ALD-CARTIER INTL	
O . I ATI A/WAODON	BUNTINGS	1
	GULLS	<u></u>
	HAWKS	
	OWLS	<u></u>
	PIGEONS	<u></u>
		<u> </u>
	SNOW BUNTING	1
	SPARROWS	2
	STARLINGS	3
	SWALLOWS	5
	UNKNOWN BIRD	14
	YELLOW-LEGGED GULL	1
Subtotal		34
WINNIPEG INTL		
	BARN SWALLOW	1
	FRANKLIN'S GULL	1
	GULLS	5
	HAWKS	6
	KILLDEER	1
	MALLARD	1
	MEADOWLARKS	2
	RED-TAILED HAWK	1
	RING-BILLED GULL	1
	UNKNOWN BIRD	11
Subtotal		30
THUNDER BAY		
	BARRED OWL	1
	CROWS	1
	GULLS	7
	KILLDEER	 3
	MERLIN	
	OWLS	<u>.</u> 1
	RING-BILLED GULL	4

	STARLINGS	1
	UNKNOWN BIRD	8
Subtotal	0.1111.0	27
ABBOTSFORD	1	
	BARN OWL	1
	BARN SWALLOW	7
	GULLS	5
	MALLARD	1
	OWLS	2
	SWALLOWS	3
	UNKNOWN BIRD	7
Subtotal		26
MANITOÉ AL (DIEDO	SE ELLIGIT TRUBEAU INTI	
MON I REAL/PIERR	E-ELLIOTT-TRUDEAU INTL	
	AMERICAN KESTREL	1
	STARLINGS SWALLOWS	1
	SWALLOWS	2
Outstatel	UNKNOWN BIRD	19 23
Subtotal		23
		1
MOOSE JAW/AIR V	/ICE MARSHAL C.M. MCEWEN AIRPORT	
	HAWKS	1
	STARLINGS	2
	UNKNOWN BIRD	18
Subtotal		21
TORONTO/CITY CE	ENTRE	
TORONTO/CITT CE	CANADA GOOSE	1
	CORMORANTS	<u>'</u>
	DUCKS	1
	FALCONS	1
	GULLS	2
	SPARROWS	2
	SWALLOWS	2
	UNKNOWN BIRD	11
Subtotal	CIVILITY BILLS	21
HAMILTON	·	<u> </u>
	GULLS	3
	SWALLOWS	1
	UNKNOWN BIRD	16
Subtotal		20
SUDBURY	COLDEN FACE 5	
	GOLDEN EAGLE	1 - 1
	GULLS	5
	RING-BILLED GULL	1
	SNOW BUNTING	1

	SPARROWS	2
	STARLINGS	3
	UNKNOWN BIRD	7
Subtotal	ONKNOWN BIND	20
Subtotal		20
HALIFAX INTL		
HALII AX INTL	GULLS	2
	HAWKS	1
	SPARROWS	1
	UNKNOWN BIRD	15
Subtotal	OINNOWN BIRD	19
Subtotal		13
MONCTON/GREATI	ER MONCTON INTL	
	CROWS	1
	GULLS	7
	GULLS, TERNS	1
	SANDPIPERS	1
	SNOW BUNTING	1
	UNKNOWN BIRD	8
Subtotal	CIVICIO WIN BILLD	19
Oubtotai		13
FORT MCMURRAY		
	FRANKLIN'S GULL	1
	GULLS	5
	OWLS	1
	SANDPIPERS	3
	STARLINGS	1
	UNKNOWN BIRD	7
Subtotal	STARTOWN BILLS	18
QUÉBEC/JEAN LES	SAGE INTL	
	GEESE	1
	GULLS	2
	UNKNOWN BIRD	13
Subtotal		16
		-
LONDON		- 1
	BARN SWALLOW	1
	FINCHES	2
	GEESE	1
	GULLS	1
	MEADOWLARKS	1
	RED-TAILED HAWK	1
	SPARROWS	3
	STARLINGS	1
	UNKNOWN BIRD	5
Subtotal	0	16
		10
KELOWNA		
	HAWKS	1
.	<u> </u>	<u> </u>

	SPARROWS	2
	STARLINGS	2
	UNKNOWN BIRD	9
Subtotal		14
Total of Top Twenty		652
Total of All Strikes		1230

Note: Contains any bird strikes for the top twenty airports where the phase of flight at the time of occurrence was: PARKED or TAXI, regardless of height, or, was APPROACH, DESCENT, LANDING or TAKEOFF and possessed a height < 200 feet AGL or possessed a unreported height, or, was CLIMB and possessed a height < 500 feet AGL or a unreported height, or, contained an UNKNOWN/UNREPORTED phase of flight with the height < 500 feet AGL.

3.1f Month of Occurrences: Strikes for Top Ten Airports

Airport Name	Jan	Feb	Mar	Apr	May	Jun	Jul	Aug	Sep	Oct	Nov	Dec
TORONTO/LESTER B. PEARSON												
INTL	1	3	8	12	6	6	15	30	14	10	5	0
VANCOUVER INTL	10	9	5	3	8	9	20	14	6	5	10	8
EDMONTON INTL	0	0	0	4	4	6	12	8	2	1	3	0
CALGARY INTL	2	1	0	3	8	6	8	6	1	1	0	1
VICTORIA INTL	2	1	2	2	0	3	5	7	6	2	2	2
OTTAWA/MACDONALD-CARTIER												
INTL	1	0	0	0	5	3	14	3	4	1	2	1
WINNIPEG INTL	0	0	0	0	4	6	11	6	3	0	0	0
THUNDER BAY	0	0	0	1	4	0	2	9	3	7	1	0
ABBOTSFORD	0	0	1	0	1	1	4	9	3	1	5	1
MONTRÉAL/PIERRE-ELLIOTT-												
TRUDEAU INTL	1	1	0	3	2	2	3	4	4	3	0	0
Total Strikes Reported	17	15	16	28	42	42	95	96	46	31	28	13

Note: Contains any bird strikes for the top ten airports where the phase of flight at the time of occurrence was: PARKED or TAXI, regardless of height, or, was APPROACH, DESCENT, LANDING or TAKEOFF and possessed a height < 200 feet AGL or possessed a unreported height, or, was CLIMB and possessed a height < 500 feet AGL or a unreported height, or, contained an UNKNOWN/UNREPORTED phase of flight with the height < 500 feet AGL.

3.1g Phase of Flight: Strikes for Top Ten Airports

Airport Name	Approach	Climb	Descent	Enroute	Landing	Parked	Take-off	Tavi	Unknown / Unreported
TORONTO/ LESTER									
B. PEARSON INTL	15	7	3	2	40	3	43	1	3
VANCOUVER INTL	16	8	1	2	54	1	25	1	4
EDMONTON INTL	10	1	2	0	16	0	15	0	1
CALGARY INTL	15	3	0	0	18	0	9	0	0
VICTORIA INTL	2	0	1	1	10	0	7	1	13
MOOSE JAW/ AIR VICE MARSHAL C.M. MCEWEN									
AIRPORT	6	1	1	11	0	1	0	0	14
WINNIPEG INTL	4	2	0	0	8	0	11	1	6
OTTAWA/MACDONA LD-CARTIER INTL	2	1	0	0	12	0	18	0	1
ABBOTSFORD	1	3	1	3	11	0	8	1	4
THUNDER BAY	1	0	1	0	12	0	12	0	2
Total	72	26	10	19	181	5	148	5	49

3.1h Strikes Involving Mammals: By Airport

AIRPORT NAME	Bats	Fox	White-tailed Deer	Squirrels	Skunks	Raccoons	Rabbits
CHURCHILL		1					
EDMONTON/COOKING LAKE			1				
LETHBRIDGE				1			
QUÉBEC/JEAN LESAGE INTL					2	2	
RED LAKE		1					
TORONTO/LESTER B. PEARSON INTL						1	
VICTORIA INTL	1						
WINNIPEG INTL							1
TOTAL	1	2	1	1	2	3	1

4.0 Military Wildlife Incident Information

4.1a Number of Reported Military Strikes: By Site

Airport	Airport Code	# Of Strikes
ABBOTSFORD	CYXX	2
BARRHEAD	CEP3	1
BORDEN (HELI)	CYBN	2
BROMONT	CZBM	3
CHESTER	K3B9	1
COLD LAKE	CYOD	24
COMOX	CYQQ	9
DULUTH INTL	KDLH	2
EDMONTON CITY CENTRE (BLATCHFORD FIELD)	CYXD	1
EDMONTON/NAMAO (HELI)	CYED	3
GAGETOWN (HELI)	CYCX	1
GOOSE BAY	CYYR	1
GREENWOOD	CYZX	9
HALIFAX/SHEARWATER	CYAW	1
KANDAHAR INTERNATIONAL AIRPORT	KDH/OAKN	2
LETHBRIDGE	CYQL	1
LONDON	CYXU	1
MONTRÉAL INTL (MIRABEL)	CYMX	1
MONTRÉAL/ST-HUBERT	CYHU	1
MOOSE JAW/AIR VICE MARSHAL C.M. MCEWEN AIRPORT	CYMJ	38
NEWPORT NEWS/WILLIAMSBURG INTL	KPHF	1
NORTH BAY	CYYB	1
OTTAWA/MACDONALD-CARTIER INTL	CYOW	1
PEMBROKE	CYTA	1
PENTICTON	CYYF	1
PETAWAWA	CYWA	1
PORTAGE LA PRAIRIE/SOUTHPORT	CYPG	3

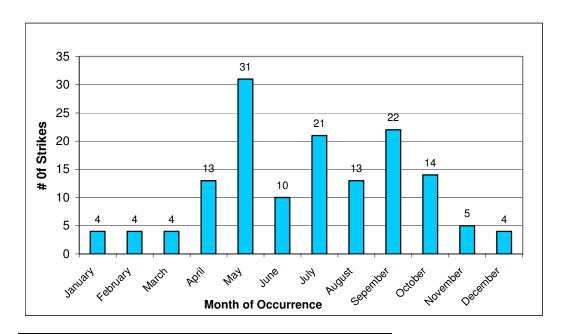
CAT4	1
CYQR	1
CYJT	1
CYJN	2
CYYT	1
CYQY	1
CYTN	10
CYTR	8
CYOY	2
CES4	1
CYWG	4
	CYQR CYJT CYJN CYYT CYQY CYTN CYTR CYOY CES4

^{*}These figures include all strikes reported by DND, both on airport and en route.

4.2a Kind of Bird Involved

Common Name	# Of Strikes	% Of Total Strikes
UNKNOWN BIRD	94	64.83%
GULLS	11	7.59%
SPARROWS	6	4.14%
STARLINGS	6	4.14%
HAWKS	4	2.76%
SWALLOWS	3	2.06%
AMERICAN KESTREL	2	1.38%
FRANKLIN'S GULL	2	1.38%
MALLARD	2	1.38%
SAVANNAH SPARROW	2	1.38%
BUNTINGS	1	0.69%
CROWS	1	0.69%
LARKS	1	0.69%
RING-BILLED GULL	1	0.69%
SNOW BUNTING	1	0.69%
SANDPIPERS	1	0.69%
PINE SISKIN	1	0.69%
LEAST SANDPIPER	1	0.69%
DOUBLE-CRESTED CORMORANT	1	0.69%
GEESE	1	0.69%
DUCKS	1	0.69%
DUNLIN	1	0.69%
EASTERN MEADOWLARK	1	0.69%
TOTAL	145	100.00%

4.2.b Month of Occurrence



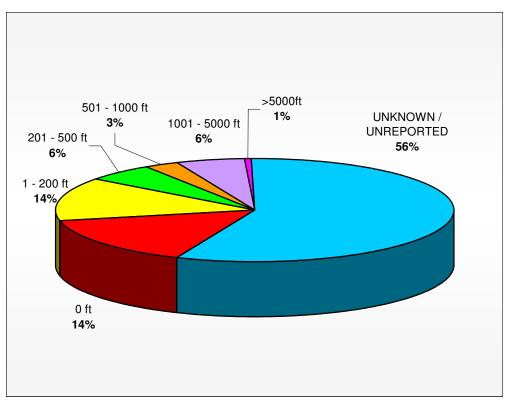
Month of Occurrence	# Of Strikes
JANUARY	4
FEBRUARY	4
MARCH	4
APRIL	13
MAY	31
JUNE	10
JULY	21
AUGUST	13
SEPTEMBER	22
OCTOBER	14
NOVEMBER	5
DECEMBER	4

4.2c Aircraft Involved

Aircraft Make	Aircraft Model	# Of Strikes
AIRBUS	•	•
	A-310	4
	CC-150 POLARIS	4
BAE		
	HAWK	15
BEECH		
	BE-200 KING	1
BELL		
	CH-146 GRIFFON	11
BOEING		
	B-707	1
	CC-177 GLOBEMASTER	4
BOMBARDIER		
	CHALLENGER 300	1

CANADAIR		
	CT-114 TUTOR	7
	CANADIAR CF-5	1
CASA	·	
	CASA C-212	1
CESSNA		
	L-19/O-1 Bird Dog	5
DEHAVILAND		
	CC-115 BUFFALO	3
	DHC5	2
GRIFFON		
	BELL	3
GROB	· ·	
	GROB	3
ISRAEL AIRCRAF		
	IAI WESTWIND	1
LOCKHEED		
	CC 130 HERCULES	17
	CP-140 AURORA	9
	F-16	1
	LOCKHEED P3	1
MCDONNEL DOU	GLAS	
	CF-18 HORNET	10
	F-15	1
MILITARY	<u> </u>	
	MILITARY	1
RAYTHEON	<u> </u>	
	CT-156 HARVARD II	27
TRANSALL	<u> </u>	
	C-160	1
WESTLAND	· ·	
	CH-124 SEAKING	2
	CH-149 CORMORANT	3
UNKNOWN / UNR		
_	UNKNOWN / UNREPORTED	5

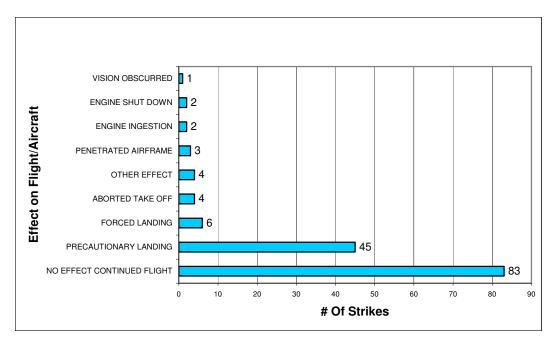
4.2d Altitude of Strikes



*82 reports did not identify the altitude at which the strike occurred

Height	# Of Strikes
O ft	22
1 - 200 ft	20
201 - 500 ft	8
501 - 1000 ft	4
1001 - 5000 ft	8
>5000 ft	1
UNKNOWN / UNREPORTED	82

4.3a Bird Strikes: Effects on Flight/Aircraft



Strike Effect	# Of Strikes
NO EFFECT CONTINUED FLIGHT	78
PRECAUTIONARY LANDING	45
FORCED LANDING	6
ABORTED TAKE OFF	4
OTHER EFFECT	4
PENETRATED AIRFRAME	3
ENGINE INGESTION	2
ENGINE SHUT DOWN	2
VISION OBSCURRED	1

4.3b Parts Struck/Damaged

